NORTH FLORIDA TRANSPORTATION PLANNING ORGANIZATION



UNIFIED PLANNING WORK PROGRAM

FISCAL YEARS 2022/23 THROUGH 2023/24

Adopted: 5-12-2022 Modified: 1-18-2023 Modified: 2-23-2023 Modified: 3-28-2023 Amended: 5-11-2023 Amended: 9-14-2023

AA	Alternative Analysis
ABM	Activity Based Model
ACES	Automated Connected Electric and Shared
ADA	Americans with Disabilities
APC	Automatic Passenger Counter
AVL	Advanced Vehicle Locater
AV	Automated Vehicle
BPPG	Bicycle Pedestrian Planning Group
BRT	Bus Rapid Transit
CAC	Citizens Advisory Committee
CBD	Central Business District
СМ	Congestion Mitigation Air Quality funds
CMAQ	Congestion Mitigation Air Quality
СМР	Congestion Management Process
COOP	Continuity of Operations Plan
CPG	Consolidated Planning Grant

CV	Connected Vehicle
DBE	Disadvantaged Business Enterprise
DEIS	Draft Environmental Impact Study
DT	Data Transfer Solutions
e-letter	Electric Newsletter
EPA	Environmental Protection Agency
ETDM	Efficient Transportation Decision Making Process
FAST	Fixing American's Surface Transportation
FDOT	Florida Department of Transportation
FHWA	Federal Highway Administration
FTA	Federal Transit Administration
FY	Fiscal Year
GIS	Geographic Information System
HOV	High Occupancy Vehicle
IDE	Integrated Data Exchange
ITS	Intelligent Transportation System

loT	Internet of Things
JAA	Jacksonville Aviation Authority
JPA	Jacksonville Port Authority also referred to as JAXPORT
JTA	Jacksonville Transportation Authority
JTB	John Turner Butler Boulevard
LPA	Locally Preferred Alternative
MAP-21	Moving Ahead for Progress in the 21st Century
MaaS	Mobility as a Service
MOA	Memorandum of Agreement
MPO	Metropolitan Planning Organization
NERPM	Northeast Florida Regional Planning Model
PL	Federal Planning Dollars
PUD	Planned Unit Development
RFP	Request for Proposal
SOV	Single Occupant Vehicle
SPR	State Planning and Research

ТАР	Transportation Alternatives Program
TCC	Technical Coordinating Committee
TDP	Transit Development Plan
TIP	Transportation Improvement Program
TPO	Transportation Planning Organization
UA	Urbanized Area
U2C	Ultimate Urban Circulator
VMT	Vehicle Miles Traveled

Contents

ACRONYMS	
INTRODUCTION	
STATUS OF TRANSPORTATION PLANNING (WORK COMPLETED IN FY 20/21)	
PLANNING PRIORITIES	
TITLE 49 U.S.C. FUNDED WORK TASKS	
PUBLIC PARTICIPATION PROCESS	
FEDERAL PLANNING FACTORS AND EMPHASIS AREAS	
FIGURE 1—FEDERAL PLANNING FACTORS MATRIX	
FLORIDA PLANNING EMPHASIS AREAS 2021	
ORGANIZATION AND MANAGEMENT	
Сомміттеез	
PLANNING AREA BOUNDARY AND BOARD APPORTIONMENT	
UNIFIED PLANNING WORK PROGRAM PARTICIPANTS	
PLANNING AND FUNDING AGREEMENTS	
UNIFIED PLANNING WORK PROGRAM DEVELOPMENT	
TASK 1— ADMINISTRATION - TPO	
TASK 1.1—PROGRAM ADMINISTRATION- TPO	
TASK 1.2—ANNUAL AUDIT	
TASK 1.3—TRAVEL/TRAINING	
TASK 1.4—UNIFIED PLANNING WORK PROGRAM	
TASK 1.5—GENERAL CONSULTANT SERVICES	
TASK 2—DATA COLLECTION - TPO	
TASK 2.1—DATA ANALYTIC PLATFORMS UPDATE - TPO	
TASK 2.1—DATA ANALYTIC PLATFORMS UPDATE, CONTINUED	
TASK 3—TRANSPORTATION IMPROVEMENT PROGRAM - TPO	
TASK 3.1—TRANSPORTATION IMPROVEMENT PROGRAM - TPO	
TASK 3.2—ANNUAL LIST OF PRIORITY PROJECTS - TPO	

TASK 4—LONG RANGE TRANSPORTATION PLAN -TPO	
TASK 4.1—GIS MODEL UPDATE/MAINTENANCE - TPO	87
TASK 4.2—ESTABLISHING PERFORMANCE TARGETS - TPO	
TASK 4.3—2045 LONG RANGE TRANSPORTATION PLAN AMENDMENTS AND MODIFICATIONS - TPO	
TASK 4.4—Efficient Transportation Decision Making Process - TPO	
TASK 4.5—2050 LONG RANGE TRANSPORTATION PLAN UPDATE - TPO	
TASK 5—SPECIAL PROJECTS - TPO	
TASK 5.1—ANNUAL MOBILITY REPORT - TPO	101
TASK 5.2—SR 21/HIGHWAY 100 (CLAY COUNTY) TRAFFIC STUDY - TPO	103
TASK 5.3—REGIONAL BIKE AND PED STUDY - TPO	
TASK 5.4—REGIONAL ALTERNATIVE FUELS, VEHICLES & INFRASTRUCTURE MASTER PLAN UPDATE - TPO	
TASK 5.5— ROGERO RD (DUVAL COUNTY) CORRIDOR STUDY - TPO	
TASK 5.6—SUNBEAM RD (DUVAL COUNTY) CORRIDOR STUDY - TPO	111
TASK 5.7—BLUE ZONES ANALYSIS - TPO	
TASK 5.8— SR 16 (CLAY COUNTY) CORRIDOR STUDY - TPO	115
TASK 5.9— PALM VALLEY ROAD (ST JOHNS COUNTY) CORRIDOR STUDY - TPO	117
TASK 5.10—SR 200 (NASSAU COUNTY) CORRIDOR STUDY - TPO	
TASK 5.11—CLAY COUNTY DIRT ROAD STUDY - TPO	
TASK 5.12—MYRTLE AVE (JACKSONVILLE) COMPLETE STREETS STUDY - TPO	
TASK 5.13—SR13 BIKE/PED GAP ANALYSIS, FUTURE LOS MODEL AND IMPLEMENTATION STRATEGY (ST JOHNS COUNTY) - TPO	
TASK 5.14—STRATEGIC SAFETY PLAN UPDATE - TPO	127
TASK 5.15—REGIONAL FREIGHT STUDY - TPO	
TASK 5.16—MONCRIEF RD (DUVAL COUNTY) CORRIDOR STUDY - TPO	
TASK 5.17—KEYSTONE HEIGHTS (CLAY COUNTY) SMART CITY MASTER PLAN - TPO	133
TASK 5.18—SMART ST. AUGUSTINE (ST. JOHNS COUNTY) PERFORMANCE MEASURE EVALUATION - TPO	
TASK 5.19—CR 210 (ST. JOHNS COUNTY) INTERCHANGE TRAFFIC STUDY - TPO	137
TASK 5.20—JAXPORT TERMINAL OPTIMIZATION STUDY - TPO	
TASK 5.21 — AMELIA ISLAND TRAIL (NASSAU COUNTY) PHASE 5 – FEASIBILITY STUDY - TPO	
TASK 5.22—ORANGE PARK (CLAY COUNTY) MOBILITY FEE PLAN STUDY - TPO	141

7

TASK 5.23— CONGESTION MANAGEMENT PROCESS UPDATE - TPO	145
TASK 5.24 — ALIGNMENT FEASIBILITY STUDY FOR THE SOUTHERN SECTION OF THE CORE-2-COAST TRAIL (DUVAL COUNTY) - TPO	147
TASK 5.25— REGIONAL FIRST/LAST-MILE PEDESTRIAN SAFETY IMPROVEMENT FOR TRANSIT STUDY- TPO	149
TASK 6—PUBLIC INVOLVEMENT - TPO	151
TASK 6.1—PUBLIC INVOLVEMENT - TPO	154
TASK 7—SYSTEMS PLANNING – TPO; JTA	
TASK 7.1—BICYCLE/PEDESTRIAN FACILITIES PLANNING - TPO	
TASK 7.2—FIRST COAST COMMUTER SERVICES - TPO	164
TASK 7.3—TRANSIT PLANNING FOR THE ST. AUGUSTINE UA - TPO	166
TASK 7.4—SMART NORTH FLORIDA COALITION - TPO	
TASK 7.5—CLEAN FUELS COALITION - TPO	
TASK 7.7—PREMIUM TRANSIT AND FIXED GUIDEWAY SERVICE - JTA	173
TASK 7.8—TRANSIT DEVELOPMENT PLAN UPDATE - JTA	
TASK 7.9—TRANSIT VISION - JTA	
TASK 7.10—DEVELOP TRANSIT EDUCATIONAL CAMPAIGN - JTA	179
TASK 7.11—GENERAL TRANSIT AND GENERAL PLANNING - JTA	181
TASK 7.12—SUSTAINABILITY PROGRAM - JTA	183
TASK 7.13—STRATEGIC TECHNOLOGY PLANNING - JTA	185
TASK 7.14—TRANSIT ORIENTED DEVELOPMENT - JTA	
TASK 7.15—TRANSIT ORIENTED DEVELOPMENT (TOD) PLANNING - JTA	
TASK 7.16—TRANSIT MODEL ENHANCEMENTS - JTA	
TASK 7.17—ORGANIZATIONAL IMPROVEMENT AND CUSTOMER FOCUSED INITIATIVE - JTA	193
TASK 7.18—TRANSIT ASSET MANAGEMENT PLAN (TAMP) UPDATE - JTA	195
TASK 7.19—OPERATIONS TRAINING PLAN - JTA	197
TASK 7.20—AUTOMATION PLANNING - JTA	
TASK 7.21—TRANSIT FACILITIES, ADA AND DBE PLANNING - JTA	
BUDGET TABLES	
APPENDIX A: DISTRICT PLANNING ACTIVITIES	210
APPENDIX B: RESOLUTION OF ADOPTION	216

APPENDIX C: STATEMENTS AND ASSURANCES	218
APPENDIX D: UPWP COMMENTS	226
APPENDIX E: RESOLUTION TO ADOPT TRAVEL POLICY	240

Unified Planning Work Program

Fiscal Year 2022/23 through 2023/24

20.205—Highway Planning and Construction-FHWA CFDA No. 20.505-Federal Transit Administration Technical Studies (Metropolitan Planning)-FTA

FM# 439319-4-14-01 PL

FM# 439319-4-14-02 SU

FM# 439319-4-14-03 CM

Federal-Aid Project No. 0050-060-M

The activities discussed in this document are funded through grants from the U.S. Department of Transportation (Federal Highway Administration and Federal Transit Administration) and the Department of Energy (DOE). The views and opinions of the authors or agencies expressed herein do not necessarily state or reflect those of the U.S. Department of Transportation or the DOE.

If you have any questions or comments pertaining to the North Florida TPO plans, programs or projects **please contact us at 904.306.7500.** Our address is 980 North Jefferson Street, Jacksonville, Florida 32209. For complaints or concerns about civl rights or discrimination, or for special requests under the Americans with Disabilities Act, please contact Marci Larson, Public Affairs Manager/Title VI Coodinator at 904.306.7513 or mlarson@northfloridatpo.com.

North Florida Transportation Planning Organization 980 North Jefferson Street, Jacksonville, Florida 32209 Telephone 904-306-7500 • Toll Free – 1-888-488-4898 www.northfloridatpo.com



RON DESANTIS GOVERNOR 605 Suwannee Street Tallahassee, FL 32399-0450 JARED W. PERDUE, P.E. SECRETARY

Cost Analysis Certification

North Florida TPO

Unified Planning Work Program - FY 2022/23 - 2023/24

Modified 9/15/2023

Revision Number: Revision 6

I hereby certify that the cost for each line item budget category has been evaluated and determined to be allowable, reasonable, and necessary, as required by <u>Section 216.3475, F.S.</u> Documentation is on file evidencing the methodology used and the conclusions reached.

Victoria Kutney

Name: Victoria Kutaey

MPO Liaison District 2 Title and District

9/15/2023

Signature

Introduction

Biennially, the staff of the North Florida Transportation Planning Organization (North Florida TPO) updates the Unified Planning Work Program (UPWP) as required by state and federal regulation. The UPWP is a task based budget outlining all major transportation planning activities to be undertaken by the TPO for the two-year planning period beginning July 1, 2022 and ending June 30, 2024. The North Florida TPO will periodically amend the UPWP and will significantly update the document prior to commencing the second fiscal year.

Activities in the UPWP are grouped into seven tasks as follows:

1	Administration	Tasks managing the transportation planning process on a continuing basis. These include program management, administration and development.
2	Data Collection	Tasks monitoring area travel characteristics and other factors affecting travel.
3	Transportation Improvement Program	Tasks related to developing the Transportation Improvement Program (TIP).
4	Long Range Transportation Plan	Tasks related to developing the Long Range Transportation Plan and maintaining the TPO's travel demand model.
5	Special Projects	Studies to support airport, port, transit, corridor, and other special studies as needed.
6	Public Involvement	Tasks to support the TPO's ongoing public involvement activities.
7	Systems Planning	Recurring planning studies and projects including bicycle/pedestrian planning, transit planning and transportation demand management (TDM).

On detailed **work task sheets**, the primary objective, previous work accomplishments, project description and methodology, responsible agency and funding sources are identified for each work subtask. An *Estimated Budget Detail* has been provided for all tasks and subtasks. These tables indicate funding estimates for staff services, consultants and other direct expenses. Other direct expenses include rent, utilities, equipment purchases and leases, printing, advertising, copying and other expenses.

FHWA requires both a state and local match. In accordance with Section 120 of Title 23, U.S.C. state may use certain toll revenue expenditures as a credit toward the non-federal matching share of all programs authorized by Title 23, (with the exception of Emergency Relief Program) and for transit programs authorized by Chapter 53 of Title 49, U.S.C. This is in essence a "soft match" provision that allows the federal share to be increased up to 100% to the extent credits are available." The "soft match" amount utilized to match the FHWA funding in this UPWP in Fiscal Year 22/23¹ is \$\$1,138,550. For Fiscal Year 23/24 the "soft match" utilized to match FHWA funding is \$\$660,310. This is an 18.07 percent non cash match.

The FDOT and the North Florida TPO participate in the Consolidated Planning Grant Program (CPG). The CPG enables FDOT, in cooperation with the MPO, FHWA, and FTA, to annually consolidate Florida's FHWA PL and FTA 5305(d) metropolitan planning fund allocations into a single grant that is administered by the FHWA Florida Division. These funds are annually apportioned to FDOT as the recipient and allocated to the TPO by FDOT utilizing formulas coordinated by the MPOs, FDOT, FHWA, in accordance with 23 CFR 420.109 and 49 U.S.C. Chapter 53. The FDOT is fulfilling the required 18.07% non-federal share (match) using Toll Revenue Expenditures as credits for a soft match as permitted by 23 CFR 120(j) and FTA C 8100.1.

A list of acronyms is included in this document. The Resolution dated May 12, 2022 is signed by the North Florida TPO is available in APPENDIX B.

Status of Transportation Planning (Work Completed in FY 20/21)

Studies Completed by June 30, 2021 include the following²:

- Annual Mobility Report
- A1A/Anastasia Boulevard Speed Management by Design Study [S]

¹ The Fiscal Year is July 1 through June 30.

² Note that studies are denoted as either [C] Clay [D] Duval [N] Nassau and [S] St Johns; No designations means it is a regional study.

- A1A (St. Augustine) Compete Streets Study [S]
- SR A1A (NS Mayport) Resiliency Study [D]
- Hodges Boulevard Corridor Study [D]
- JAXPORT Origin-Destination Study
- Mobility for the Underserved
- Parental Home Road Corridor Study [D]
- Radar Road Extension Feasibility Study [C]
- 14th Street Bicycle and Pedestrian Safety Study [D]

The 2045 Long Range Transportation Plan was adopted November 14, 2019. Documentation was completed in February 2020.

Ongoing studies to be completed by June 2022 include the following:

- Annual Mobility Report
- East Coast Greenways (Beaches) Trail Feasibility Study [D]
- Clay-Duval Trail Feasibility Study [C][D]
- US 17 (Green Cove Springs) Corridor Study [C]
- First Coast Expressway Study Impact Study [S]
- Pages Dairy Extension Feasibility Study [N]
- Myrtle Ave Corridor Study [D]
- Probe Data Verification
- SMART North Florida Report Card
- Town of Baldwin Storm Water Study [D]
- 8th Street Corridor Study [D]

Planning Priorities

The North Florida TPO's mission is to provide a regional forum for developing a transportation system that moves people and goods safely, economically and efficiently while maintaining a high quality of life in North Florida. The North Florida TPO's vision is to promote the regional optimization of mobility consistent with the values of local communities through the Long Range Transportation Plan (LRTP). The LRTP identifies the transportation improvements necessary for optimal movement of people and goods, based on current needs and forecasted future growth. The North Florida TPO's goals and objectives are to enhance the following:

- Economic Competitiveness
- Livability
- Safety
- Mobility and Accessibility
- Equity in Decision Making
- System Preservation
- Resilient Multimodal Infrastructure
- Tourism Transport Management

The North Florida TPO projects are prioritized both regionally and locally as follows:

High priority projects in this Unified Planning Work Program include the following:

- Subtask 2.1—Data Analytics Platform Update
- Subtask 3.1—Transportation Improvement Program
- Subtask 3.2—Annual List of Priority Projects
- Subtask 4.5—2050 Long Range Transportation Plan Update
- Subtask 5.1—Annual Mobility Report
- Subtask 5.3— Regional Bike and Ped Study
- Subtask 5.4— Regional Clean Fuels Master Plan
- Subtask 5.14—Regional Freight Study
- Subtask 5.20—JAXPORT Terminal Optimization Study

High priority projects (continued)

- Subtask 5.23-Congestion Management Process Update
- Subtask 5.25— Regional First/Last-Mile Pedestrian Safety Improvement for Transit Study
- Subtask 7.4—SMART North Florida Coalition

Local priority projects include the following:

- Subtask 5.2—SR 21/Highway 100 Traffic Study [C]
- Subtask 5.5—Rogero Rd Corridor Study [D]
- Subtask 5.6—Sunbeam Rd Corridor Study [D]
- Subtask 5.8—SR 16 Corridor Study [C]
- Subtask 5.9—Palm Valley Road Corridor Study [S]
- Subtask 5.10—SR 200 Corridor Study [N]
- Subtask 5.11—Clay County Dirt Road Study [C]
- Subtask 5.12—Myrtle Ave Complete Streets Study [D]
- Subtask 5.13—SR13 Bike/Ped Gap Analysis, Future LOS Model and Implementation Strategy [S]
- Subtask 5.16—Moncrief Road Corridor Study [D]
- Subtask 5.17—Keystone Heights Smart City Master Plan [C]
- Subtask 5.18—Smart St. Augustine Performance Measure Evaluation [S]
- Subtask 5.19—CR 210 Interchange Traffic Study [S]
- Subtask 5.21—Amelia Island Trail Phase 5 Feasibility Study [N]
- Subtask 5.22—Orange Park Mobility Fee Plan Study [C]
- Subtask 5.24—Alignment Feasibility Study for the Southern Section of the Core-2-Coast Trail [D]

Performance based planning activities include the following:

• Subtask 2.1—Data Analytics Platform Update

Performance based planning activities (continued)

- Subtask 3.1—Transportation Improvement Program
- Subtask 4.2—Establish Performance Targets
- Subtask 5.1—Annual Mobility Report
- Subtask 5.18—Smart St. Augustine Performance Measure Evaluation [S]
- Subtask 5.23-Congestion Management Process Update
- Subtask 7.18—JTA Transit Asset Management Plan (TAMP) Update

Safety projects include the following:

- Subtask 5.1—Annual Mobility Report
- Subtask 5.2—SR 21/Highway 100 Traffic Study [C]
- Subtask 5.5— Rogero Rd Corridor Study [D]
- Subtask 5.6—Sunbeam Rd Corridor Study [D]
- Subtask 5.7—Blue Zones Analysis
- Subtask 5.8—SR 16 Corridor Study [C]
- Subtask 5.10—SR 200 Corridor Study [N]
- Subtask 5.12—Myrtle Ave Complete Streets Study [D]
- Subtask 5.13—SR13 Bike/Ped Gap Analysis, Future LOS Model and Implementation Strategy [S]
- Subtask 5.16—Moncrief Road Corridor Study [D]]
- Subtask 5.19—CR 210 Interchange Traffic Study [S]
- Subtask 5.21—Amelia Island Trail Phase 5 Feasibility Study [N]
- Subtask 5.23-Congestion Management Process Update
- Subtask 5.24—Alignment Feasibility Study for the Southern Section of the Core-2-Coast Trail [D]

Transit projects include the following:

- Subtask 5.1—Annual Mobility Report
- Subtask 5.23-Congestion Management Process Update
- Subtask 5.25- Regional First/Last-Mile Pedestrian Safety Improvement for Transit Study
- Subtask 7.3—Transit Planning for the St. Augustine UA
- Subtask 7.7—JTA Premium Transit and Fixed Guideway Service
- Subtask 7.8—JTA Transit Development Plan Update
- Subtask 7.9—JTA Transit Vision
- Subtask 7.10—JTA Develop Transit Educational Campaign
- Subtask 7.11—JTA General Transit and Regional Planning
- Subtask 7.12—JTA Sustainability Program
- Subtask 7.13—JTA Strategic Technology Planning
- Subtask 7.15—JTA Transit Oriented Development (TOD) Planning
- Subtask 7.16—JTA Transit Model Enhancements
- Subtask 7.17—JTA Organizational Improvement
- Subtask 7.18—JTA Transit Asset Management Plan (TAMP) Update
- Subtask 7.19—JTA Operations Training Plan
- Subtask 7.20—JTA Automation Planning
- Subtask 7.21—JTA Transit Facilities, ADA and DBE Planning

Title 23 U.S.C. funded Work Tasks

Specifics about each work task as well as a detailed budget estimate for each, is provided in the sections that follow.

PL funded Work Tasks

- Subtask 1.1—Program Administration
- Subtask 1.4—Unified Planning Work Program
- Subtask 1.5—General Consultant Services
- Subtask 2.1—Data Analytic Platform Update
- Subtask 3.1—Transportation Improvement Program
- Subtask 3.2—List of Priority Projects
- Subtask 4.1—GIS/Model Update/Maintenance
- Subtask 4.4—Efficient Transportation Decision Making
- Subtask 5.1— Annual Mobility Report
- Subtask 5.2— SR 21/Highway 100 Traffic Study [C]
- Subtask 5.3— Regional Bike and Ped Study
- Subtask 5.4—Regional Clean Fuels Master Plan
- Subtask 5.5—Rogero Rd Corridor Study [D]
- Subtask 5.6— Sunbeam Rd Corridor Study [D]
- Subtask 5.7—Blue Zones Analysis
- Subtask 5.8—SR 16 Corridor Study [C]
- Subtask 5.9— Palm Valley Road Corridor Study [S]
- Subtask 5.10—SR 200 Corridor Study [N]
- Subtask 5.11—Clay County Dirt Road Study [C]
- Subtask 5.12—Myrtle Ave Complete Streets Study [D]
- Subtask 5.13—SR13 Bike/Ped Gap Analysis, Future LOS Model and Implementation Strategy [S]
- Subtask 5.14—Strategic Safety Plan Update

PL funded Work Tasks (continued)

- Subtask 5.15—Regional Freight Study
- Subtask 5.16—Moncrief Road Corridor Study [D]
- Subtask 5.17—Keystone Heights Smart City Master Plan [C]
- Subtask 5.18—Smart St. Augustine Performance Measure Evaluation [S]
- Subtask 5.19—CR 210 Interchange Traffic Study [S]
- Subtask 5.20—JAXPORT Terminal Optimization Study
- Subtask 5.21—Amelia Island Trail Phase 5 Feasibility Study [N]
- Subtask 5.22—Orange Park Mobility Fee Plan Study [C]
- Subtask 5.23—Congestion Management Process Update
- Subtask 5.24 Alignment Feasibility Study for the Southern Section of the Core-2-Coast Trail [D]
- Subtask 5.25 Regional First/Last-Mile Pedestrian Safety Improvement for Transit Study
- Subtask 6.1—Public Involvement Program
- Subtask 7.1—Bicycle/Pedestrian Facilities Planning
- Subtask 7.3—Transit Planning for the St. Augustine UA [S]

SU funded Work Tasks

- Subtask 1.5—General Consultant Services
- Subtask 2.1— Data Analytics Platform Update
- Subtask 4.2— Establishing Performance Targets
- Subtask 4.3—2045 LRTP Plan Amendments & Modifications
- Subtask 4.5—2050 Long Range Transportation Plan Update
- Subtask 5.1— Annual Mobility Report
- Subtask 5.2— SR 21/Highway 100 Traffic Study [C]
- Subtask 5.6—Sunbeam Rd Corridor Study [D]
- Subtask 5.15—Regional Freight Study

SU funded Work Tasks (continued)

• Subtask 5.19—CR 210 Interchange Traffic Study [S]

CMAQ (CM) funded Work Tasks

- Subtask 5.19—CR 210 Interchange Traffic Study [S]
- Subtask 7.2—First Coast Commuter Services
- Subtask 7.5—Clean Fuels Coalition

Title 49 U.S.C. funded Work Tasks

FTA Section 5305d funded Work Tasks

- Subtask 1.1—Program Administration
- Subtask 1.4—Unified Planning Work Program
- Subtask 2.1— Data Analytics Platform Update
- Subtask 3.1— Transportation Improvement Program
- Subtask 4.1—GIS/Model Update/Maintenance
- Subtask 5.1— Annual Mobility Report
- Subtask 5.6—Sunbeam Rd Corridor Study [D]
- Subtask 5.7—Blue Zones Analysis
- Subtask 5.8—SR 16 Corridor Study [C]
- Subtask 6.1—Public Involvement

FTA Section 5307 funded Work Tasks

- Subtask 7.7—JTA Premium Transit and Fixed Guideway Service
- Subtask 7.8—JTA Transit Development Plan Update
- Subtask 7.9—JTA Transit Vision
- Subtask 7.10—JTA Develop Transit Educational Campaign
- Subtask 7.11—JTA General Transit and Regional Planning
- Subtask 7.12—JTA Sustainability Program
- Subtask 7.13—JTA Strategic Technology Planning
- Subtask 7.14—JTA Transit Oriented Development (TOD) Planning
- Subtask 7.15—JTA Transit Model Enhancements
- Subtask 7.16—JTA Organizational Improvement
- Subtask 7.17—JTA Transit Asset Management Plan (TAMP) Update
- Subtask 7.18—JTA Operations Training Plan
- Subtask 7.19—JTA Automation Planning
- Subtask 7.20—JTA Transit Facilities, ADA and DBE Planning

Public Participation Process

Statewide and Metropolitan Planning Rules and Regulations (23 CFR 450) require metropolitan planning organizations to adopt a proactive public participation and intergovernmental consultation policy process that allows adequate opportunity for public officials and citizens to provide meaningful input when the TPO is developing its plans and programs. The Public Involvement Plan (PIP) was adopted January 1994 and amended as follows: March 8, 2001; February 2007; December 2011 and April 2016. This plan was updated in April 2020. Copies of the plan are available at the TPO offices and on the TPO website <u>Home - North</u> <u>Florida TPO</u>.

The steps for developing the UPWP are as follows:

1. The TPO begins developing the UPWP every January.

2. By March 15, the TPO submits a draft document to the Florida Department of Transportation. The Department of Transportation staff reviews the UPWP, ensuring the narrative reflects all required activities and the budget contains sufficient, but constrained funding.

3. The draft UPWP is submitted to the TAC and CAC at the April meetings for their review and comment.

4. The draft UPWP is placed on the TPO website for 30 days public comment.

5. Following the comment time and recommendations received, the TPO finalizes and approves the UPWP at its June meeting to become effective July 1 for the new fiscal year.

6. The final UPWP is posted on the website

Federal Planning Factors and Emphasis Areas

Federal Planning Factors

The North Florida TPO must consider the following strategies in its transportation planning process.

A. Support the economic vitality of the metropolitan area, especially by enabling global competitiveness, productivity, and efficiency;

- B. Increase the safety of the transportation system for motorized and non-motorized users;
- C. Increase the security of the transportation system for motorized and non-motorized users;
- D. Increase the accessibility and mobility of people and for freight;
- E. Protect and enhance the environment, promote energy conservation, improve the quality of life, and promote consistency between transportation improvements and State and local planned growth and economic development patterns;
- F. Enhance the integration and connectivity of the transportation system, across and between modes, for people and freight;
- G. Promote efficient system management and operation;
- H. Emphasize the preservation of the existing transportation system.
- I. Improve the resiliency and reliability of the transportation system and reduce or mitigate stormwater impacts of surface transportation.
- J. Enhance travel and tourism.

Figure 1 on the following page is a matrix illustrating the relationship of UPWP tasks to these planning factors.

See Federal Planning Factors on preceding pages

н Α В С D Ε F G I J Accessibility Efficient Resilient Economic Safety Security Protect the Connect Preserve Tourism & mobility vitality environment systems operations **TASK 1—ADMINISTRATION Program Administration** 1.1 \checkmark 1.2 Annual Audit \checkmark 1.3 Travel/Training \checkmark Unified Planning Work \checkmark 1.4 \checkmark \checkmark \checkmark \checkmark \checkmark \checkmark \checkmark \checkmark \checkmark Program General Consultant 1.5 \checkmark Services TASK 2-DATA COLLECTION 2.1 **Data Analytics Platform** \checkmark \checkmark \checkmark \checkmark \checkmark \checkmark \checkmark \checkmark \checkmark Update **TASK 3—TRANSPORTATION IMPROVEMENT PROGRAM** 3.1 Transportation \checkmark Improvement Program List of Priority Projects 3.2 \checkmark TASK 4—LONG RANGE TRANSPORTATION PLAN (LRTP)

Planning Factor

See Federal Planning Factors on preceding pages

		Α	В	С	D	Е	F	G	н	1	J
		Economic vitality	Safety	Security	Accessibility & mobility	Protect the environment	Connect systems	Efficient operations	Preserve	Resilient	Tourism
4.1	GIS/Model Update/Maintenance	\checkmark	\checkmark	\checkmark	\checkmark	\checkmark	\checkmark	\checkmark	\checkmark	\checkmark	\checkmark
4.2	Estimating Performance Targets	\checkmark	\checkmark	\checkmark	\checkmark	\checkmark	\checkmark	\checkmark	\checkmark	\checkmark	\checkmark
4.3	2045 LRTP Amendment	\checkmark	\checkmark	\checkmark	\checkmark	\checkmark	\checkmark	\checkmark	\checkmark	\checkmark	\checkmark
4.4	Efficient Transportation Decision Making					\checkmark					
4.5	2050 LRTP Update	\checkmark	\checkmark	\checkmark	\checkmark	\checkmark	\checkmark	\checkmark	\checkmark	\checkmark	\checkmark
				TASK	5-SPECIAL	PROJECTS					
5.1	Annual Mobility Report	\checkmark	\checkmark	\checkmark	\checkmark	\checkmark	\checkmark	\checkmark	\checkmark		\checkmark
5.2	SR 21/Highway 100 Traffic Study		\checkmark	\checkmark	\checkmark		\checkmark	\checkmark			\checkmark
5.3	Regional Bike and Ped Study	\checkmark	\checkmark	\checkmark	\checkmark	\checkmark	\checkmark	\checkmark	\checkmark	\checkmark	\checkmark
5.4	Regional Clean Fuels Master Plan	\checkmark	\checkmark	\checkmark	\checkmark	\checkmark	\checkmark	\checkmark	\checkmark	\checkmark	\checkmark

See Federal Planning Factors on preceding pages

	Flamming Factor										
		Α	В	С	D	E	F	G	н	1	J
		Economic vitality	Safety	Security	Accessibility & mobility	Protect the environment	Connect systems	Efficient operations	Preserve	Resilient	Tourism
5.5	Rogero Rd Corridor Study		\checkmark	\checkmark	\checkmark		\checkmark	\checkmark	\checkmark		
5.6	Sunbeam Rd Corridor Study		\checkmark	\checkmark	\checkmark		\checkmark	\checkmark	\checkmark		
5.7	Blue Zones Analysis		\checkmark	\checkmark	\checkmark		\checkmark	\checkmark			
5.8	SR 16 Corridor Study		\checkmark	\checkmark	\checkmark		\checkmark	\checkmark	\checkmark		
5.9	Palm Valley Road Corridor Study	\checkmark	\checkmark	\checkmark	\checkmark	\checkmark	\checkmark		\checkmark		
5.10	SR 200 Corridor Study		\checkmark	\checkmark	\checkmark		\checkmark	\checkmark	\checkmark		
5.11	Clay County Dirt Road Study	\checkmark	\checkmark		\checkmark	\checkmark	\checkmark		\checkmark		
5.12	Myrtle Ave Complete Streets Study		\checkmark	\checkmark	\checkmark		\checkmark		\checkmark		
5.13	SR13 Bike/Ped Gap Analysis	\checkmark	\checkmark	\checkmark	\checkmark		\checkmark		\checkmark		
5.15	Regional Freight Study	\checkmark	\checkmark	\checkmark	\checkmark						

Planning Factor

29

See Federal Planning Factors on preceding pages

	Flaining Factor										
		Α	В	С	D	E	F	G	н	I.	J
		Economic vitality	Safety	Security	Accessibility & mobility	Protect the environment	Connect systems	Efficient operations	Preserve	Resilient	Tourism
5.16	Moncrief Rd Corridor Study		\checkmark	\checkmark	\checkmark			\checkmark			
5.17	Keystone Heights SMART City Master Plan	\checkmark		\checkmark	\checkmark	\checkmark		\checkmark	\checkmark	\checkmark	\checkmark
5.18	Smart St. Augustine Performance Measure Evaluation	\checkmark	\checkmark	\checkmark	\checkmark			\checkmark	\checkmark	\checkmark	\checkmark
5.19	CR 210 Interchange Traffic Study	\checkmark	\checkmark		\checkmark		\checkmark	\checkmark			
5.20	JAXPORT Terminal Optimization Study	\checkmark		\checkmark	\checkmark			\checkmark			
5.21	Amelia Island Trail Phase 5 – Feasibility Study		\checkmark		\checkmark	\checkmark	√		√		V
5.22	Orange Park Mobility Fee Plan Study	\checkmark			\checkmark						

See Federal Planning Factors on preceding pages

		Α	В	С	D	Е	F	G	н	1	J
		Economic vitality	Safety	Security	Accessibility & mobility	Protect the environment	Connect systems	Efficient operations	Preserve	Resilient	Tourism
5.23	Congestion	\checkmark	\checkmark	\checkmark	\checkmark	\checkmark	\checkmark	\checkmark	\checkmark	\checkmark	\checkmark
	Management Process										
	Update										
5.24	Alignment Feasibility		\checkmark		\checkmark	\checkmark	\checkmark		\checkmark		\checkmark
	Study for the Southern										
	Section of the Core-2-										
	Coast Trail										
5.25	Regional First/Last-Mile Pedestrian Safety Improvement for Transit Study		\checkmark	\checkmark	√						
				TASK 6							

TASK 6—PUBLIC INVOLVEMENT											
6.1	Public Involvement	\checkmark									
TASK 7—SYSTEMS PLANNING											
7.1	Bicycle/Pedestrian Facilities Planning	\checkmark									

See Federal Planning Factors on preceding pages

Α В С D Ε F G н I J Accessibility Efficient Resilient Economic Safety Security Protect the Connect Preserve Tourism & mobility vitality environment systems operations First Coast Commuter 7.2 \checkmark Services 7.3 Transit Planning for the \checkmark \checkmark \checkmark \checkmark \checkmark \checkmark St. Augustine UA SMART North Florida 7.4 \checkmark Coalition **Clean Fuels Coalition** 7.5 \checkmark JTA Premium Transit 7.7 \checkmark \checkmark \checkmark \checkmark \checkmark \checkmark \checkmark and Fixed Guideway Service JTA Transit 7.8 \checkmark **Development Plan** Update JTA Transit Vision 7.9 \checkmark JTA Develop Transit 7.10 \checkmark \checkmark \checkmark \checkmark **Educational Campaign** JTA General Transit \checkmark 7.11 \checkmark \checkmark \checkmark \checkmark \checkmark \checkmark \checkmark \checkmark \checkmark and Regional Planning

See Federal Planning Factors on preceding pages

	Planning Factor											
		Α	В	С	D	Е	F	G	н	1	J	
		Economic vitality	Safety	Security	Accessibility & mobility	Protect the environment	Connect systems	Efficient operations	Preserve	Resilient	Tourism	
7.12	JTA Sustainability Program							\checkmark				
7.13	JTA Strategic Technology Plan	\checkmark	\checkmark	\checkmark	\checkmark	\checkmark	\checkmark	\checkmark	\checkmark	\checkmark	\checkmark	
7.14	Transit Oriented Development		\checkmark	\checkmark	\checkmark		\checkmark					
7.15	JTA Transit Oriented Development Planning		\checkmark	\checkmark	\checkmark		\checkmark					
7.16	JTA Transit Model Enhancements	\checkmark	\checkmark	\checkmark	\checkmark	\checkmark	\checkmark	\checkmark	\checkmark	\checkmark	\checkmark	
7.17	JTA Organizational Improvement	\checkmark	\checkmark	\checkmark	\checkmark	\checkmark	\checkmark	\checkmark	\checkmark			
7.18	JTA Transit Asset Management Plan (TAMP) Update								\checkmark			
7.19	JTA Operations Training Plan		\checkmark	\checkmark								

See Federal Planning Factors on preceding pages

Flanning Factor											
		Α	В	С	D	Е	F	G	н	I.	J
		Economic vitality	Safety	Security	Accessibility & mobility	Protect the environment	Connect systems	Efficient operations	Preserve	Resilient	Tourism
7.20	JTA Automation Planning		\checkmark	\checkmark	\checkmark	\checkmark	\checkmark	\checkmark			
7.21	JTA Transit Facilities, ADA and DBE Planning		\checkmark	\checkmark	\checkmark		\checkmark	\checkmark			

Federal Emphasis Areas 2021

The following 2021 Planning Emphasis Areas are for use in the development of Metropolitan and Statewide Planning and Research Work programs and are currently applicable.

Tackling the Climate Crisis - Transition to a Clean Energy, Resilient Future

Federal Highway Administration (FHWA) divisions and Federal Transit Administration (FTA) regional offices should work with State departments of transportation (State DOT), metropolitan planning organizations (MPO), and providers of public transportation to ensure that our transportation plans and infrastructure investments help achieve the national greenhouse gas reduction goals of 50-52 percent below 2005 levels by 2030, and net-zero emissions by 2050, and increase resilience to extreme weather events and other disasters resulting from the increasing effects of climate change. Field offices should encourage State DOTs and MPOs to use the transportation planning process to accelerate the transition toward electric and other alternative fueled vehicles, plan for a sustainable infrastructure system that works for all users, and undertake actions to prepare for and adapt to the impacts of climate change. Appropriate Unified Planning Work Program work tasks could include identifying the barriers to and opportunities for deployment of fueling and charging infrastructure; evaluating opportunities to reduce greenhouse gas emissions by reducing single-occupancy vehicle trips and increasing access to public transportation, shift to lower emission modes of transportation ; and identifying transportation system vulnerabilities to climate change impacts and evaluating potential solutions. We encourage you to visit FHWA's Sustainable Transportation or FTA's Transit and Sustainability Webpages for more information.

North Florida TPO

The North Florida TPO staffs and supports the North Florida Clean Fuels coalition. The Coalition advocates using alternative fuels and advanced vehicle technologies to reduce petroleum consumption, improve air quality and develop regional economic opportunities. The North Florida TPO will be providing an update to the clean fuels master plan in the upcoming fiscal year. Additionally the North Florida has performed resiliency studies for the Mayport Naval Station and the Town of Baldwin.

Equity and Justice40 in Transportation Planning

Executive Order 13985 (Advancing Racial Equity and Support for Underserved Communities) defines the term "equity" as the consistent and systematic fair, just, and impartial treatment of all individuals, including individuals who belong to underserved communities that have been denied such treatment, such as Asian, Black,

Latino, and Indigenous and Native American persons, and provides a whole-of-government approach to advancing environmental justice by stating that 40 percent of Federal investments flow to disadvantaged communities. FHWA Division and FTA regional offices should work with State DOTs, MPOs, and providers of public transportation to review current and new metropolitan transportation plans to advance Federal investments to disadvantaged communities.

FHWA Division and FTA regional offices should work with State DOTs, MPOs, and providers of public transportation to advance racial equity and support for underserved and disadvantaged communities. This will help ensure public involvement in the planning process and that plans and strategies reflect various perspectives, concerns, and priorities from impacted areas. We encourage the use of strategies that: (1) improve infrastructure for non-motorized travel, public transportation access, and increased public transportation service in underserved communities; (2) plan for the safety of all road users, particularly those on arterials, through infrastructure improvements and advanced speed management; (3) reduce single-occupancy vehicle travel and associated air pollution in communities near high-volume corridors; (4) offer reduced public transportation fares as appropriate; (5) target demand-response service towards communities with higher concentrations of older adults and those with poor access to essential services; and (6) consider equitable and sustainable practices while developing transit-oriented development including affordable housing strategies and consideration of environmental justice populations.

The term "underserved communities" refers to populations sharing a particular characteristic, as well as geographic communities, that have been systematically denied a full opportunity to participate in aspects of economic, social, and civic life, as exemplified by the list in the preceding definition of "equity." In addition, Executive Order 14008 and M-21-28 provides a whole-of-government approach to advancing environmental justice by stating that 40 percent of Federal investments flow to disadvantaged communities. FHWA Division and FTA regional offices should work with State DOTs, MPOs, and providers of public transportation to review current and new metropolitan transportation plans to advance Federal investments to disadvantaged communities.

To accomplish both initiatives, our joint planning processes should support State and MPO goals for economic opportunity in disadvantaged communities that have been historically marginalized and overburdened by pollution and underinvestment in housing, transportation, water and wastewater infrastructure, recreation, and health care.

North Florida TPO

The North Florida TPO incorporates analysis to identify underserved and disadvantaged communities whenever possible in our studies. The TPO undertook an effort to identify mobility of the underserved in a 2021 study. The results identified many underserved communities and strategies to provide ladders of opportunity to these identified groups and areas.

Complete Streets

FHWA Division and FTA regional offices should work with State DOTs, MPOs and providers of public transportation to review current policies, rules, and procedures to determine their impact on safety for all road users. This effort should work to include provisions for safety in future transportation infrastructure, particularly those outside automobiles.

A complete street is safe, and feels safe, for everyone using the street. FHWA and FTA seek to help Federal aid recipients plan, develop, and operate streets and networks that prioritize safety, comfort, and access to destinations for people who use the street network, including pedestrians, bicyclists, transit riders, micro-mobility users, freight delivery services, and motorists. The goal is to provide an equitable and safe transportation network for travelers of all ages and abilities, including those from marginalized communities facing historic disinvestment. This vision is not achieved through a one-size-fits-all solution–each complete street is unique and developed to best serve its community context and its primary role in the network.

Per the National Highway Traffic Safety Administration's 2019 data, 62 percent of the motor vehicle crashes that resulted in pedestrian fatalities took place on arterials. Arterials tend to be designed for vehicle movement rather than mobility for non-motorized users and often lack convenient and safe crossing opportunities. They can function as barriers to a safe travel network for road users outside of vehicles.

To be considered complete, these roads should include safe pedestrian facilities, safe transit stops (if present), and safe crossing opportunities on an interval necessary for accessing destinations. A safe and complete network for bicycles can also be achieved through a safe and comfortable bicycle facility located on the roadway, adjacent to the road, or on a nearby parallel corridor. Jurisdictions will be encouraged to prioritize safety improvements and speed management on arterials that are essential to creating complete travel networks for those without access to single-occupancy vehicles.

North Florida TPO

The North Florida TPO incorporates complete streets concepts into many of our special studies to promote a safer and more accommodating transportation system for all modes of travel. In addition, Complete Street/Context Sensitive Solutions projects are included in our 2045 Long Range Transportation Plan.

Public Involvement

Early, effective, and continuous public involvement brings diverse viewpoints into the decision making process. FHWA Division and FTA regional offices should encourage MPOs, State DOTs, and providers of public transportation to increase meaningful public involvement in transportation planning by integrating Virtual

Public Involvement (VPI) tools into the overall public involvement approach while ensuring continued public participation by individuals without access to computers and mobile devices. The use of VPI broadens the reach of information to the public and makes participation more convenient and affordable to greater numbers of people. Virtual tools provide increased transparency and access to transportation planning activities and decision making processes. Many virtual tools also provide information in visual and interactive formats that enhance public and stakeholder understanding of proposed plans, programs, and projects. Increasing participation earlier in the process can reduce project delays and lower staff time and costs. More information on VPI is available here

https://www.fdot.gov/planning/policy/publicinvolvement/index

North Florida TPO

The North Florida TPO incorporates public involvement in all our processes and studies when possible. The use of online surveys and virtual meetings has increased the TPO's participation during the times when meeting in person has been less attractive to the public. Our most recent Public Involvement Plan (PIP) was updated in April 2020 to include more of these innovative outreach tools

Strategic Highway Network (STRAHNET)/U.S. Department of Defense (DOD) Coordination

FHWA Division and FTA regional offices should encourage MPOs and State DOTs to coordinate with representatives from DOD in the transportation planning and project programming process on infrastructure and connectivity needs for STRAHNET routes and other public roads that connect to DOD facilities. According to the Declaration of Policy in 23 U.S.C. 101(b)(1), it is in the national interest to accelerate construction of the Federal-aid highway system, including the Dwight D. Eisenhower National System of Interstate and Defense Highways, because many of the highways (or portions of the highways) are inadequate to meet the needs of national and civil defense. The DOD's facilities include military bases, ports, and depots. The road networks that provide access and connections to these facilities are essential to national security. The 64,200-mile STRAHNET system consists of public highways that provide access, continuity, and emergency transportation of personnel and equipment in times of peace and war. It includes the entire 48,482 miles of the Dwight D. Eisenhower National System of Interstate public highways on the National Highway System. The STRAHNET also contains approximately 1,800 miles of connector routes linking more than 200 military installations and ports to the primary highway system. The DOD's facilities are also often major employers in a region, generating substantial volumes of commuter and freight traffic on the transportation network and around entry points to the military facilities. Stakeholders are encouraged to review the STRAHNET maps and recent Power Project Platform (PPP) studies. These can be a useful resource in the State and MPO areas covered by these route analyses.

UPWP FOR FISCAL YEARS 2022/23 THROUGH 2023/24 - ADOPTED MAY 12, 2022 MOD#1 1/18/23 MOD #2 2/23/23 MOD #3 3/28/23 AMEND #1 5/11/23 AMEND #2 9/14/23 38

North Florida TPO

The North Florida TPO will continue to pursue coordination with representatives from DOD in the transportation planning and project programming process on infrastructure and connectivity needs for STRAHNET routes and other public roads that connect to DOD facilities. As the home to Mayport Naval Station and Naval Air Station Jacksonville, the North Florida TPO has included the Commanding Officer of NAS Jacksonville as an ex officio member to the TPO Policy Board.

Federal Land Management Agency (FLMA) Coordination

FHWA Division and FTA regional offices should encourage MPOs and State DOTs to coordinate with FLMAs in the transportation planning and project programming process on infrastructure and connectivity needs related to access routes and other public roads and transportation services that connect to Federal lands. Through joint coordination, the State DOTs, MPOs, Tribal Governments, FLMAs, and local agencies should focus on integration of their transportation planning activities and develop cross-cutting State and MPO long range transportation plans, programs, and corridor studies, as well as the Office of Federal Lands Highway's developed transportation plans and programs. Agencies should explore opportunities to leverage transportation funding to support access and transportation needs of FLMAs before transportation projects are programmed in the Transportation Improvement Program (TIP) and Statewide Transportation Improvement Program (STIP). Each State must consider the concerns of FLMAs that have jurisdiction over land within the boundaries of the State (23 CFR 450.208(a)(3)). MPOs must appropriately involve FLMAs in the development of the metropolitan transportation plan and the TIP (23 CFR 450.316(d)). Additionally, the Tribal Transportation Program, Federal Lands Access Program TIPs must be included in the STIP, directly or by reference, after FHWA approval in accordance with 23 U.S.C. 201(c) (23 CFR 450.218(e)).

North Florida TPO

The North Florida TPO will continue to pursue coordination with representatives from FLMAs in the transportation planning and project programming process on infrastructure and connectivity needs related to access routes and other public roads and transportation services that connect to Federal lands.

Planning and Environment Linkages (PEL)

FHWA Division and FTA regional offices should encourage State DOTs, MPOs and Public Transportation Agencies to implement PEL as part of the transportation planning and environmental review processes. The use of PEL is a collaborative and integrated approach to transportation decision making that considers environmental, community, and economic goals early in the transportation planning process, and uses the information, analysis, and products developed during

planning to inform the environmental review process. PEL leads to interagency relationship building among planning, resource, and regulatory agencies in the early stages of planning to inform and improve project delivery timeframes, including minimizing duplication and creating one cohesive flow of information. This results in transportation programs and projects that serve the community's transportation needs more effectively while avoiding and minimizing the impacts on human and natural resources.

North Florida TPO

The North Florida TPO participates in the FDOT Efficient Transportation Decision Making (ETDM) process. This is Florida's procedure for reviewing qualifying transportation projects to consider potential environmental effects in the Planning phase. This process provides stakeholders the opportunity for early input, involvement, and coordination. It provides for the early identification of potential project effects and informs the development of scopes for projects advancing to the Project Development and Environment (PD&E) phase. In addition, the North Florida TPO will identify PEL implementation practices as part of our upcoming LRTP 2050 update.

Data in Transportation Planning

To address the emerging topic areas of data sharing, needs, and analytics, FHWA Division and FTA regional offices should encourage State DOTs, MPOs, and providers of public transportation to incorporate data sharing and consideration into the transportation planning process, because data assets have value across multiple programs. Data sharing principles and data management can be used for a variety of issues, such as freight, bike and pedestrian planning, equity analyses, managing curb space, performance management, travel time reliability, connected and autonomous vehicles, mobility services, and safety. Developing and advancing data sharing principles allows for efficient use of resources and improved policy and decision making at the State, MPO, regional, and local levels for all parties.

North Florida TPO

The North Florida TPO continues to promote data sharing and open analysis through the promotion of our Integrated Data Exchange. Facilitated through our Smart North Florida (SNF) initiative, SNF hosts the Data Exchange that breaks down silos and brings easy access and transparency to the public. Sharing data makes it faster and easier to identify problems and potential solutions. Government agencies, non-profits, new and established businesses, entrepreneurs and citizens can all benefit from having better access to data about our region.

Florida Planning Emphasis Areas 2021

The Florida Department of Transportation Office of Policy Planning develops *Planning Emphasis Areas* on a two-year cycle in coordination with the development of Metropolitan Planning Organizations' respective unified planning work programs. Emphasis areas set planning priorities, support the Florida Transportation Plan, and give importance to topic areas which MPOs are encouraged to address as they develop their planning programs. Implementation of the seven goals of the Florida Transportation Plan requires embracing innovation; extensive collaboration across jurisdictions, modes and disciplines; an emphasis on customer service; data and performance feedback; and strategic investments for the efficient and effective allocation of resources.

Metropolitan Planning Organizations should consider the following four topics when updating their Unified Planning Work Plan.

Safety

The Florida Transportation Plan and the State's Strategic Highway Safety Plan place top priority on safety, with a state target of zero traffic fatalities and serious injuries. In addition to adopting safety targets, the MPOs must show how their Long Range Transportation Plan (LRTP) and priority projects in their Transportation Improvement Program (TIP) support progress toward those targets. The UPWP should consider enhancements to data analyses and community involvement to better inform the identification and prioritization of safety projects.

North Florida TPO

In November 2019 the North Florida TPO adopted Path Forward 2045, the regional Long Range Transportation Plan (LRTP). Both safety and security and related objectives, policies and performance measures are included in the plan and guided project prioritization. Concurrent with this effort the North Florida TPO also updated the Regional System Safety Plan. Federal safety performance measures and TPO adopted safety targets are addressed in both plans and in the related System Performance Plan. Together these plans will guide TPO decision making, particularly in developing the Annual List of Priority Projects and Transportation Improvement Program.

Equity

Executive Order 14008, Tackling the Climate Crisis at Home and Abroad, created the "Justice40 Initiative" that aims to deliver 40 percent of the overall benefits of relevant federal investments to disadvantaged communities. This initiative supports Executive Order 13985, Advancing Racial Equity and Support for Underserved Communities Through the Federal Government, outlines federal policy and defines equity as the consistent and systematic fair, just, and impartial treatment of individuals. The Florida Transportation Plan seeks transportation choices that improve accessibility and equity by including a key strategy to enhance affordable transportation, service, and information access options for all ages and abilities and throughout underserved communities. The MPOs are key to identifying and

implementing improvements based on data-driven project prioritization that considers not only impacts of transportation projects on a community, but also benefits of projects that can enhance opportunities for a community. The UPWP should address approaches to furthering transportation equity.

North Florida TPO

The North Florida TPO regularly coordinates with local jurisdictions and independent transportation authorities both within and outside the TPO planning area boundary. All local governments and authorities as well as other state and local agencies are represented on the Technical Advisory Committee. Baker, Flagler and Putnam County are non-voting members of the TPO Policy Board. The regional TRIP agency includes these counties, with voting representation on the agency board.

Resilience

With the passage of the FAST Act, resilience was introduced as a federal planning factor: "Improve the resilience and reliability of the transportation system and mitigate stormwater impacts of surface transportation." Resilience is defined as the ability to adapt to changing conditions and prepare for, withstand, and recover from disruption. These conditions can encompass a wide variety of environmental, technological, economic, or social impacts.

MPOs can address resilience within their planning processes by leveraging tools such as the FHWA Resilience and Transportation Planning Guide and the FDOT Quick Guide: Incorporating Resilience in the MPO LRTP. It should be noted that while these documents focus primarily on the development of MPO LRTPs and TIPs, addressing resilience should be a consideration within every planning document prepared by an MPO. MPOs should place a particular emphasis on coordination with agency partners responsible for natural disaster risk reduction, or who may be developing local resilience planning initiatives. Additionally, MPOs should consider the additional costs associated with reducing vulnerability of the existing transportation infrastructure. Proactive resiliency planning will help the MPO develop planning documents that are ultimately more realistic and cost-effective.

North Florida TPO

The North Florida TPO addressed resilience and storm water impacts of surface transportation in Path Forward 2045, adopted November 2019. Goal 7 specifically addressed this as follows:

GOAL 7: CREATE RELIABLE AND RESILIENT MULTIMODAL INFRASTRUCTURE

A reliable and resilient multimodal transportation infrastructure provides accessible and diverse transportation options that ensure mobility, system preservation, supports evacuation needs, and addresses social equity.

UPWP FOR FISCAL YEARS 2022/23 THROUGH 2023/24 - ADOPTED MAY 12, 2022 MOD#1 1/18/23 MOD #2 2/23/23 MOD #3 3/28/23 AMEND #1 5/11/23 AMEND #2 9/14/23 42

The objectives for reliable and resilient multimodal infrastructure are listed below.

- **OBJECTIVE 7.1:** Incorporate climate risk in project planning, system preservation and maintenance and determine appropriate measures to mitigate risk or repurpose threatened facilities.
- OBJECTIVE 7.2: Provide reliable mobility access and minimize impact of disruptions to regional mobility.
- **OBJECTIVE 7.3:** Support regional evacuation needs as reflected in municipal Emergency Management Plans.
- **OBJECTIVE 7.4:** Address social equity in adaptation/resilience strategy implementation.

Emerging Mobility

Advances in communication and automation technology result in new mobility options, ranging from automated and connected transport, electric vehicles, ridesharing, and micro-mobility, to flying cars and space travel. These changes may be disruptive and transformational, with impacts to safety, vehicle ownership, travel capacity, vehicle miles traveled, land-use, transportation design, future investment demands, supply chain logistics, economy, and the workforce. Implementation of all seven goals of the Florida Transportation Plan can be furthered through both the transformation of major corridors and hubs and the expansion of transportation infrastructure to embrace and support the adoption of emerging mobility.

The UPWP should recognize the important influence of emerging mobility on the multi-modal transportation system and include related planning studies, collaboration efforts, research, or other activities.

North Florida TPO

The North Florida TPO continues to advance partnerships and promote technology projects to enhance mobility through our partnership with SMART North Florida. Currently our tasks support the SMART St. Augustine Initiative to seek funding to support the planning and deployment of connected, autonomous, and informational technology to turn St. Augustine into one of the nation's smartest cities.

Organization and Management

UPWP FOR FISCAL YEARS 2022/23 THROUGH 2023/24 - ADOPTED MAY 12, 2022 MOD#1 1/18/23 MOD #2 2/23/23 MOD #3 3/28/23 AMEND #1 5/11/23 AMEND #2 9/14/23

The North Florida TPO is an independent regional body composed of elected officials and appointed representatives from the Cities of Jacksonville and St. Augustine, the Jacksonville Beaches, Clay, Nassau and St. Johns Counties and the following independent transportation authorities:

- Jacksonville Aviation Authority
- Jacksonville Port Authority
- Jacksonville Transportation Authority
- Nassau County Ocean Highway and Port Authority
- St. Johns County Airport Authority

The Florida Department of Transportation, District 2 Secretary is an advisor to the TPO Policy Board and the Commanding Officer of NAS Jacksonville and one representative each from Baker, Putnam and Flagler Counties are invited to serve as non-voting Board members.

The North Florida TPO is the primary agency responsible for transportation planning in Clay, Duval, Nassau and St. Johns Counties.

The TPO's offices are located at 980 North Jefferson Street, Jacksonville. All TPO meetings, except workshops and public meetings for the Long-Range Transportation Plan and special studies, are held at this location.

The TPO has an independent staff and is funded with grants from the Federal Highway Administration (FHWA), Federal Transit Administration, and the Florida Department of Transportation. Additional operating funds including the required local match for some grants is provided by a "local assessment "charged to each Member County and authority. As per an interlocal agreement this assessment cannot exceed \$1 per capita. The assessment is reviewed annually and can be increased or lowered with Board approval.

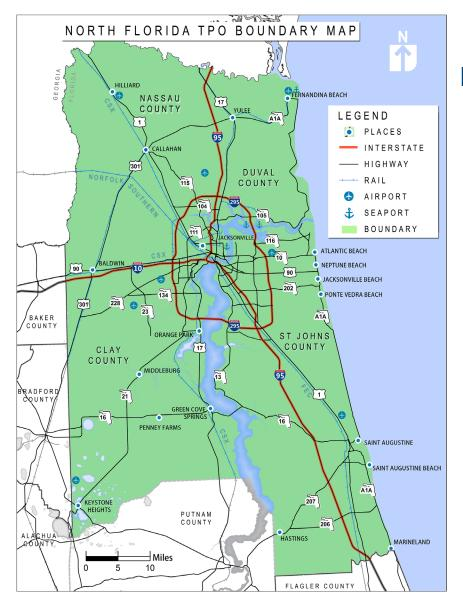


FIGURE 2 BOUNDARY MAP

Committees

Two committees advise the North Florida TPO. The **Technical Advisory Committee (TAC)** is composed of technical staff of local governments and authorities within the North Florida TPO planning area, primarily planners and engineers. The **Citizens Advisory Committee (CAC)** includes local citizens representing a broad cross section of geographical, social and economic interest. Each committee carries out its prescribed responsibilities at regularly scheduled meetings.

Planning Area Boundary and Board Apportionment

In October 2011, with the approval of Governor Rick Scott, the planning area boundary of the North Florida TPO was expanded to include all of Clay, Nassau and St. Johns Counties in addition to all of Duval County. In a July 9, 2013 letter Governor Rick Scott reaffirmed the TPO boundary and apportionment of Board Membership. The 2020 Census will be reviewed to re-evaluate apportionment of the TPO Board. It is anticipated to be completed in 2024, but dates are not finalized. The UPWP will be amended to include this effort if it falls within the UPWP fiscal years.

Figure 2 depicts the TPO boundary.

Unified Planning Work Program Participants

The following local agencies participate in the planning process of the North Florida TPO and with the exception of the Federal agencies are represented on one or more of the following committees: North Florida TPO Policy Board, CAC and TAC.

The local agencies are:

- City of Jacksonville Planning and Development Department
- City of Jacksonville Office of the Traffic Engineer, Department of Public Works
- City of Jacksonville, Environmental and Compliance Department, Environmental Quality Division
- City of Atlantic Beach
- City of Jacksonville Beach
- City of Neptune Beach
- Town of Baldwin
- JEA (electric-water-sewer utility for Jacksonville)
- Jacksonville Aviation Authority
- Jacksonville Port Authority
- Jacksonville Transportation Authority
- Clay County Planning Department
- Clay County Engineering Department
- Clay County Public Works Department
- City of Green Cove Springs
- Clay County Public Works Department
- Town of Orange Park
- City of Green Cove Springs
- Nassau County Growth Management Department
- Nassau County Engineering Services Department
- Nassau County Ocean Highway and Port Authority

- Northeast Florida Regional Council
- City of Fernandina Beach
- Town of Callahan
- St. Johns County Growth Management Services Department
- City of St. Augustine
- City of St. Augustine Beach
- St. Augustine-St. Johns County Airport Authority

The State agencies are:

• Florida Department of Transportation

The Federal agencies are:

- Federal Highway Administration
- Federal Transit Administration
- U.S. Environmental Protection Agency
- U.S. Navy

The TPO adopted a policy manual containing rules and bylaws for the Policy Board, CAC and TAC. The manual, entitled Rules of Procedure and Bylaws was last updated in April 2013. Updates to the TAC and CAC Bylaws are anticipated to be complete in April 2022. The TPO Bylaws were amended in November 2017 and are currently undergoing an update in 2022. Copies are available at the TPO office at 980 North Jefferson Street, Jacksonville 32209 and on the TPO website www.northfloridatpo.com.

The North Florida TPO maintains a Continuity of Operations Plan (COOP) to provide guidelines for the Board and staff to prepare for, respond during, and recover from a disruption in internal operations caused by natural or man-made events. This document was last updated on August 13, 2020.

Statewide and Metropolitan Planning Rules and Regulations (23 CFR 450) require metropolitan planning organizations to adopt a proactive public participation and intergovernmental consultation policy process that allows adequate opportunity for public officials and citizens to provide meaningful input when the TPO is

developing its plans and programs. The Public Involvement Plan (PIP) was adopted January 1994 and amended as follows: March 8, 2001; February 2007; December 2011 and April 2016. This plan was updated in April 2020. Copies of the plan are available at the TPO offices and on the TPO website <u>Home - North</u> <u>Florida TPO</u>.

Planning and Funding Agreements

In October 2011 Governor Rick Scott approved the North Florida TPO Boundary and Apportionment Plan expanding the TPO planning area boundary to include all of Clay, Duval, Nassau and St. Johns Counties. He reaffirmed this boundary and board membership apportionment in July 2013.

- Standard Interlocal Agreement: This agreement was updated to reflect the expanded TPO planning area boundary. It ensures eligibility to receive federal capital and operating assistance pursuant to 23 U.S.C. 134 and Section 3(a)(s), f(a), 5(g)(1) and 5(1) of the Urban Mass Transit Act of 1964, as amended [49 U.S.C. 1602(a)(2), and 1604(g)(1)], and to implement and ensure a *continuing, cooperative* and *comprehensive* transportation planning process that results in coordinated plans and programs consistent with the comprehensively planned development of the affected urbanized area in cooperation with the Florida Department of Transportation. The agreement was adopted in April 2012 and subsequently endorsed and recorded in each of the four counties.
- 2. <u>Metropolitan Planning Agreement:</u> New federal and state financial requirements required a new Metropolitan Planning Agreement and invoicing procedures for the pass-through of federal (FHWA) funds to the North Florida TPO to complete the metropolitan planning tasks to be carried out in the North Florida TPO area. This new Metropolitan Planning Agreement will be effective July 1, 2022 and is a two-year agreement, coinciding with the two-year cycle of the UPWP. The UPWP will serve as the Scope of Services for the agreement.
- Intergovernmental Coordination and Review and Public Transportation Coordinated Joint Participation Agreement: This agreement provides for coordination among the FDOT, the TPO and providers of public transportation including airport and seaport authorities; and provides a process through the Northeast Florida Regional Council for intergovernmental coordination and review, and to identify and resolve inconsistencies between proposed TPO plans and local government comprehensive plans should they arise. This agreement was approved April 14, 2016. ICAR agreement was reaffirmed on February 21, 2022.
- 4. <u>Transportation Regional Incentive Program (TRIP) Interlocal Agreement:</u> This agreement establishes the framework to create a regional transportation plan and designation of the TPO as the lead agency for coordinating the prioritization and submittal of TRIP eligible projects in Northeast Florida. The TRIP agency participants are Baker, Clay, Duval, Nassau, Putnam and St. Johns Counties. This agreement was approved April 10, 2014.

UPWP FOR FISCAL YEARS 2022/23 THROUGH 2023/24 - ADOPTED MAY 12, 2022 MOD#1 1/18/23 MOD #2 2/23/23 MOD #3 3/28/23 AMEND #1 5/11/23 AMEND #2 9/14/23 50

5. Joint Participation Agreement FTA 5305d: This agreement specifies how planning funds from the Federal Transit Administration are to be expended. Adopted April 5, 2019.

Unified Planning Work Program Development

Developing the UPWP is initiated by soliciting requests for studies. Members of the TPO Policy Board, Technical Advisory Committee and Citizens Advisory Committee are invited to submit their requests in January/February. Many study requests are approved by the local Boards of County Commissioners and forwarded to the TPO; others are submitted by other member organizations, agencies and citizens. The list of requested studies is then posted on the TPO website. For FY Fiscal Years 2022/23 and 2023/24, 31 requests were received. Staff then prepares and posts a draft UPWP to present to the Board and committees one month prior to the month of adoption. The UPWP is subject to review by the Citizens Advisory Committee and the Technical Advisory Committee prior to TPO Policy Board approval.

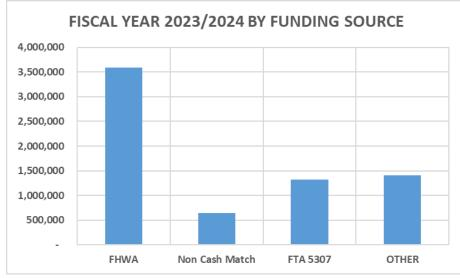
Projects in this UPWP are generally funded with federal, state and local funds. The graphs below summarize funding by source in each fiscal year.

FTA match requirements are 80 percent federal and a 20% soft match.

Section 120 of Title 23, U.S.C., permits a state to use certain toll revenue expenditures as a credit toward the no-federal matching share of all programs authorized by Title 23, (with the exception of Emergency Relief Programs) and for transit programs authorized by Chapter 53 of Title 49, U.S.C. This is in essence a "soft-match" provision that allows the federal share to be increased up to 100 percent to the extent credits are available. The "soft match" amount utilized to match FHWA funding in this UPWP is 18.07 percent of FHWA program funds for a total of \$752,350 in FY 2022/23 and \$513,968 in FY 2023/24.

The following federal statements and assurances are available in APPENDIX C: Debarment and Suspension Certification; Lobbying Certification for Grants, Loans, and Cooperative Agreements; Disadvantaged Business Enterprise Utilization; and Title VI/Nondiscrimination Assurance.





UPWP FOR FISCAL YEARS 2022/23 THROUGH 2023/24 - ADOPTED MAY 12, 2022 MOD#1 1/18/23 MOD #2 2/23/23 MOD #3 3/28/23 AMEND #1 5/11/23 AMEND #2 9/14/23

Task 1— Administration - TPO

UPWP FOR FISCAL YEARS 2022/23 THROUGH 2023/24 - ADOPTED MAY 12, 2022 MOD#1 1/18/23 MOD #2 2/23/23 MOD #3 3/28/23 AMEND #1 5/11/23 AMEND #2 9/14/23 5

53

Task 1 Administration - TPO

Purpose:

Tasks managing the transportation planning process on a continuing basis. These include program management, administration and development.

Previous Work Completed:

Prepare and distribute planning documents. Technical assistance and preparation of documents for the TPO Board and committees. Coordination with federal, state and local partners. Preparation of contracts, agreements and certification documents. Attendance at workshops and training.

Required Activities:	Required Activities:				
• 1.1 Program Administration					
•1.2 Annual Audit					
•1.3 Travel/Training					
•1.4 Unified Planning Work Program					
•1.5 General Consultant Services					
End Product	Completion Date				
Specific to Subtasks	Refer to Subtask Sheets				
Responsible Agency: North Florida TPO					

Task 1 Administration									
2023									
Funding Source		FHWA FFY 21 FTA 5305(d) Local							
Contract Number		G2890			G24	487			FY 2023 Total
Source Level	PL	SU	CMAQ	Total	Federal	Total	Local Assessments	Total	
MPO Budget Reference									
Lookup Name					2023 FFY 21 FTA	2023 FFY 21 FTA			
		2023 FHWA G2890	2023 FHWA G2890	2023 FHWA G2890	5305(d) G2487	5305(d) G2487	2023 Local (Local		
	2023 FHWA G2890 (PL)	(SU)	(CMAQ)	(Total)	(Federal)	(Total)	Assessments)	2023 Local (Total)	
Personnel (salary and benefits)	\$ 470,000	\$-	\$-	\$ 470,000	\$ 263,062	\$ 263,062	\$ 110,000	\$ 110,000	\$ 843,062
Consultant	\$ -	\$-	\$-	\$-	\$-	\$-	\$ 20,000	\$ 20,000	\$ 20,000
Travel	\$ -	\$-	\$-	\$-	\$-	\$-	\$ 25,000	\$ 25,000	\$ 25,000
Direct Expenses	\$ 242,600	\$-	\$-	\$ 242,600	\$-	\$-	\$ 143,263	\$ 143,263	\$ 385,863
Indirect Expenses	\$ -	\$-	\$-	\$-	\$-	\$-	\$ -	\$-	\$ -
Supplies	\$-	\$-	\$ -	\$-	\$-	\$-	\$-	\$ -	\$ -
Equipment	\$-	\$-	\$ -	\$-	\$-	\$-	\$-	\$ -	\$ -
2023 Totals	\$ 712,600	\$-	\$-	\$ 712,600	\$ 263,062	\$ 263,062	\$ 298,263	\$ 298,263	\$ 1,273,925

Task 1 Administration													
2024													
Funding Source		FHWA Local											
Contract Number		G2890						FY	2024 Total				
Source Level		PL		SU		CMAQ		Total	Lo	cal Assessments	Total		
Personnel (salary and benefits)	\$	700,000	\$	-	\$	-	\$	700,000	\$	110,000	\$ 110,000	\$	810,000
Consultant	\$	135,598	\$	135,964	\$	9,694	\$	281,256	\$	20,000	\$ 20,000	\$	301,256
Travel	\$	-	\$	-	\$	-	\$	-	\$	25,000	\$ 25,000	\$	25,000
Direct Expenses	\$	170,000	\$	-	\$	-	\$	170,000	\$	118,000	\$ 118,000	\$	288,000
Indirect Expenses	\$	-	\$	-	\$	-	\$	-	\$	-	\$ -	\$	-
Supplies	\$	-	\$	-	\$	-	\$	-	\$	-	\$ -	\$	-
Equipment	\$	-	\$	-	\$	-	\$	-	\$	-	\$ -	\$	-
2024 Totals	\$	1,005,598	\$	135,964	\$	9,694	\$	1,151,256	\$	273,000	\$ 273,000	\$	1,424,256

Task 1.1–Program Administration- TPO

Responsible Agency

North Florida Transportation Planning Organization

Purpose

To manage the day to day operations of the agency and carry out the continuous, cooperative and comprehensive planning process for the metropolitan planning area.

Previous Work

Prepare and distribute planning documents. Technical assistance and preparation of documents for the TPO Board and committees. Coordination with federal, state and local partners. Preparation of contracts, agreements and certification documents. Attendance at workshops and training.

Required Activities

- Technical assistance and staff support to TPO Policy Board and Committees
- Prepare and distribute TPO materials (agenda packages, meeting minutes, resolutions, plans and documents)
- Coordination with partner agencies including FDOT and staff support for joint meetings
- Prepare and participate in annual Joint State TPO Certification and quadrennial TMA Certification
- Prepare and submit progress reports and invoices
- Review and update agreement and TPO administrative documents
- Maintain financial records
- Regular update of the North Florida TPO's Continuity of Operations Plan (COOP)
- TPO Staff and Board member travel and participation at general trainings, conferences and meetings including MPOAC and Model Task Force
- Selecting and managing consultant support

Task 1.1–Program Administration- TPO

Required Activities, Continued

- Purchase office supplies, postage and equipment
- Required Activities
- Legal services
- New member training, educational workshops and events
- Personnel Administration
- Administration and ITS Support Services Agreement

Milestones/End Product/Target Dates

- Monthly meetings of the TPO board and committees with the exception of January and July
- Annual Joint State-TPO Certification with submission in May 2023 and 2024
- Sound fiscal practices including monthly invoicing and progress reports
- Participate in MPOAC and Model Task Force Meetings (travel funded by Task 1.3
- Ongoing maintenance of financial records
- Training for board and committee members provided as needed
- Acquire legal services when needed

Task 1.1–Program Administration- TPO

Fiscal Year 2022/23								
		_	<u>Carryfor</u>	ward FY 21/22 5305(<u>d)</u>	_	_	
		<u>PL</u>	<u>Federal (80%)</u>	<u>Soft Match (20%)</u>	<u>Total</u>	<u>Local</u>	<u>Total</u>	
Personnel Service	S	450,000	263,062	65,766	328,828	80,000	858,828	
Consultant Service	es	-	-	-	-	-	-	
Direct Services		-	-	-	-	-	-	
A	dministrative/IT Support	30,000	-	-	-	-	30,000	
A	dvertising	2,600	-	-	-	5,000	7,600	
В	uilding Expenses	50,000	-	-	-	5,000	55,000	
E	quipment	-	-	-	-	25,000	25,000	
E	quipment Rental	50,000	-	-	-	10,000	60,000	
Ir	nsurance	30,000	-	-	-	10,000	40,000	
Le	egal Services	-	-	-	-	50,000	50,000	
N	leetings	-	-	-	-	10,000	10,000	
N	1emberships	-	-	-	-	10,000	10,000	
0	Office Supplies	30,000	-	-	-	5,263	35,263	
P	ayroll Processing	10,000	-	-	-	-	10,000	
Р	rinting/Copying	5,000	-	-	-	3,000	8,000	
S	oftware Maintenance	30,000	-	-	-	10,000	40,000	
Т	elephone	5,000	-	-	-	-	5,000	
Т	otal Direct Expenses	263,600	-	-	-	143,263	385,863	
Grand Total		\$692,600	\$263,062	\$65,766	\$328,828	\$223,263	\$1,244,691	

Task 1.1 Program Administration

UPWP FOR FISCAL YEARS 2022/23 THROUGH 2023/24 - ADOPTED MAY 12, 2022 MOD#1 1/18/23 MOD #2 2/23/23 MOD #3 3/28/23 AMEND #1 5/11/23 AMEND #2 9/14/23

Task 1.1 Program Administration

Fiscal Year 2023/24

		<u>PL</u>	<u>Local</u>	<u>Total</u>
Personnel Services		650,000	80,000	730,000
Consultant Services		-	-	-
Direct Services				
	Administrative/IT Support	30,000	-	30,000
	Advertising	10,000	5,000	15,000
	Building Expenses	30,000	5,000	35,000
	Equipment	-	25,000	25,000
	Equipment Rental	30,000	-	30,000
	Insurance	30,000	-	30,000
	Legal Services	-	50,000	50,000
	Meetings	-	10,000	10,000
	Memberships	-	10,000	10,000
	Office Supplies	10,000	-	10,000
	Payroll Processing	10,000	-	10,000
	Printing/Copying	5,000	3,000	8,000
	Software Maintenance	10,000	10,000	20,000
	Telephone	5,000	-	5,000
	Total Direct Expenses	170,000	118,000	288,000
Grand Total		\$820,000	\$198,000	\$1,018,000

Task 1.2-Annual Audit

Responsible Agency

North Florida Transportation Planning Organization. This subtask is anticipated to be completed through the use of a consultant.

Purpose

To provide an annual audit of the North Florida TPO to demonstrate compliance with federal and state regulations regarding the management and expenditure of FHWA (PL), FTA 5306(d) and FDOT funds.

Previous Work

Annual Audit competed in December 2021.

Required Activities

- A qualified auditor will be employed to perform the audit in accordance with the minimum schedule.
- The audit will meet Federal Management Regulations and comply with the Budget Super Circular requirements.
- Present the audit to the Finance Committee of the TPO Board.

Milestones/End Product/Target Dates

- Following closeout of the fiscal year the Chief Financial Officer will forward all relevant financial documents to the auditor
- Draft audit prepared by the auditor and forwarded to the Chief Financial Officer and Executive Director for review and comment
- Audit presented to the Finance Committee by the end of calendar year 2023, 2024

Task 1.2 Annual Audit

Fiscal Year 2022/23

		_
	<u>Local</u>	<u>Total</u>
Personnel Services	5,000	5,000
Consultant Services	20,000	20,000
Direct Services	-	-
Grand Total	\$25,000	\$25,000

Task 1.2 Annual Audit

Fiscal Year 2023/24

	Local	<u>Total</u>
Personnel Services	5,000	5,000
Consultant Services	20,000	20,000
Direct Services	-	-
Grand Total	\$25,000	\$25,000

Task 1.3-Travel/Training

Responsible Agency

North Florida Transportation Planning Organization

Purpose

To insure staff remains up-to-date with state and federal planning regulations, planning tools and procedures by attending workshops, training, seminars, conferences and taking college courses. This task is funded entirely with local funds.

Previous Work

Travel to regular meetings of the Florida Metropolitan Planning Advisory Council (MPOAC), the annual meeting of the Association of Metropolitan of Metropolitan Planning Organizations (AMPO), the Annual Conference of the Florida Commission for the Transportation Disadvantaged, FDOT statewide meetings and training, FHWA and FTA training and other pertinent meetings, training and conferences.

Required Activities

- Travel to MPOAC meetings
- Member travel to MPOAC meetings and MPOAC Institute (elected officials training)
- Travel to other related conferences, seminars, workshops and training including the Annual Conference of the Association of Metropolitan Planning Organizations (AMPO), FDOT statewide meetings and trainings, FHWA and FTA training.

Milestones/End Products/Target Dates

- Regular attendance at MPOAC Meetings
- Participation in the MPOAC Institute by 2 Board members annually
- Annual attendance of the AMPO Conferences
- Annual attendance of the TD Conferences

Task 1.3-Travel/Training

Milestones/End Products/Target Dates (continued)

- Annual attendance of the Florida Model Task Force Meeting
- Other meetings, trainings and conferences

Task 1.3 Travel/Training

Fiscal Year 2022/23

	<u>Local</u>	<u>Total</u>
Personnel Services	25,000	25,000
Consultant Services	-	-
Direct Services		
Employee Travel	15,000	15,000
Board Member Travel	10,000	10,000
Total Direct Expenses	25,000	25,000
Grand Total	\$50,000	\$50,000

Task 1.3 Travel/Training Fiscal Year 2023/24

	<u>Local</u>	<u>Total</u>
Personnel Services	25,000	25,000
Consultant Services	-	-
Direct Services		
Employee Travel	15,000	15,000
Board Member Travel	10,000	10,000
Total Direct Expenses	25,000	25,000
Grand Total	\$50,000	\$50,000

UPWP FOR FISCAL YEARS 2022/23 THROUGH 2023/24 - ADOPTED MAY 12, 2022 MOD#1 1/18/23 MOD #2 2/23/23 MOD #3 3/28/23 AMEND #1 5/11/23 AMEND #2 9/14/23

Task 1.4-Unified Planning Work Program

Responsible Agency

North Florida Transportation Planning Organization

Purpose

To develop the Unified Planning Work Program (UPWP) and amend as needed.

Previous Work

Unified Planning Work Program for Fiscal Year 2020/21 through 2021/22

Required Activities

- Coordinate with JTA to update tasks
- Solicit new tasks from member agencies, board and committee members and the public
- Review and incorporate state and federal emphasis areas
- Hold a public meeting prior to adoption
- Update metropolitan planning agreement

Milestones/End Products/Target Dates

- Request studies from cities, counties and the general public, December 2022, 2023
- Prepare list of requested studies for presentation to the Board and Committees in February 2022, 2023
- Draft UPWP, April 2023 for presentation to the Board and Committees for adoption in May or June 2023
- Draft UPWP, March 15, 2024, draft for presentation to Board and Committees in April for adoption in May or June 2024
- Update of the Metropolitan Planning Agreement, action concurrent with adoption of the UPWP in 2023 and 2024
- Transmission of the adopted documents to FDOT subsequent to adoption
- Public meeting in May concurrent with the meeting for the TIP

66

Task 1.4 Unified Planning Work Program

Fiscal Year 2022/23

	<u>PL</u>	<u>Total</u>
Personnel Services	20,000	20,000
Consultant Services	-	-
Direct Services	-	-
Grand Total	\$20,000	\$20,000

Task 1.4 Unified Planning Work Program

Fiscal Year 2023/24

	<u>PL</u>	<u>Total</u>
Personnel Services	50,000	50,000
Consultant Services	-	-
Direct Services	-	-
Grand Total	\$50,000	\$50,000

Task 1.5-General Consultant Services

Responsible Agency

North Florida Transportation Planning Organization. This subtask is anticipated to be completed through the use of a North Florida TPO general consultant.

Purpose

Provide technical planning services, as needed, to supplement the efforts of the North Florida TPO staff. Funding is maintained in this task to allow the North Florida TPO to respond to unanticipated study requests and to supplement staff efforts when needed. All work is by work task order.

Previous Work

The TPO circulated a Request for Proposal (RFP) in the first quarter of 2021 for General Consultant Services, completing the procurement process in July 2021 with the selection of Atkins, England Thims & Miller, Kimley Horn and Tindale Oliver. This are annual contracts with 4 renewals.

Required Activities

Supplemental planning services by work task order.

Milestones/End Products/Target Dates

• Work task orders as needed in Fiscal Years 2022/23 and 2023/24 with completion by the end of the fiscal year. Any funding remaining will be deobligated.

Task 1.5 General Consultant Services Fiscal Year 2023/24

	PL	<u>SU</u>	<u>CM</u>	<u>Total</u>		
Deveenand Comvises	<u></u>					
Personnel Services	-	-		-		
Consultant Services	135,598	135,964	9,694	281,256		
Direct Services	-	-		-		
Grand Total	\$135,598	\$135,964	\$9,694	\$281,256		

Task 2—Data Collection - TPO

UPWP FOR FISCAL YEARS 2022/23 THROUGH 2023/24 - ADOPTED MAY 12, 2022 MOD#1 1/18/23 MOD #2 2/23/23 MOD #3 3/28/23 AMEND #1 5/11/23 AMEND #2 9/14/23 70

Task 2 Data Collection - TPO	
Purpose:	
Tasks monitoring area travel characteristics and other factors affecting t	ravel.
Previous Work Completed:	
2016/17 Smart Region Master Plan, 2017/2018 Integrated Data Exchang System, 2019/20 Mobility for the Underserved, 2019/20 2045 Long Rang	
Required Activities:	
•2.1—Data Analytic Platforms Update	
End Product	Completion Date
Specific to Subtasks	Refer to Subtask Sheets
Responsible Agency	y: North Florida TPO

Task 2 Data Collection													
2023													
Funding Source		FHWA						FFY 21 FT					
Contract Number	G2890					G2487				FY 2023 Total			
Source Level		PL	SU			Total	Federal			Total			
Personnel (salary and benefits)	\$	-	\$	-	\$	-	\$	-	\$	-	\$	-	
Consultant	\$	51,400	\$	200,000	\$	251,400	\$	11,464	\$	11,464	\$	262,864	
Travel	\$	-	\$	-	\$	-	\$	-	\$	-	\$	-	
Direct Expenses	\$	-	\$	-	\$	-	\$	-	\$	-	\$	-	
Indirect Expenses	\$	-	\$	-	\$	-	\$	-	\$	-	\$	-	
Supplies	\$	-	\$	-	\$	-	\$	-	\$	-	\$	-	
Equipment	\$	-	\$	-	\$	-	\$	-	\$	-	\$	-	
2023 Totals	\$	51,400	\$	200,000	\$	251,400	\$	11,464	\$	11,464	\$	262,864	
	2024												
Funding Source	FHWA												
Contract Number	G2890										FY 2024 Total		
Source Level		PL		SU		Total				Total			
Personnel (salary and benefits)	\$	-	\$	-	\$	-	\$	-	\$	-	\$	-	
Consultant	\$	100,000	\$	200,000	\$	300,000	\$	-	\$	-	\$	300,000	
Travel	\$	-	\$	-	\$	-	\$	-	\$	-	\$	-	
Direct Expenses	\$	-	\$	-	\$	-	\$	-	\$	-	\$	-	
Indirect Expenses	\$	-	\$	-	\$	-	\$	-	\$	-	\$	-	
Supplies	\$	-	\$	-	\$	-	\$	-	\$	-	\$	-	
Equipment	\$	-	\$	-	\$	-	\$	-	\$	-	\$	-	
2024 Totals	\$	100,000	\$	200,000	\$	300,000	\$	-	\$	-	\$	300,000	

UPWP FOR FISCAL YEARS 2022/23 THROUGH 2023/24 - ADOPTED MAY 12, 2022 MOD#1 1/18/23 MOD #2 2/23/23 MOD #3 3/28/23 AMEND #1 5/11/23 AMEND #2 9/14/23

Task 2.1-Data Analytic Platforms Update - TPO

Responsible Agency

North Florida Transportation Planning Organization. This subtask is anticipated to be completed through the use of a North Florida TPO general consultant.

Purpose

To update and enhance transportation planning data analytics tool maintained by the TPO to assist in planning tools and regional collaboration. All work activities will be by work task order.

Previous Work

As part of the following prior projects, data analytics, sharing and collaboration tools were developed and enhanced.

- 2016/17 Smart Region Master Plan
- 2017/2018 Integrated Data Exchange
- 2018/19 Congestion Management Process
- 2019/20 Project Inventory System
- 2019/20 Mobility for the Underserved
- 2019/20 2045 Long Range Transportation Plan

Required Activities

Could include the following:

- Add new data sources that may include
 - Census Data
 - Florida Geographic Data Library System data
 - Project studies
 - Annual traffic data reports
 - Annual safety data

Task 2.1-Data Analytic Platforms Update, Continued

Required Activities, Continued

- Pavement management systems on non-state roads for local agencies
- Transit data provided by JTA
- Real-time TSM&O data
- Data from Transportation Network Companies such as Uber and Lyft
- Develop or enhance specific use cases that may include:
 - Congestion Management Process Annual Mobility Report
 - Mobility for the Underserved
 - Smart St. Augustine
 - Smart Parking in the Jacksonville Beaches
 - Support for studies and project development activities

- Ongoing data collection and addition of new data sources
- Ongoing maintenance and update of the CMS dashboard including the addition of predictive analytics where appropriate and when sufficient data is available
- Annually update traffic count data
- Annually update performance data for FHWA performance measures/targets
- Annually update project inventory tool and TIP tools

Task 2.1 Data Analytics Fiscal Year 2022/23

	Carryforward FY 21/22 5305(d)							
	<u>PL</u>	<u>SU</u>	<u>Federal (80%)</u>	<u>Soft Match (20%)</u>	<u>Total</u>	<u>Total</u>		
Personnel Services	-	-	-	-	-	-		
Consultant Services	51,400	200,000	11,464	2,866	14,330	265,730		
Direct Services	-	-	-	-	-	-		
Grand Total	\$51,400	\$200,000	\$11,464	\$2,866	\$14,330	\$265,730		

Task 2.1 Data Analytics Fiscal Year 2023/24

		<u>PL</u>	<u>su</u>	<u>Total</u>
Personnel Services		-	-	-
Consultant Services		100,000	200,000	300,000
Direct Services		-	-	-
	Grand Total	\$100,000	\$200,000	\$300,000

Task 3—Transportation Improvement Program - TPO

Task 3 Transportation Improvement Program - TPO						
Purpose:						
Tasks related to developing the Transportation Improvement Program (TI	Р).					
Previous Work Completed:						
Developed the FY 2021/22 through 2025/26 Transportation Improvement Annual List of Priority Projects.	Developed the FY 2021/22 through 2025/26 Transportation Improvement Program (TIP) adopted September 13, 2021. Developed the 2022 Annual List of Priority Projects.					
Required Activities:						
 •3.1 Transportation Improvement Program •3.2 Annual List of Priority Projects 						
End Product	Completion Date					
Specific to Subtasks	Refer to Subtask Sheets					
Responsible Agency: North Florida TPO						

		Task	3 TIP		
		20	23		
Funding Source	FH	WA	FFY 21 FT	A 5305(d)	
Contract Number	G2	890	G24	487	FY 2023 Total
Source Level	PL	Total	Federal	Total	
MPO Budget Refere	ence				
Lookup Name			2023 FFY 21 FTA	2023 FFY 21 FTA	
	2023 FHWA G2890	2023 FHWA G2890	5305(d) G2487	5305(d) G2487	
	(PL)	(Total)	(Federal)	(Total)	
Personnel (salary		ſ		ſ	
and benefits)	\$ 35,000	\$ 35,000	\$ 12,831	\$ 12,831	\$ 47,831
Consultant	\$-	\$-	\$-	\$ -	\$ -
Travel	\$-	\$-	\$-	\$-	\$ -
Direct Expenses	\$ 14,600	\$ 14,600	\$-	\$-	\$ 14,600
Indirect Expenses	\$-	\$-	\$-	\$-	\$-
Supplies	\$-	\$-	\$-	\$-	\$-
Equipment	\$-	\$-	\$-	\$-	\$-
2023 Totals	\$ 49,600	\$ 49,600	\$ 12,831	\$ 12,831	\$ 62,431
		20	24		
Funding Source	FH	WA			
Contract Number	G2	890		FY 2024 Total	
Source Level	PL	Total		Total	
MPO Budget Refere	ence				
Lookup Name	2024 FHWA G2890	2024 FHWA G2890			
	(PL)	(Total)		2024 (Total)	
Personnel (salary		[[
and benefits)	\$ 50,000	\$ 50,000	\$-	\$-	\$ 50,000
Consultant	\$ -	\$-	\$-	\$-	\$-
Travel	\$ -	\$-	\$-	\$-	\$-
Direct Expenses	\$ 9,600	\$ 9,600	\$ -	\$-	\$ 9,600
Indirect Expenses	\$-	\$-	\$-	\$-	\$-
Supplies	\$ -	\$-	\$-	\$-	\$-
Equipment	\$ -	\$-	\$ -	\$-	\$-
2024 Totals	\$ 59,600	\$ 59,600	\$ -	\$ -	\$ 59,600

UPWP FOR FISCAL YEARS 2022/23 THROUGH 2023/24 - ADOPTED MAY 12, 2022 MOD#1 1/18/23 MOD #2 2/23/23 MOD #3 3/28/23 AMEND #1 5/11/23 AMEND #2 9/14/23

78

Task 3.1-Transportation Improvement Program - TPO

Responsible Agency

North Florida Transportation Planning Organization

Purpose

Develop a short-range multi-jurisdictional transportation improvement program to implement the adopted Long-Range Transportation Plan.

Previous Work

Developed the FY 2021/22 through 2025/26 Transportation Improvement Program (TIP) adopted September 13, 2021.

Required Activities

- Review projects proposed by local jurisdictions, member agencies and authorities and the Florida Department of Transportation (includes download of FDOT 5-Year Work Program)
- Review for consistency with Congestion Management Process and adopted Long Range Transportation Plan
- Incorporate performance measures/targets
- Coordinate with Data Transfer Solutions (consultant) to develop web-based TIP
- Present DRAFT document to local governments
- Public meeting

- Draft sections for the TIP for review by the TPO Board and Committees in April 2023 and April 2024
- Public presentations to local governments including county commissions and city councils, advisory committees and the public throughout the months of April and May

Task 3.1-Transportation Improvement Program - TPO

Milestones/End Products/Target Dates, continued

- Draft TIP presented to the TPO Board and Committees, May 2023 and May 2024
- Public meeting, May 2023 and May 2024
- Adoption June 2023 and June 2024 with transmittal to FDOT thereafter

Task 3.1 Transportation Improvement Program

Fiscal Year 2022/23

	Carryforward FY 21/22 5305(d)						
	<u>PL</u>	<u>Federal (80%)</u>	<u>Soft Match (20%)</u>	<u>Total</u>	<u>Total</u>		
Personnel Services	30,000	12,831	3,028	16,039	46,039		
Consultant Services	-	-	-	-	-		
Direct Services					-		
Software Maintenance	14,600	-	-	-	14,600		
Total Direct Expenses	14,600	-	-	-	14,600		
Grand Total	\$44,600	\$12,831	\$3,208	\$16,039	\$60,639		

Task 3.1 Transportation Improvement Program Fiscal Year 2023/24

	<u>PL</u>	<u>Total</u>
Personnel Services	45,000	45,000
Consultant Services	-	-
Direct Services		
Software Maintenance	9,600	9,600
Total Direct Expenses	9,600	9,600
Grand Total	\$54,600	\$54,600

Task 3.2-Annual List of Priority Projects - TPO

Responsible Agency

North Florida Transportation Planning Organization

Purpose

Establish project priorities to guide the Florida Department of Transportation (FDOT) in programming federal transportation funding in the new fifth year of the FDOT 5-Year Work Program.

Previous Work

2022 Annual List of Priority Projects

Required Activities

Coordinate with member local governments and authorities to identify and prioritize projects.

- Request priority projects from local governments and authorities in December 2022, 2023
- Present a draft List of Priority Projects to the TPO Board and Committees in February 2023, 2024
- Adopt the List of Priority Projects in March 2023, 2024 and transmit to FDOT

Task 3.2 Lists of Priority Projects

Fiscal Year 2022/23

	<u>PL</u>	<u>Total</u>
Personnel Services	5,000	5,000
Consultant Services	-	-
Direct Services	-	-
Grand Total	\$5,000	\$5,000

Task 3.2 Lists of Priority Projects

Fiscal Year 2023/24

	<u>PL</u>	<u>Total</u>
Personnel Services	5,000	5,000
Consultant Services	-	-
Direct Services	-	-
Grand Total	\$5,000	\$5,000

Task 4—Long Range Transportation Plan -TPO

UPWP FOR FISCAL YEARS 2022/23 THROUGH 2023/24 - ADOPTED MAY 12, 2022 MOD#1 1/18/23 MOD #2 2/23/23 MOD #3 3/28/23 AMEND #1 5/11/23 AMEND #2 9/14/23

84

Task 4 Long Range Transportation Plan - TPO

Purpose:

Tasks related to developing the Long Range Transportation Plan and maintaining the TPO's travel demand model.

Previous Work Completed:

GIS and Model updating and maintenance, establish performance targets, LRTP amendments and modification, efficient transportation decision making, LRTP Updates

Required Activities:

•4.1 Transportation Improvement Program	
 4.2 Establishing performance targets 	
 4.3 2045 LRTP Amendments and Modifications 	
 4.4 Efficient Transportation Decision Making 	
 4.5 2050 Long Range Transportation Plan Update 	
End Product	Completion Date
Specific to Subtasks	Refer to Subtask Sheets
Responsible A	gency: North Florida TPO
Пезропзыяс А	

					•	Task 4 LRTP								
	2023													
Funding Source				FH	WA					FFY 21 FT	A 5305(d)			
Contract Number				G2	890					G24	487			Y 2023 Total
Source Level		PL		SU		CMAQ		Total		Federal	T	otal		
MPO Budget Reference														
Lookup Name	023 FH	WA G2890 (PL	023 FHW	A G2890 (Sl	23 FI	HWA G2890 (CM/	23 I	FHWA G2890 (Tot	21 FT	FA 5305(d) G2487	21 FTA 5.	305(d) G248	7 (Ta	otal)
Personnel (salary and benefits)	\$	105,000	\$	15,000	\$	-	\$	120,000	\$	41,304	\$	41,304	\$	161,304
Consultant	\$	100,000	\$	1,000,000	\$	-	\$	1,100,000	\$	-	\$	-	\$	1,100,000
Travel	\$	-	\$	-	\$	-	\$	-	\$	-	\$	-	\$	-
Direct Expenses	\$	5,000	\$	-	\$	-	\$	5,000	\$	-	\$	-	\$	5,000
2023 Totals	\$	210,000	\$	1,015,000	\$	-	\$	1,225,000	\$	41,304	\$	41,304	\$	1,266,304
						2024								
Funding Source				FH	WA									
Contract Number				G2	890									Y 2024 Total
Source Level		PL		SU		CMAQ		Total			T	otal		
MPO Budget Reference														
Lookup Name	024 FH	24 FHWA G2890 (PL024 FHWA G2890 (SU24 FHWA G2890 (CM/24 FHWA G2890 (Tot 2024 (Total)												
Personnel (salary and benefits)	\$	125,000	\$	15,000	\$	-	\$	140,000	\$	-	\$	-	\$	140,000
Consultant	\$	50,000	\$	-	\$	-	\$	50,000	\$	-	\$	-	\$	50,000
Travel	\$	-	\$	-	\$	-	\$	-	\$	-	\$	-	\$	-
Direct Expenses	\$	5,000	\$	-	\$	-	\$	5,000	\$	-	\$	-	\$	5,000
2024 Totals	\$	180,000	\$	15,000	\$	-	\$	195,000	\$	-	\$	-	\$	195,000

Task 4.1-GIS Model Update/Maintenance - TPO

Responsible Agency

North Florida Transportation Planning Organization. This subtask is anticipated to be completed through the use of a North Florida TPO general consultant.

Purpose

Update and maintain a geographical information system (GIS) and travel demand modeling tools.

Previous Work

- The model including all socio-economic data, analysis years and data were updated for the 2045 Long Range Transportation Plan Update.
- CUBE code was cleaned to reduce run time.
- DAYSIM was modified to allow testing of AV and shared mobility scenarios.

Required Activities

- Frequent review and update of model networks and databases
- Develop maps as needed
- Technical support to model users
- Maintain/update model wiki page
- Provide training for model users
- Model update and enhancement

- Respond to questions from and assist model users as needed
- Develop a scope of work for model enhancements and execute a work task order for completion by June 2023, 2024
- Maintain and update the wiki page when changes following model enhancements

Task 4.1-GIS Model Update/Maintenance - TPO

Milestones/End Products/Target, continued

- Provide training for model users when needed, if consultant services are required a work task order will be issued for completion by June 2023/ June 2024
- Respond to request from staff and the public for GIS maps

Task 4.1 GIS/Model Update Maintenance

Fiscal Year 2022/23

		Carryforward FY 21/22 5305(d)						
		<u>PL</u>	<u>Federal (80%)</u>	Soft Match (20%)	<u>Total</u>	<u>Total</u>		
Personnel Service	es	100,000	41,304	10,326	51,630	151,630		
Consultant Servio	ces	100,000	-	-		100,000		
Direct Services								
	Software Maintenance	5,000	-	-	-	5,000		
	Total Direct Services	5,000	-	-	-	5,000		
Grand Total		\$205,000	\$41,304	\$10,326	\$51,630	\$256,630		

Task 4.1 GIS/Model Update Maintenance

Fiscal Year 2023/24

	<u>PL</u>	<u>Total</u>
Personnel Services	120,000	120,000
Consultant Services	50,000	50,000
Direct Services		
Software Maintenance	5,000	5,000
Total Direct Services	5,000	5,000
Grand Total	\$175,000	\$175,000

UPWP FOR FISCAL YEARS 2022/23 THROUGH 2023/24 - ADOPTED MAY 12, 2022 MOD#1 1/18/23 MOD #2 2/23/23 MOD #3 3/28/23 AMEND #1 5/11/23 AMEND #2 9/14/23

Task 4.2-Establishing Performance Targets - TPO

Responsible Agency

North Florida Transportation Planning Organization

Purpose

To adopt performance targets for safety, system performance, and bridge and pavement condition and update when required.

Previous Work

The North Florida TPO has adopted all required performance targets. Performance data is maintained in the CMS Database/Dashboard and reported each year in the Annual Mobility Report.

Required Activities

Coordinate with FDOT and transit agencies in target setting/updating. In FY 2022/23 the North Florida TPO will adopt Public Transit Agency Safety Plan (PTASP) targets.

- Adopt PTASP within 90 days of adoption of targets by the Jacksonville Transportation Authority, Sunshine Bus/St. Johns County and FDOT
- Update targets as needed

Task 4.2 Establishing Performance Targets

Fiscal Year 2022/23

Direct Services	 -	-
Personnel Services Consultant Services	5,000	5,000 -
	<u>-</u>	<u>Total</u>

Task 4.2 Establishing Performance Targets

Fiscal Year 2023/24

	<u>su</u>	<u>Total</u>
Personnel Services	5,000	5,000
Consultant Services	-	-
Direct Services	-	-
Grand Total	\$5,000	\$5,000

Task 4.3–2045 Long Range Transportation Plan Amendments and Modifications - TPO

Responsible Agency

North Florida Transportation Planning Organization

Purpose

The 2045 Long Range Transportation Plan was adopted November 14, 2019. The 2050 Long Range Transportation Plan will be adopted in 2024. No amendments are planned, but should the need arise all work will be billed to this task.

Previous Work

The 2045 Long Range Transportation Plan was adopted November 14, 2019.

Required Activities

Depending on the nature and timing of the amendment additional modeling may be required. The extent of public involvement will depend on the number of counties impacted by the proposed change.

Milestones/End Products/Target Dates

The North Florida TPO adopted Path Forward 2045 November 14, 2019. No amendments are anticipated in FY 2022/23 or 2024. The plan will only be amended if needed.

Task 4.3 2045 LRTP Plan Amendments and Modifications

Fiscal Year 2022/23

	<u>su</u>	<u>Total</u>
Personnel Services	10,000	- 10,000
Consultant Services	-	-
Direct Services	-	-
Grand Total	\$10,000	\$10,000

Task 4.3 2045 LRTP Plan Amendments and Modifications

Fiscal Year 2023/24

	<u>su</u>	<u>Total</u>
Personnel Services	10,000	10,000
Consultant Services	-	-
Direct Services	-	-
Grand Total	\$10,000	\$10,000

Task 4.4—Efficient Transportation Decision Making Process - TPO

Responsible Agency

North Florida Transportation Planning Organization

Purpose

To integrate FDOT's Efficient Transportation Decision Making Process (ETDM) in the North Florida TPO's transportation planning process.

Previous Work

Staff participated in the ETDM process.

Required Activities

Review and comment on potential socio-cultural effects of candidate transportation projects based on available information.

Milestones/End Products/Target Dates

Staff will comment on FDOT submissions as needed in FY 2022/23 and 2023/24

Task 4.4 Efficient Transportation Decision Making

Fiscal Year 2022/23

	<u>PL</u>	<u>Total</u>
Personnel Services	5,000	- 5,000
Consultant Services	-	-
Direct Services	-	-
Grand Total	\$5,000	\$5,000

Task 4.4 Efficient Transportation Decision Making

Fiscal Year 2023/24

	<u>PL</u>	<u>Total</u>
Personnel Services	5,000	5,000
Consultant Services	-	-
Direct Services	-	-
Grand Total	\$5,000	\$5,000

Task 4.5–2050 Long Range Transportation Plan Update - TPO

Responsible Agency

North Florida Transportation Planning Organization. This subtask is anticipated to be completed through the use of a North Florida TPO general consultant.

Purpose

Fulfillment of federal planning requirement to develop a performance based long range transportation plan (LRTP) with at least a 20 year planning horizon and update it every 5 years

Previous Work

Developed 2015 model base year socio-economic data and project scope for the 2045 LRTP..

Required Activities

- Update, validate and calibrate travel demand model
- Public involvement utilizing appropriate communications platforms
- Develop 2035 and 2050 needs and cost feasible plans
- Incorporate federal planning factors
- Incorporate performance measures and develop system performance report
- Address vehicle electrification and automation
- Consider resiliency of the transportation system

Milestones/End Products/Target Dates

Draft LRTP document in FY 2023/24. Final version will be complete in November 2024 as part of the FY 2024/25.

Task 4.5 2050 Long Range Transportation Plan Update

Fiscal Year 2022/23

	<u>SU</u>	<u>Total</u>
	-	
Personnel Services	-	-
Consultant Services	1,000,000	1,000,000
Direct Services	-	-
Grand Total	\$1,000,000	\$1,000,000

Task 5—Special Projects - TPO

UPWP FOR FISCAL YEARS 2022/23 THROUGH 2023/24 - ADOPTED MAY 12, 2022 MOD#1 1/18/23 MOD #2 2/23/23 MOD #3 3/28/23 AMEND #1 5/11/23 AMEND #2 9/14/23

Task 5 Special Projects - TPO

Purpose:

Studies to support airport, port, transit, corridor, and other special studies as needed.

Previous Work Completed:

Every year the TPO undertakes planning studies to support our member agencies. These studies are posted on our website at: https://northfloridatpo.com/planning/studies-initiatives

Required Activities:					
 5.1 Annual Mobility Report 	• 5.14 Strategic Safety Plan Update				
 5.2 SR 21/Highway 100 Traffic Study 	 5.15 SR 21/Highway 100 Traffic Study 				
 5.3 Regional Bike and Ped Study 	 5.16 Moncrief Road Corridor Study 				
 5.4 Regional Clean Fuels Master Plan 	 5.17 Keystone Heights Smart City Master Plan 				
 5.5 Rogero Rd Corridor Study 	 5.18 Smart St. Augustine Performance Measure Evaluation 				
 5.6 Sunbeam Rd Corridor Study 	 5.19 CR 210 Interchange Traffic Study 				
 5.7 Blue Zones Analysis 	 5.20 JAXPORT Terminal Optimization Study 				
• 5.8 SR 16 Corridor Study	 5.21 Amelia Island Trail Phase 5 – Feasibility Study 				
 5.9 Palm Valley Road Corridor Study 	 5.22 Orange Park Mobility Fee Plan Study 				
 5.10 SR 200 Corridor Study 	 5.23 Congestion Management Process Update 				
 5.11 Clay County Dirt Road Study 	• 5.24 Alignment Feasibility Study for the Southern Section of the Core-2-Coast Trail				
 5.12 Myrtle Ave Complete Streets Study 	• 5.25 Regional First/Last-Mile Pedestrian Safety Improvement for Transit Study				
• 5.13 SR13 Bike/Ped Gap Analysis, Future LOS					
Model and Implementation Strategy					
End Product	Completion Date				
Specific to Subtasks	Refer to Subtask Sheets				
Re	Responsible Agency: North Florida TPO				

99

Task 5 Special Projects							
			2023				
Funding Source		Fł	IWA		FFY 21 FT	A 5305(d)	
Contract Number		G	2890		G2	487	FY 2023 Total
Source Level	PL	SU	CMAQ	Total	Federal	Total	
Personnel (salary and benefits)	\$-	\$ -	\$-	\$-	\$ -	\$-	\$-
Consultant	\$ 1,293,870	\$ 76,130	\$-	\$ 1,370,000	\$ 20,588	\$ 20,588	\$ 1,390,588
Travel	\$ -	\$ -	\$-	\$-	\$-	\$-	\$-
Direct Expenses	\$-	\$ -	\$-	\$-	\$ -	\$-	\$-
Indirect Expenses	\$-	\$ -	\$-	\$-	\$ -	\$-	\$-
Supplies	\$-	\$ -	\$-	\$-	\$ -	\$-	\$-
Equipment	\$-	\$ -	\$-	\$-	\$ -	\$-	\$-
2023 Totals	\$ 1,293,870	\$ 76,130	\$-	\$ 1,370,000	\$ 20,588	\$ 20,588	\$ 1,390,588
			2024				
Funding Source		Fł	IWA				
Contract Number		G	2890				FY 2024 Total
Source Level	PL	SU	CMAQ	Total		Total	
Personnel (salary and benefits)	\$-	\$ -	\$-	\$-	\$-	\$-	\$-
Consultant	\$ 952,000	\$ 116,865	\$ 31,135	\$ 1,100,000	\$-	\$ -	\$ 1,100,000
Travel	\$-	\$-	\$ -	\$-	\$-	\$-	\$-
Direct Expenses	\$-	\$ -	\$-	\$-	\$ -	\$-	\$-
Indirect Expenses	\$-	\$ -	\$ -	\$-	\$ -	\$ -	\$-
Supplies	\$-	\$ -	\$ -	\$-	\$ -	\$ -	\$-
Equipment	\$-	\$ -	\$ -	\$-	\$ -	\$ -	\$-
2024 Totals	\$ 952,000	\$ 116,865	\$ 31,135	\$ 1,100,000	\$-	\$-	\$ 1,100,000

Task 5.1-Annual Mobility Report - TPO

Responsible Agency

North Florida Transportation Planning Organization This subtask is anticipated to be completed through the use of a North Florida TPO general consultant.

Purpose

To develop the TPO's Annual Mobility Report as part of the continuing congestion management process.

Previous Work

In FY 2018/19 the TPO did an extensive update of the Congestion Management Process and created a format for the Annual Mobility Report. In each subsequent year an Annual Mobility Report has been produced.

Required Activities

 Use FDOT's Mobility Performance Measures tool, BlueToad database and other relevant data to update the mobility performance status of key corridors in the region. Analyze vehicle probe data and other available data sources to assess reliability. Implement FAST Act performance measures adopted by FHWA for systems performance.

- Draft document for review March 2023, 2024
- Final document for publication and posting June 2023, 2024

Task 5.1 Annual Mobility Report

Fiscal Year 2022/23

		Carryforward FY 21/22 5305(d)				
	<u>PL</u>	<u>SU</u>	<u>Federal (80%)</u>	<u>Soft Match (20%)</u>	<u>Total</u>	<u>Total</u>
Personnel Services	-	-	-	-	-	-
Consultant Services	20,000	55,000	20,588	5,147	25,735	100,735
Direct Services	-	-	-	-	-	-
Grand Total	\$20,000	\$55,000	\$20,588	\$5,147	\$25,735	\$100,735

Task 5.1 Annual Mobility Report

Fiscal Year 2023/24

	<u>PL</u>	<u>SU</u>	<u>Total</u>
Personnel Services	-	-	-
Consultant Services	20,000	55,000	75,000
Direct Services	-	-	-
Grand Total	\$20,000	\$55,000	\$75,000

Task 5.2-SR 21/Highway 100 (Clay County) Traffic Study - TPO

Responsible Agency

North Florida Transportation Planning Organization. This subtask is anticipated to be completed through the use of a North Florida TPO general consultant.

Purpose

Identify and recommend potential safety/operational improvements within the SR 21/Hwy 100 intersection and surrounding corridor.

Previous Work

Traffic and safety studies have been done for other corridors in Clay County

Required Activities

- Review signals and recommend changes to improve conditions
- Review crash data and recommend safety improvements
- Recommend ITS improvements to improve traffic flow
- Community outreach

- Public outreach consistent with the Public Participation Plan, Fall 2022
- Draft document for review March 2023
- Final document for publication and posting June 2023

Task 5.2 SR 21/Highway 100 Traffic Study

Fiscal Year 2022/23

	<u>PL</u>	<u>su</u>	<u>Total</u>
Personnel Services	-	-	-
Consultant Services	90,000	5,000	95,000
Direct Services	-	-	-
Grand Total	\$90,000	\$5,000	\$95,000

UPWP FOR FISCAL YEARS 2022/23 THROUGH 2023/24 - ADOPTED MAY 12, 2022 MOD#1 1/18/23 MOD #2 2/23/23 MOD #3 3/28/23 AMEND #1 5/11/23 AMEND #2 9/14/23

Task 5.3-Regional Bike and Ped Study - TPO

Responsible Agency

North Florida Transportation Planning Organization. This subtask is anticipated to be completed through the use of a North Florida TPO general consultant.

Purpose

This work effort will develop a regional bicycle and pedestrian master plan to identify gaps and opportunities to connect sidewalks trails and bicycle facilities to promote complete streets projects throughout our region.

Previous Work

- 2019 Update to the Regional Greenways and Trails Master Plan
- A1A Complete Streets Corridor Study
- 14th Street Corridor Bicycle and Pedestrian Safety Study
- St Johns County Sidewalk Asset Strategy
- North Florida Pedestrian Safety Campaign
- Duval Schools Walkability Study

Required Activities

- Review and update the bicycle and pedestrian network considering the Regional Greenways and Trails Master plan
- One or more public participation activities in each county identifying current deficiencies and enhancements
- On-line survey
- Recommendations on bike/ped facilities to enhance the multi-modal experience of road users

- Public outreach consistent with the Public Participation Plan, Fall 2022
- Draft document for review March 2023
- Final document for publication and posting June 2023

Task 5.3 Regional Bike and Ped Study

Fiscal Year 2022/23

	<u>PL</u>	<u>Total</u>
Personnel Services	-	-
Consultant Services	150,000	150,000
Direct Services	-	-
Grand Total	\$150,000	\$150,000

UPWP FOR FISCAL YEARS 2022/23 THROUGH 2023/24 - ADOPTED MAY 12, 2022 MOD#1 1/18/23 MOD #2 2/23/23 MOD #3 3/28/23 AMEND #1 5/11/23 AMEND #2 9/14/23

Task 5.4 – Regional Clean Fuels Master Plan Master Plan - TPO

Responsible Agency

North Florida Transportation Planning Organization. This subtask is anticipated to be completed through the use of a North Florida TPO general consultant.

Purpose

This study will identify opportunities and develop transition plans for use of zero-, no- and low-emission alternative fuel vehicles (AFVs) in the region's public sector fleets, including supporting fueling infrastructure consistent with new federal guidance, programs and funding sources. With new infrastructure bill and guidance the master plan will reflect opportunities for alternative fuels, connected vehicles, electric vehicles and automated vehicles.

Previous Work

North Florida Alternative Fuels, Vehicles & Infrastructure Master Plan

Required Activities

- Research opportunities to apply for grant funding to deploy alternative fuel vehicles and infrastructure
- Align regional partners to competitively pursue opportunities
- Identify specific regional and local projects as candidate projects

- Public outreach consistent with the Public Participation Plan, Fall 2022
- Draft document for review March 2023
- Final document for publication and posting June 2023

Task 5.4 Regional Clean Fuels Master Plan

Fiscal Year 2022/23

	<u>PL</u>	<u>Total</u>
Personnel Services	-	-
Consultant Services	150,000	150,000
Direct Services	-	-
Grand Total	\$150,000	\$150,000

UPWP FOR FISCAL YEARS 2022/23 THROUGH 2023/24 - ADOPTED MAY 12, 2022 MOD#1 1/18/23 MOD #2 2/23/23 MOD #3 3/28/23 AMEND #1 5/11/23 AMEND #2 9/14/23

Task 5.5—Rogero Rd (Duval County) Corridor Study - TPO

Responsible Agency

North Florida Transportation Planning Organization. This subtask is anticipated to be completed through the use of a North Florida TPO general consultant.

Purpose

Using Targeted Road Improvements for Pedestrian Safety (TRIPS) guidelines developed by the City of Jacksonville, this study will identify improvements and conceptual designs to create a better and safer walking experience on Rogero Rd between Lone Star Rd & Shady Oak Dr.

Targeted Roadway Improvements for Pedestrian Safety (TRIPS)

Previous Work

The TPO has performed several corridor studies for the City of Jacksonville.

Required Activities

- Identify safety concerns/challenges
- Utilize the guidelines to design an active transportation friendly corridor
- Ongoing coordination with city staff in all activities including use of the guidelines and community participation
- Develop and promote an electronic survey to solicit public input consistent with the 2020 Public Participation Plan
- Develop a recommended schedule for implementation

- Public outreach consistent with the Public Participation Plan, Fall 2022
- Draft document for review March 2023
- Final document for publication and posting June 2023

Task 5.5 Rogero Rd Corridor Study

Fiscal Year 2022/23

		_
	<u>PL</u>	<u>Total</u>
Personnel Services	-	-
Consultant Services	95,000	95,000
Direct Services	-	-
Grand Total	\$95,000	\$95,000

Task 5.6-Sunbeam Rd (Duval County) Corridor Study - TPO

Responsible Agency

North Florida Transportation Planning Organization. This subtask is anticipated to be completed through the use of a North Florida TPO general consultant.

Purpose

Using Targeted Road Improvements for Pedestrian Safety (TRIPS) guidelines developed by the City of Jacksonville, this study will identify improvements and conceptual designs to create a better and safer walking experience on Sunbeam Rd.

Targeted Roadway Improvements for Pedestrian Safety (TRIPS)

Previous Work

The TPO has performed several corridor studies for the City of Jacksonville.

Required Activities

- Identify safety concerns/challenges
- Utilize the guidelines to design an active transportation friendly corridor
- Ongoing coordination with city staff in all activities including use of the guidelines and community participation
- Develop and promote an electronic survey to solicit public input consistent with the 2020 Public Participation Plan
- Develop a recommended schedule for implementation

- Public outreach consistent with the Public Participation Plan, Fall 2022
- Draft document for review March 2023
- Final document for publication and posting June 2023

Task 5.6 Sunbeam Rd Corridor Study

Fiscal Year 2022/23

			Carryforward FY 21/22 5305(d)			
	<u>PL</u>	<u>SU</u>	<u>Federal (80%)</u>	Soft Match (20%)	<u>Total</u>	<u>Total</u>
Personnel Services	-	-	-	-	-	-
Consultant Services	83,870	16,130	-	-	-	100,000
Direct Services	-	-	-	-	-	-
Grand Total	\$83,870	\$16,130	-	-	-	\$100,000

Task 5.7-Blue Zones Analysis - TPO

Responsible Agency

North Florida Transportation Planning Organization. This subtask is anticipated to be completed through the use of a North Florida TPO general consultant.

Purpose

This study will assess the potential tradeoffs between speed limits, safety and traffic flow specifically targeted in the at risk communities residing in downtown Jacksonville and Beaches communities.

Previous Work

The Blue Zones initiative studies the lifestyle characteristics that explain longevity, finding that these communities share traits relating to physical activity, having a sense of purpose, a healthy diet and (maybe most important) a sense of community. In the past year, Blue Zones interviewed 275 Jacksonville city leaders from 140 organizations, including governmental entities, nonprofits and the employers of more than 50,000 area residents. The Blue Zones team, made up of global experts in food systems, the built environment, tobacco and alcohol use, health equity, and happiness, will work with local experts and leaders to assess the highest priority needs and opportunities, as well as strengths and challenges.

Required Activities

- Identify safety concerns/challenges
- Develop and promote an electronic survey to solicit public input consistent with the 2020 Public Participation Plan
- Quantify safety costs (using the KABCO Injury Scale and Cost Assessments from the true breakdown of crashes on our facilities) of 6 lane facilities vs. 4 lane, and then what capacity the roads carry in a day.
- Report the findings in a draft and final report

- Public outreach consistent with the Public Participation Plan, Fall 2022
- Draft document for review March 2023
- Final document for publication and posting June 2023

Task 5.7 Blue Zones Analysis

Fiscal Year 2022/23

	<u>PL</u>	<u>Total</u>
Personnel Services	-	-
Consultant Services	25,000	25,000
Direct Services	-	-
Grand Total	\$25,000	\$25,000

Task 5.8 – SR 16 (Clay County) Corridor Study - TPO

Responsible Agency

North Florida Transportation Planning Organization. This subtask is anticipated to be completed through the use of a North Florida TPO general consultant.

Purpose

This study will look at potential access management, land use planning, major intersections, etc. to determine what steps can be taken to prevent deterioration of the operating performance of S.R. 16 from US 17 through Penney Farms to SR 21.

Previous Work

No previous studies for this corridor.

Required Activities

- Review crash history in the corridor
- Identify existing and proposed development in the corridor and address related access management issues
- Identify feasible strategies to improve the safety and performance of the corridor for all users
- Coordinate with the Clay County for public outreach
- Investigate the impact of the proposed (under construction) interchange with SR 23 (First Coast Expressway) on SR 16 travel patterns.

- Public outreach consistent with the Public Participation Plan, Fall 2022
- Draft document for review March 2023
- Final document for publication and posting June 2023

Task 5.8 SR 16 Corridor Study

Fiscal Year 2022/23

	<u>PL</u>	<u>Total</u>
Personnel Services	-	-
Consultant Services	100,000	100,000
Direct Services	-	-
Grand Total	\$100,000	\$100,000

Task 5.9 – Palm Valley Road (St Johns County) Corridor Study - TPO

Responsible Agency

North Florida Transportation Planning Organization. This subtask is anticipated to be completed through the use of a North Florida TPO general consultant.

Purpose

To recommend safety, access-management, and operational improvements for Palm Valley Road between Mickler Road and SR A1A. Previous Work

Previous Studies

No previous studies for this corridor

Required Activities

- Review crash history within the corridor limits
- Identify and analyze existing access-management issues
- Identify and analyze feasible strategies to improve the safety and performance of the corridor for all users
- Public outreach coordinated with St. Johns County

- Public outreach consistent with the Public Participation Plan, Fall 2022
- Draft document for review March 2023
- Final document for publication and posting June 2023

Task 5.9 Palm Valley Road Corridor Study

Fiscal Year 2022/23

	<u>PL</u>	<u>Total</u>
Personnel Services	-	-
Consultant Services	100,000	100,000
Direct Services	-	-
Grand Total	\$100,000	\$100,000

Task 5.10-SR 200 (Nassau County) Corridor Study - TPO

Responsible Agency

North Florida Transportation Planning Organization. This subtask is anticipated to be completed through the use of a North Florida TPO general consultant.

Purpose

To investigate different concepts and impacts of widening SR 200 from CR 107 (Old Nassauville Road) to Amelia Island Parkway from 4 lane to 6 lanes (2.8 miles) – Includes widening of Shave Bridge.

Previous Work

The North Florida TPO has conducted corridor studies in the past for Nassau County

Required Activities

- Analyze existing conditions
- Data collection
- Review crash data
- Investigate and summarize ROW and environmental impacts

- Public outreach consistent with the Public Participation Plan, Fall 2022
- Draft document for review March 2023
- Final document for publication and posting June 2023

Task 5.10 SR 200 Corridor Study

Fiscal Year 2022/23

	<u>PL</u>	<u>Total</u>
Personnel Services	-	-
Consultant Services	100,000	100,000
Direct Services	-	-
Grand Total	\$100,000	\$100,000

Task 5.11-Clay County Dirt Road Study - TPO

Responsible Agency

North Florida Transportation Planning Organization. This subtask is anticipated to be completed through the use of a North Florida TPO general consultant.

Purpose

The study will analyze Clay County's public dirt road network and create a strategic plan to prioritize dirt roadways that are feasible to pave.

Previous Work

None

Required Activities

- Take inventory of Clay County's dirt road network
- Develop quantitative metrics to evaluate the expected value of paving each dirt road
- Produce a strategic plan to prioritize roadways that are feasible to pave

- Public outreach consistent with the Public Participation Plan, Fall 2022
- Draft document for review March 2023
- Final document for publication and posting June 2023

Task 5.11 Clay County Dirt Road Study

Fiscal Year 2022/23

	<u>PL</u>	<u>Total</u>
Personnel Services	-	-
Consultant Services	75,000	75,000
Direct Services	-	-
Grand Total	\$75,000	\$75,000

Task 5.12-Myrtle Ave (Jacksonville) Complete Streets Study - TPO

Responsible Agency

North Florida Transportation Planning Organization. This subtask is anticipated to be completed through the use of a North Florida TPO general consultant.

Purpose

Determine the feasibility of bicycle facilities to provide the highest level of comfort for nonmotorized users of all ages and abilities for travel along Myrtle Ave from Kings Rd (N) to Forest St (S), including a safe and comfortable undercrossing beneath I-95. Deliverables will include a final report with schematics/mapping detailing each type and location of bicycle facility along the route, in coordination with FDOT.

Previous Work

Required Activities

- Review FDOT Complete Street Guidance and North Florida TPO Context Sensitive Streets Guidelines
- Review crash data for the corridor
- Identify feasible improvements
- Coordinate with the City of Jacksonville for public outreach

- Public outreach consistent with the Public Participation Plan, Fall 2022
- Draft document for review March 2023
- Final document for publication and posting June 2023

Task 5.12 Myrtle Ave Complete Streets Study

Fiscal Year 2022/23

	<u>PL</u>	<u>Total</u>
Personnel Services	-	-
Consultant Services	80,000	80,000
Direct Services	-	-
Grand Total	\$80,000	\$80,000

Task 5.13–SR13 Bike/Ped Gap Analysis, Future LOS Model and Implementation Strategy (St Johns County) - TPO

Responsible Agency

North Florida Transportation Planning Organization. This subtask is anticipated to be completed through the use of a North Florida TPO general consultant.

Purpose

SR13 north of SR16 is a mature neighborhood of St. Johns County. Development of Julington Creek neighborhoods and area schools has increased both vehicular traffic and local non-motorized traffic including group cycling. With the growing number of homes in River Town and areas near Race Track Road, as well as added or enhanced St. Johns County Parks, a review of SR13 LOS for motorized and non-motorized traffic will help to improve connectivity and livability.

Previous Work

None

Required Activities

- Data collection
- Model runs for current and future years for LOS analysis
- Recommendations to improve connectivity and LOS for motorized and non-motorized traffic

- Public outreach consistent with the Public Participation Plan, Fall 2022
- Draft document for review March 2023
- Final document for publication and posting June 2023

Task 5.13 SR13 Bike/Ped Gap Analysis, Future LOS Model and Implementation Strategy Fiscal Year 2022/23

	<u>PL</u>	<u>Total</u>	
Personnel Services	-	-	
Consultant Services	75,000	75,000	
Direct Services	-	-	
Grand Total	\$75,000	\$75,000	

Task 5.14-Strategic Safety Plan Update - TPO

Responsible Agency

North Florida Transportation Planning Organization. This subtask is anticipated to be completed through the use of a North Florida TPO general consultant.

Purpose

The Strategic Safety Plan Safety Plan will update the previous Regional Strategic Safety Plan completed in 2019. Using a data-driven process, the updated plan will identify safety conditions and needs within the region, provide a framework for addressing regional safety issues and be a resource to the region's 2050 Long Range Transportation Plan (LRTP). It is intended that the plan's crash analysis, survey results and suggested strategies guide priorities within the region to facilitate improved safety performance

Previous Work

- Regional System Safety Plan, 2019
- North Florida Pedestrian Safety Campaign, 2019

Required Activities

• Update crash data and analyze priority corridors and intersections for safety improvements

- Public outreach consistent with the Public Participation Plan, Fall 2022
- Draft document for review March 2023
- Final document for publication and posting June 2023

Task 5.14 Strategic Safety Plan Update

Fiscal Year 2022/23

	<u>PL</u>	<u>Total</u>
Personnel Services	-	-
Consultant Services	150,000	150,000
Direct Services	-	-
Grand Total	\$150,000	\$150,000

Task 5.15-Regional Freight Study - TPO

Responsible Agency

North Florida Transportation Planning Organization. This subtask is anticipated to be completed through the use of a North Florida TPO general consultant.

Purpose

To update the North Florida Freight Logistics and Intermodal Framework Plan with a focus on the impacts of e-commerce and home delivery, and the impacts of national emergencies on the supply chain.

Previous Work

- The North Florida Freight, Logistics and Intermodal Framework Plan, 2012
- Jacksonville Regional Distribution Center Study, 2018
- JAXPORT Origin-Destination Study, 2021

Required Activities

- Review previous freight studies
- Review 2045 Long Range Transportation Plan
- Review Florida Freight Mobility and Trade Plan
- Aggregate and analyze relevant freight data
- Convene a meeting of professionals in the freight industry including but not limited to representatives of JAXPORT, the Port of Fernandina, North Florida Regional Airport and Jacksonville International Airport and trucking, logistics and rail industries to serve as a Steering Committee.
- Coordinate with the FDOT District 2 Freight Coordinator
- Public outreach consistent with the Public Participation Plan

- Public outreach consistent with the Public Participation Plan, Fall 2023
- Draft document for review March 2024
- Final document for publication and posting June 2024

Task 5.15 Regional Freight Study Fiscal Year 2023/24

	<u>PL</u>	<u>su</u>	<u>Total</u>
Personnel Services	-	-	-
Consultant Services	107,000	43,000	150,000
Direct Services	-	-	-
Grand Total	\$107,000	\$43,000	\$150,000

Task 5.16-Moncrief Rd (Duval County) Corridor Study - TPO

Responsible Agency

North Florida Transportation Planning Organization. This subtask is anticipated to be completed through the use of a North Florida TPO general consultant.

Purpose

To recommend safety, access-management, and lighting improvements for Moncrief Road between 13th Street and US 1/Kings Rd.

Previous Work

No previous studies for this corridor

Required Activities

- Review crash history within the corridor limits
- Identify and analyze existing access-management issues
- Identify and analyze feasible strategies to improve the safety and performance of the corridor for all users
- Public outreach coordinated with the City of Jacksonville

- Public outreach consistent with the Public Participation Plan, Fall 2023
- Draft document for review March 2024
- Final document for publication and posting June 2024

Task 5.16 Moncrief Rd Corridor Study Fiscal Year 2023/24

	<u>PL</u>	<u>SU</u>	<u>Total</u>
Personnel Services	-	-	-
Consultant Services	75,000	-	75,000
Direct Services	-	-	-
Grand Total	\$75,000	\$0	\$75,000

Task 5.17-Keystone Heights (Clay County) SMART City Master Plan - TPO

Responsible Agency

North Florida Transportation Planning Organization. This subtask is anticipated to be completed through the use of a North Florida TPO general consultant.

Purpose

In 2017, the North Florida TPO completed a SMART Region Master Plan that included the identification of 33 strategies to advance the region in the areas of SMART mobility and infrastructure to achieve the goals of enhanced safety, mobility, reduced greenhouse gas emissions, economic development and providing ladders of opportunity. This task will identify specific strategies and technologies for the City of Keystone Heights to localize smart city initiatives.

Previous Work

• Smart Region Master Plan, 2017

Required Activities

- Agency coordination
- Feasibility assessments
- Oversee pilot and demonstration projects and project implementation

- Draft document for review March 2024
- Final document for publication and posting June 2024

Task 5.17 Keystone Heights SMART Region Master PlanFiscal Year 2023/24

	<u>PL</u>	<u>su</u>	<u>Total</u>
Personnel Services	-	-	-
Consultant Services	100,000	-	100,000
Direct Services	-	-	-
Grand Total	\$75,000	-	\$100,000

Task 5.18—Smart St. Augustine (St. Johns County) Performance Measure Evaluation - TPO

Responsible Agency

North Florida Transportation Planning Organization. This subtask is anticipated to be completed through the use of a North Florida TPO general consultant.

Purpose

This study will perform performance measure baselining and tracking to capture the impact of the Smart St. Augustine technology deployment on selected performance measures. The methods and techniques will be consistent with the performance measurement guidance for the RAISE discretionary grant program.

Previous Work

- Congestion Management Process Update, 2019
- Annual Mobility Report, 2019, 2020, 2021, 2022
- SMART St. Augustine Master Plan, 2019
- SMART Region Master Plan, 2017

Required Activities

- Coordinate the collection of baseline performance measure data for selected performance measures including bike/ped counts and travel times on key corridors
- Conduct field review if necessary to aid in performance measure data collection
- Coordinate with the City of St. Augustine, the FDOT, and the FHWA to ensure all reporting criteria are satisfied according to the performance measure guidance for the RAISE discretionary grant program
- Summarize the performance measure baseline measurements in a report consistent with FHWA reporting standards

- Draft document for review March 2024
- Final document for reporting to FHWA in May 2024

Task 5.18 Smart St. Augustine Performance Measure Evaluation <u>Fiscal Year 2023/24</u>

	<u>PL</u>	<u>SU</u>	<u>Total</u>
Personnel Services	-	-	-
Consultant Services	50,000	-	50,000
Direct Services	-	-	-
Grand Total	\$50,000	-	\$50,000

Task 5.19-CR 210 (St. Johns County) Interchange Traffic Study - TPO

Responsible Agency

North Florida Transportation Planning Organization. This subtask is anticipated to be completed through the use of a North Florida TPO general consultant.

Purpose

This is a traffic study at the CR 210/ I-95 interchange, specifically at median openings within the vicinity to see what improvements in level of service and general safety could be gained by modifying existing medians. The study will provide design and operational recommendations to improve safety and efficiency.

Previous Work

• Traffic and safety studies have been done for other corridors in St. Johns County

Required Activities

- Review operational data and traffic performance measure data
- Review crash data and recommend safety improvements
- Community outreach
- Recommend access management and design improvements to improve traffic flow and safety near the interchange

- Public outreach consistent with the Public Participation Plan, Fall 2023
- Draft document for review March 2024
- Final document for publication and posting June 2024

Task 5.19 CR 210 Interchange Traffic Study Fiscal Year 2023/24

	<u>PL</u>	<u>SU</u>	<u>CM</u>	<u>Total</u>
Personnel Services	-	-		-
Consultant Services	50,000	18,865	31,135	100,000
Direct Services	-	-		-
Grand Total	\$50,000	18,865	31,135	\$100,000

Task 5.20 – JAXPORT Terminal Optimization Study - TPO

Responsible Agency

North Florida Transportation Planning Organization. This subtask is anticipated to be completed through the use of a North Florida TPO general consultant.

Purpose

To provide an assessment and recommended advancement of transportation technologies and physical infrastructure to improve safety, efficiency, reduce emissions, enhance system performance, and maximize return on infrastructure investments.

Previous Work

- The North Florida Freight, Logistics and Intermodal Framework Plan, 2012
- Jacksonville Regional Distribution Center Study, 2018
- JAXPORT Origin-Destination Study, 2021

Required Activities

- Provide a review of technologies and strategies to achieve the following:
 - · Reduce commercial vehicle operators dwell time at the gate and on terminal roadway networks
 - Intelligent Transportation Systems (ITS), Gate Systems, Off port staging
 - Reduce emissions
 - Maximize port asset utilization (Sensors, IOT, Business Analytics)
 - Enhance terminal and cargo visibility (Sensors, IOT)
 - Maximize off-port Infrastructure
 - Intelligent Transportation Systems (ITS), Gate Systems, Off port staging, roadway improvements
- Coordinate with JAXPORT staff as well as the FDOT District 2 Freight Coordinator

- Draft document for review March 2024
- Final document for publication and posting June 2024

Task 5.20 JAXPORT Terminal Optimization Study Fiscal Year 2023/24

	<u>PL</u>	<u>su</u>	<u>Total</u>
Personnel Services	-	-	-
Consultant Services	100,000	-	100,000
Direct Services	-	-	-
Grand Total	\$100,000	-	\$100,000

Task 5.21 – Pedestrian & Bicycle Corridor Safety Studies (Nassau County) - TPO

Responsible Agency

North Florida Transportation Planning Organization. This subtask is anticipated to be completed through the use of a North Florida TPO general consultant.

Purpose

The study purpose is to conduct pedestrian and bicycle safety studies on Barnwell Road from SR 200 to Oyster Bay Drive and Pine Street from Henry Smith Road to CR 108. Both roadways are in Nassau County, FL. The TPO will work in partnership with the City of Yulee, Nassau County and the Florida Department of Transportation (FDOT) to provide countermeasures for implementation that may include traditional strategies such as constructing sidewalks or installing pedestrian signals as well as lower-cost improvements that are quicker to implement.

Previous Work

• Regional Bike and Pedestrian Study, 2023

Required Activities

- Coordinate with Nassau County staff to confirm project goals and objectives
- Perform data collection and field review
- Perform a safety field review
- Identify countermeasures and evaluate the impact of countermeasures
- Develop an implementation plan

- Public outreach consistent with the Public Participation Plan, Fall 2023
- Draft document for review March 2024
- Final document for publication and posting June 2024

Task 5.21 Pedestrian & Bicycle Corridor Safety Studies Fiscal Year 2023/24

	<u>PL</u>	<u>Total</u>
Personnel Services	-	-
Consultant Services	75,000	75,000
Direct Services	-	-
Grand Total	\$75,000	\$75,000

Task 5.22-Orange Park (Clay County) Mobility Fee Plan Study - TPO

Responsible Agency

North Florida Transportation Planning Organization. This subtask is anticipated to be completed through the use of a North Florida TPO general consultant.

Purpose

To perform an analysis of a proposed mobility plan and fee approach to help fund complete streets and multimodal transportation enhancements in Orange Park

Previous Work

No previous work

Required Activities

- Agency coordination
- Stakeholder and Public engagement
- Review of relevant studies and plans
- Deficiency analysis
- Mobility fee analysis and recommendations

- Public outreach consistent with the Public Participation Plan, Fall 2023
- Draft document for review March 2024
- Final document for publication and posting June 2024

Task 5.22 Orange Park Mobility Fee Plan Study Fiscal Year 2023/24

	<u>PL</u>	<u>SU</u>	<u>Total</u>
Personnel Services	-	-	-
Consultant Services	50,000	-	50,000
Direct Services	-	-	-
Grand Total	\$50,000	-	\$50,000

Task 5.23 – Congestion Management Process Update - TPO

Responsible Agency

North Florida Transportation Planning Organization. This subtask is anticipated to be completed through the use of a North Florida TPO general consultant.

Purpose

This work effort will update the congestion management process updated in 2019 to incorporate performance measures and targets required by Fixing America's Surface Transportation (FAST) Act and related FHWA and FTA implementing rules. This plan will be used to aid in developing the 2050 Long Range Transportation Plan Update

Previous Work

• The Congestion Management Process was updated in 2019

Required Activities

- Incorporate Federal performance measures and targets
- Update strategies for performance based planning

Milestones/End Products/Target Dates

- Draft document for review March 2024
- Final document for publication and posting June 2024

Task 5.23 Congestion Management Process Update <u>Fiscal Year 2023/24</u>

	<u>PL</u>	<u>SU</u>	<u>Total</u>
Personnel Services	-	-	-
Consultant Services	125,000	-	125,000
Direct Services	-	-	-
Grand Total	\$125,000	-	\$125,000

Task 5.24 – Alignment Feasibility Study for the Southern Section of the Core-2-Coast Trail (Duval County) - TPO

Responsible Agency

North Florida Transportation Planning Organization. This subtask is anticipated to be completed through the use of a North Florida TPO general consultant.

Purpose

This study will determine the most feasible alignment fora continuous shared-use path to extend from the Fuller Warren Bridge SUP to Neptune Beach, by analyzing existing, planned, and funded facilities, as well as the feasibility of SUPs within utility corridors. The SUP would provide safe, comfortable, and direct passage for bicyclists and pedestrians from downtown COJ to Neptune Beach.

Previous Work

- North Florida Regional Bicycle and Pedestrian Master Plan
- North Florida Regional Multi-Use Trail Master Plan

Required Activities

- Coordinate with staff in City of Jacksonville and beaches communities to identify potential alignments
- Develop preliminary cost estimate
- Coordinate with the City of Jacksonville and Beaches communities for public outreach

Milestones/End Products/Target Dates

- Public outreach consistent with the Public Participation Plan, Fall 2023
- Draft document for review March 2024
- Final document for publication and posting June 2024

Task 5.24 Alignment Feasibility Study for the Southern Section of the Core-2-Coast Trail Fiscal Year 2023/24

	<u>PL</u>	<u>SU</u>	<u>Total</u>
Personnel Services	-	-	-
Consultant Services	100,000	-	100,000
Direct Services	-	-	-
Grand Total	\$100,000	-	\$100,000

Task 5.25— Regional First/Last-Mile Pedestrian Safety Improvement for Transit Study- TPO

Responsible Agency

North Florida Transportation Planning Organization. This subtask is anticipated to be completed through the use of a North Florida TPO general consultant.

Purpose

This study will select 5-15 transit stations for full analysis of recommended pedestrian safety improvements within half-mile walksheds. Study will include list of recommended pedestrian safety improvements within 0.5-mile walkshed, OPCCs for safety improvements and potential increase in ridership (network analysis using GIS).

Previous Work

• North Florida Regional Bicycle and Pedestrian Master Plan

Required Activities

- Coordinate with staff at regional transit agencies to identify potential transit stations
- Develop list of recommended pedestrian safety improvements
- Develop opinions of probable construction costs
- Estimate increase in ridership

Milestones/End Products/Target Dates

- Draft document for review March 2024
- Final document for publication and posting June 2024

<u>Task 5.25— Regional First/Last-Mile Pedestrian Safety Improvement for Transit Study</u> <u>Fiscal Year 2023/24</u>

	<u>PL</u>	<u>su</u>	<u>Total</u>
Personnel Services	-	-	-
Consultant Services	100,000	-	100,000
Direct Services	-	-	-
Grand Total	\$100,000	-	\$100,000

Task 6—Public Involvement - TPO

Task 6 Public Involvement - TI	PO
--------------------------------	----

Purpose:

Tasks to support the TPO's ongoing public involvement activities

Previous Work Completed:

• Coordinated half-day first annual Safe Streets Summit with about 150 attendees and speakers from around the country.

• Coordinated varied advertising and advertorial opportunities in such publications as the Jacksonville Business Journal and Advantage Business Magazine; continued monthly meetings advertising in the Florida Times Union.

• Helped coordinate Clean Fuels Outreach and events.

- Assisted with Annual Report and other TPO brochures
- 2020 Update of the Public Participation Plan

Required Activities:							
•6.1 Public Involvement Program							
End Product	Completion Date						
Specific to Subtasks	Refer to Subtask Sheets						
Responsible Agency: North Florida TPO							

Task 6 Public Involvement														
2023														
Funding Source	unding Source FHWA FFY 21 FTA 5305(d) Local													
Contract Number		G28	390			G24	187]	FY 2023 Total
Source Level		PL		Total		Federal		Total	Loca	I Assessments		Total		
MPO Budget Reference														
Lookup Name	023 FH	IWA G2890 (PL	23 FHV	NA G2890 (Tot	21 F	TA 5305(d) G2487	21	FTA 5305(d) G248	Local	(Local Assessm	202	23 Local (Total)		
Personnel (salary and benefits)	\$	50,000	\$	50,000	\$	17,310	\$	17,310	\$	-	\$	-	\$	67,310
Consultant	\$	211,461	\$	211,461	\$	-	\$	-	\$	-	\$	-	\$	211,461
Travel	\$	-	\$	-	\$	-	\$	-	\$	-	\$	-	\$	-
Direct Expenses	\$	4,539	\$	4,539	\$	-	\$	-	\$	60,000	\$	60,000	\$	64,539
2023 Totals	\$	266,000	\$	266,000	\$	17,310	\$	17,310	\$	60,000	\$	60,000	\$	343,310
						2024								
Funding Source		FHV	NA							Lo	cal			
Contract Number		G28	390										1	FY 2024 Total
Source		PL		Total				Total	Loca	I Assessments		Total		
Personnel (salary and benefits)	\$	100,000	\$	100,000	\$	-	\$	-	\$	-	\$	-	\$	100,000
Consultant	\$	210,000	\$	210,000	\$	-	\$	-	\$	-	\$	-	\$	210,000
Travel	\$	-	\$	-	\$	-	\$	-	\$	-	\$	-	\$	-
Direct Expenses	\$	25,000	\$	25,000	\$	-	\$	-	\$	60,000	\$	60,000	\$	85,000
2024 Totals	\$	335,000	\$	335,000	\$	-	\$	-	\$	60,000	\$	60,000	\$	395,000

Task 6.1-Public Involvement - TPO

Responsible Agency

North Florida Transportation Planning Organization. This subtask is anticipated to be completed through the use of a North Florida TPO general consultant.

Purpose

Continue to develop, implement and evaluate a proactive public involvement process using integrated marketing communications strategies that provide a twoway informational flow to reach key stakeholders, the media and the public. Enhancing the organization's visibility and reputation, educating the public about our purpose, studies and initiatives, and outreaching to and involving the regional community in the transportation planning process are critical components of a goal-based effort. The strategies include branding, relationship building, select sponsorships, print and electronic publications and an annual report, advertorials, media relations, social media, organizational and project print advertising, graphic design, PowerPoint presentations, website and select events, workshops and training opportunities.

Previous Work

- Coordinated half-day first annual Safe Streets Summit with about 150 attendees and speakers from around the country.
- Coordinated varied advertising and advertorial opportunities in such publications as the Jacksonville Business Journal and Advantage Business Magazine; continued monthly meetings advertising in the FTU.
- Helped coordinate Clean Fuels Outreach and events.
- Assisted with Annual Report and other TPO brochures
- 2020 Update of the Public Participation Plan

Task 6.1-Public Involvement - TPO

Required Activities

- Develop and update brochures and **study summaries** to promote the organization, our services and initiatives and to educate citizens, the media and primary stakeholders.
- Develop publish and distribute the **Annual Report** describing the TPO's current and planned activities and initiatives.
- Develop select organizational sponsorships that enhance visibility and align with the TPO's mission.
- Purchase photos and photographic services as needed that reflect our service area and activities.
- Review and update the Public Involvement Plan and evaluate its effectiveness on a continuing basis.
- Develop, implement and track social media channels about TPO activities and initiatives that further enhance TPO reputation and citizen understanding of transportation issues and initiatives. Improved E-communications and print brochures, updated database, and improved outreach through social media.
- Continue building relationships and partnerships with community organizations such as area Chambers of Commerce, civic groups, businesses, transportation entities and other organizations that fit into or compliment the TPO mission.
- Continue to advertise monthly meetings in the Florida Times Union and other public hearings or meetings accordingly.
- Continue building media relationships and partnerships for both proactive and reactive media situations, public affairs programming and editorial boards. Be a resource to the media re: broad transportation issues.
- Continue advertising/explore other opportunities with WJCT and First Coast Connect, the area's only weekday public affairs radio program; continue organizational advertising, advertorial opportunities in the Business Journal and other area publications.
- Review/update the Title VI Nondiscrimination and Limited English Proficiency Plans as needed.
- Continue to work with Citizens Advisory and Technical Advisory Committees and TPO Policy Board.
- Continue to support the marketing efforts of the Clean Fuels Coalition.

Task 6.1-Public Involvement - TPO

• Publish a monthly electronic newsletter.

Milestones/End Products/Target Dates

- Publish and distribute Annual Report June 2021, 2022
- Ongoing maintenance of TPO website and social media
- Electronically publish TPO newsletter monthly
- On-going promotion and advertising of all TPO meetings, plans and programs

Task 6.1 Public Involvement Fiscal Year 2022/23

		Carryforward FY 21/22 5305(d)									
		<u>PL</u>	<u>Federal (80%)</u>	<u>Soft Match (20%)</u>	<u>Total</u>	<u>Local</u>	<u>Total</u>				
Personnel Serv	vices	50,000	17,310	4,328	21,638	-	71,638				
Consultant Ser	vices	211,461	-	-	-	-	211,461				
Direct Services							-				
	Advertising	4,539	-	-	-	-	4,539				
	Meetings	-	-	-	-	10,000	10,000				
	Memberships	-	-	-	-	-	5,000				
	Other Business Related Items	-	-	-	-	10,000	10,000				
	Printing/Copying	-	-	-	-	10,000	10,000				
	Promotional Items	-	-	-	-	10,000	10,000				
	Software Maintenance	-	-	-	-	10,000	10,000				
	Sponsorships	-	-	-	-	10,000	10,000				
	Total Direct Services	4,539	-	-	-	60,000	64,539				
Grand Total		\$266,000	\$17,310	\$4,328	\$21,638	\$60,000	\$347,638				

Task 6.1 Public Involvement

Fiscal Year 2023/24

		<u>PL</u>	<u>Local</u>	<u>Total</u>
Personnel Services		100,000	-	100,000
Consultant Services		210,000	-	210,000
Direct Services				
Advert	ising	20,000	-	20,000
Meetir	gs	-	10,000	10,000
Memb	erships	5,000	-	5,000
Other I	Business Related Items	-	10,000	10,000
Printin	g/Copying	-	10,000	10,000
Promo	tional Items	-	10,000	10,000
Softwa	re Maintenance	-	10,000	10,000
Sponso	orships	-	10,000	10,000
Total D	irect Services	25,000	60,000	85,000
Grand Total		\$335,000	\$60,000	\$395,000

Task 7—Systems Planning – TPO; JTA

Task 7 Systems Planning – TPO; JTA

Purpose:

Recurring planning studies and projects including bicycle/pedestrian planning, transit planning and transportation demand management (TDM).

Previous Work Completed:									
See individual Subtask descriptions									
Required Activities:									
• 7.1 Bicycle/Pedestrian Faculties Planning	 7.12 JTA Sustainability Program 								
 7.2 First Coast Commuter Services 	 7.13 JTA Strategic Technology Planning 								
 7.3 Transit Planning for the St. Augustine UA 	 7.14 JTA Transit Oriented Development 								
 7.4 Smart North Florida Coalition 	 7.15 JTA Transit Oriented Development (TOD) Planning 								
• 7.5 Clean Fuels Coalition	• 7.16 JTA Transit Model Enhancements								
• 7.7 JTA Premium Transit and Fixed Guideway Service	 7.17 JTA Organizational Improvement 								
• 7.8 JTA Transit Development Plan Update	 7.18 JTA Transit Asset Management Plan (TAMP) Update 								
• 7.9 JTA Transit Vision	• 7.19 JTA Operations Training Plan								
 7.10 JTA Develop Transit Educational Campaign 	• 7.20 JTA Automation Planning								
• 7.11 JTA General Transit and Regional Planning	 7.21 JTA Transit Facilities, ADA and DBE Planning 								
5 15 1 1									
End Product	Completion Date								
Specific to Subtasks	Refer to Subtask Sheets								
Responsible Agency: North Flo	Responsible Agency: North Florida TPO, Jacksonville Transportation Authority								

	Task 7 Systems Planning															
	2023															
Funding Source		FH\	NA			FTA	5307		Federa	l Other	Lo	cal	FTA	5305(d)		
Contract Number		G28	390			XXX	кхх		USI	DOE				G2487	FY 2	2023 Total
Source Level	PL	SU	CMAQ	Total	Federal	Local	Other	Total	Federal	Total	cal Assessme	Total	Federal	Total	1	
MPO Budget Reference							İ							1		
Lookup Name			2023 FHWA	2023	2023 FTA	2023 FTA	2023 FTA	2023 FTA	2023	2023	2023 Local		2023 FTA	2023 FTA		
	2023 FHWA	2023 FHWA	G2890	FHWA	5307 XXXXX	5307 XXXXX	5307 XXXXX	5307 XXXXX	Federal	Federal	(Local	2023 Local	5305(d)	5305(d) G2487		
	G2890 (PL)	G2890 (SU)	(CMAQ)	G2890	(Federal)	(Local)	(Other)	(Total)	Other	Other	Assessments	(Total)	G2487	(Total)		
Personnel (salary and benefits)	\$ 45,000	\$ -	\$ 75,000	\$ 120,000	\$ 26,000	\$ 6,500	\$ -	\$ 32,500	\$ 45,000	\$ 45,000	\$ -	\$-	\$ -	\$ -	\$	197,500
Consultant	\$ 60,000	\$ 175,000	\$ 70,000	\$ 305,000	\$ 1,300,400	\$ 325,100	\$ 909,846	\$2,535,346	\$ 27,500	\$ 27,500	\$-	\$-	\$ 256	\$ 256	\$	2,868,102
Travel	\$-	\$-	\$-	\$-	\$-	\$ -	\$ -	\$-	\$-	\$ -	\$-	\$-	\$-	\$ -	\$	-
Direct Expenses	\$-	\$-	\$ 25,000	\$ 25,000	\$-	\$-	\$ -	\$-	\$-	\$-	\$ 95,000	\$ 95,000	\$-	\$ -	\$	120,000
Indirect Expenses	\$-	\$-	\$-	\$-	\$-	\$-	\$ -	\$-	\$-	\$-	\$-	\$-	\$-	\$ -	\$	-
Supplies	\$-	\$-	\$-	\$-	\$-	\$-	\$ -	\$-	\$-	\$ -	\$-	\$-	\$-	\$ -	\$	-
Equipment	\$-	\$-	\$-	\$-	\$-	\$-	\$ -	\$-	\$-	\$ -	\$-	\$-	\$-	\$ -	\$	-
2023 Totals	\$ 105,000	\$ 175,000	\$ 170,000	\$ 450,000	\$1,326,400	\$ 331,600	\$ 909,846	\$2,567,846	\$ 72,500	\$ 72,500	\$ 95,000	\$ 95,000	\$ 256	\$ 256	\$	3,185,602
							2024									
Funding Source		FH\	NA			FTA	5307		Federa	l Other	Lo	cal				
Contract Number		G28	390			XXX	KXX		USI	DOE					FY 2	2024 Total
Source	PL	SU	CMAQ	Total	Federal	Local	Other	Total	Federal	Total	cal Assessme	Total		Total		
MPO Budget Reference																
Lookup Name	2024 FHWA	2024 FHWA	2024 FHWA	2024	2024 FTA	2024 FTA	2024 FTA	2024 FTA	2024	2024	2024 Local	2024 Local				
	G2890 (PL)	G2890 (SU)	G2890	FHWA	5307 XXXXX	5307 XXXXX	5307 XXXXX	5307 XXXXX	Federal	Federal	(Local	(Total)		2024 (Total)		
Personnel (salary and benefits)	\$ 45,000	\$-	\$ 75,000	\$ 120,000	\$ 26,000	\$ 6,500	\$ -	\$ 32,500	\$ 45,000	\$ 45,000	\$ -	\$-	\$ -	\$ -	\$	197,500
Consultant	\$ 60,000	\$ 175,000	\$ 70,000	\$ 305,000	\$ 1,300,400	\$ 325,100	\$ 909,846	\$2,535,346	\$ 27,500	\$ 27,500	\$ -	\$-	\$ -	\$ -	\$	2,867,846
Travel	\$-	\$-	\$-	\$-	\$-	\$ -	\$ -	<u>\$</u> -	\$ -	\$ -	\$ -	\$-	\$ -	\$ -	\$	-
Direct Expenses	\$-	\$-	\$ 25,000	\$ 25,000	\$-	\$ -	\$ -	\$ -	\$ -	\$ -	\$ 95,000	\$ 95,000	\$-	\$ -	\$	120,000
Indirect Expenses	\$-	\$-	\$-	\$-	\$-	\$ -	\$ -	\$ -	\$ -	\$-	\$ -	\$ -	\$-	\$ -	\$	-
Supplies	\$-	\$-	\$-	\$-	\$-	\$ -	\$ -	\$-	\$-	\$ -	\$ -	\$-	\$-	\$ -	\$	-
Equipment	\$-	Ŷ	\$-	\$-	\$-	\$ -	\$ -	\$-	\$-	\$ -	\$ -	\$-	\$ -	\$ -	\$	-
2024 Totals	\$ 105,000	\$ 175,000	\$ 170,000	\$ 450,000	\$1,326,400	\$ 331,600	\$ 909,846	\$2,567,846	\$ 72,500	\$ 72,500	\$ 95,000	\$ 95,000	\$-	\$-	\$	3,185,346

Task 7.1-Bicycle/Pedestrian Facilities Planning - TPO

Responsible Agency

North Florida Transportation Planning Organization

Purpose

Ensure bicyclists and pedestrians are considered in all planning and programming of transportation facilities including roads, trails and transit.

Previous Work

The Regional Bicycle and Pedestrian Plan was completed in October 2013. Subsequently, a number of focus area plans recommended in the plan were completed. In 2019 a Regional Multi-Use Trails Master Plan was developed.

Required Activities

- Implement recommendations of the Regional Bicycle and Pedestrian Plan and Regional Multi-Use Master Plan
- Develop SunTrails and Transportation Alternative Program (TAP) priorities for inclusion in the Annual List of Priority Projects
- Promote bicycle and pedestrian safety
- Support and when possible provide appropriate training for local planners, engineers, enthusiasts and advocates
- Support the Bicycle and Pedestrian Working Group

Milestone/End Product/Target Dates

- Quarterly meetings of the Bicycle and Pedestrian Working Group, FY 2023, 2024
- Submit TAP and SunTrails priorities through the List of Priority Projects

Task 7.1 Bicycle/Pedestrian Facilities Planning Fiscal Year 2022/23

		<u>PL</u>	<u>Local</u>	<u>Total</u>
Personnel Services		45,000	-	45,000
Consultant Services		-	-	-
Direct Services		-	-	-
	Meetings	-	3,000	3,000
	Printing/Copying	-	1,000	1,000
	Training	-	1,000	1,000
	Total Direct Services	-	5,000	5,000
Grand	d Total	\$45,000	\$5,000	\$50,000

Task 7.1 Bicycle/Pedestrian Facilities Planning Fiscal Year 2023/24

		<u>PL</u>	Local	<u>Total</u>
Personnel Services		\$45,000	\$-	\$45,000
Consultant Services		\$-	\$-	\$-
Direct Services		\$-	\$-	\$-
	Meetings	\$-	\$3,000	\$3,000
	Printing/Copying	\$-	\$1,000	\$1,000
	Training	\$-	\$1,000	\$1,000
	Total Direct Services	\$-	\$5 <i>,</i> 000	\$5,000
Gra	nd Total	\$45,000	\$5,000	\$50,000

Task 7.2-First Coast Commuter Services - TPO

Responsible Agency

North Florida Transportation Planning Organization

Purpose

To promote the North Florida TPO's "Cool to Pool" commuter assistance program to encourage alternatives to driving alone by forming carpools and vanpools that help reduce regional road congestion and energy use.

Previous Work

The ride-matching software that drives the commuter assistance program has been updated to improve the web user interface, to improve its marketability to employers and is easy to use for employees, with the ability to offer incentives, and to record keep.

Required Activities

• Support Cool to Pool Ride Matching Program

Milestones/End Product/Target Dates

• Annual funding for support of web-based ride matching

Task 7.2 First Coast Commuter Services

Fiscal Year 2022/23

		<u>CM</u>	<u>Total</u>
Personnel Services		-	-
Consultant Services		-	-
Direct Services		-	-
	Memberships	800	800
	Software Maintenance	19,200	19,200
	Total Direct Services	20,000	20,000
	Grand Total	\$20,000	\$20,000

Task 7.2 First Coast Commuter ServicesFiscal Year 2023/24

		<u>CM</u>	<u>Total</u>
Personnel Services		\$-	\$-
Consultant Services		\$-	\$-
Direct Services		\$-	\$-
	Memberships	\$800	\$800
	Software Maintenance	\$19,200	\$19,200
	Total Direct Services	\$20,000	\$20,000
G	rand Total	\$20,000	\$20,000

Task 7.3—Transit Planning for the St. Augustine UA - TPO

Responsible Agency

North Florida Transportation Planning Organization. This subtask is anticipated to be completed through the use of a North Florida TPO general consultant.

Purpose

To assist the St. Johns County Commission and the Council on Aging in providing transit services in the St. Augustine Urbanized Area (UA).

Previous Work

The North Florida TPO provided funding assistance to the St. Augustine UA to develop a Transit Development Plan, staff training and a Transit Quality of Service Survey.

Required Activities

- Develop Transit Development Plan
- Provide assistance as requested

Milestones/End Products/Target Dates

- Annual update of the Transit Development Plan, June 2023, 2024
- Provided assistance as requested

Task 7.3 Transit Planning for the St. Augustine UA Fiscal Year 2022/23

			<u>Carryforward FY 21/22 5305(d)</u> Soft Match				
		<u>PL</u>	<u>Federal (80%)</u>	<u>(20%)</u>	<u>Total</u>		
Personnel Services		-					
Consultant Services		60,000	256	64	320	60,320	
Direct Services		-	-	-			
	Grand Total	\$60,000	\$256	\$64	\$320	\$60,320	

Task 7.3 Transit Planning for the St. Augustine UA <u>Fiscal Year 2023/24</u>

		<u>PL</u>	<u>Total</u>
Personnel Services		-	-
Consultant Services		60,000	60,000
Direct Services		-	-
	Grand Total	\$60,000	\$60,000

Task 7.4-SMART North Florida Coalition - TPO

Responsible Agency

North Florida Transportation Planning Organization. This subtask is anticipated to be completed through the use of a North Florida TPO general consultant.

Purpose

To champion implementation of the Smart Region Master Plan adopted in FY 2017

Previous Work

The North Florida ITS Coalition has been re-branded as the Smart North Florida Coalition. Smart North Florida started as an outgrowth of the North Florida Transportation Planning Organization (TPO) Intelligent Transportation Systems program for Clay, Duval, Nassau and St. Johns counties. Smart North Florida focuses resource investment in three areas: regional collaboration, data coordination and smart technology. These investments are strategically deployed to improve the lives of all citizens in our region.

Required Activities

- Oversee the Regional ITS architecture
- Champion ITS, automated and connected vehicles, smart parking and street lights and other technologies identified in the plan
- Oversee ongoing pilot and demonstration projects and project implementation
- Apply for state and federal grants to fund project implementation and program advancement

Milestone/End Product

- Annual Coalition meetings
- Pursue grant opportunities
- Coordinate with project sponsors

Task 7.4 Smart North Florida

Fiscal Year 2022/23

	<u>PL</u>	<u>SU</u>	<u>Local</u>	<u>Total</u>
		_	_	<u>_</u>
Personnel Services	-	-	-	-
Consultant Services	-	175,000	-	175,000
Direct Services	-	-	-	-
Sponsorship	-	-	75,000	75,000
Total Direct Services	-	-	75,000	75,000
Grand Total		\$175,000	\$75,000	\$250,000

Task 7.4 Smart North Florida Fiscal Year 2023/24

		<u>SU</u>	<u>Local</u>	<u>Total</u>
Personnel Services		-	-	-
Consultant Services		175,000	-	175,000
Direct Services		-	-	-
	Sponsorship	-	75,000	75,000
	Total Direct Services	-	75,000	75,000
Grar	nd Total	\$175,000	\$75,000	\$250,000

Task 7.5-Clean Fuels Coalition - TPO

Responsible Agency

North Florida Transportation Planning Organization. This subtask is anticipated to be completed through the use of a North Florida TPO general consultant.

Purpose

To reduce the dependence on imported oil, develop regional economic opportunities and improve air quality by advancing alternative fuels and vehicles, idle reduction technologies, hybrid and electric vehicles, fuel blends and fuel economy measures.

Previous Work

In 2015 the Clean Fuels Coalition submitted an application for designation as Clean Cities Program to the U.S. Department of Energy (USDOE). The Coalition was designated in April 2016. A very successful biannual Alternative Fueled Vehicles Expo was held at the Adam F. Hebert University Center at the University of North Florida. It featured presentations about alternative fuels and displays highlighting a broad array of alternative fueled vehicles covering the fuel spectrum.

Required Activities

- Regular stakeholder meetings
- Encourage vehicle fleet and fuel conversions
- Facilitate installation of electric charging infrastructure through the Charge Well Program
- Host/sponsor events promoting alternative fuels/vehicles

Milestones/End Product/Target Dates

- Annual Reports to USDOE, June 2023, 2024
- Stakeholder meetings as needed
- At least one targeted event annually

Task 7.5 Clean Fuels Coalition Fiscal Year 2022/23

					
		<u>CM</u>	<u>Local</u>	Other (USDOE)	<u>Total</u>
Personnel Services		75,000	-	45,000	120,000
Consultant Services		70,000	-	27,500	97,500
Direct Services					
	Advertising	2,000	5,000	-	7,000
	Meetings	-	3,000	-	3,000
	Memberships	3,000	5,000	-	8,000
	Other Business Related Items	-	1,000	-	1,000
	Sponsorships	-	1,000	-	1,000
	Total Direct Services	5,000	15,000	-	20,000
Grand Total		\$150,000	\$15,000	\$72,500	\$237,500

Task 7.5 Clean Fuels Coalition

Fiscal Year 2023/24

		<u>CM</u>	<u>Local</u>	<u>Other</u>	<u>Total</u>
Personnel Services		75,000	-	45,000	120,000
Consultant Services		70,000	-	27,500	97,500
Direct Services					
	Advertising	2,000	5,000	-	7,000
	Meetings	-	3,000	-	3,000
	Memberships	3,000	5,000	-	8,000
	Other Business Related Items	-	1,000	-	1,000
	Sponsorships	-	1,000	-	1,000
	Total Direct Services	5,000	15,000	-	20,000
Grand Total		\$150,000	\$15,000	\$72,500	\$237,500

Task 7.7-Premium Transit and Fixed Guideway Service - JTA

Responsible Agency

Jacksonville Transportation Authority

Purpose

The purpose of this task is to provide frequent, limited-stop, easy and reliable premium transit and modernization of fixed guideway services in Jacksonville. Identify and evaluate corridors that may benefit from high frequency, premium transit service in the region using the "investment grade" transit planning to model different route scenarios. Improve transit enhancements in the corridors to support economic development and promote sustainable urban land use patterns. Program plans, planning studies, and environmental analysis will be completed for premium transit and fixed guideway services including: transit modeling and spatial database software, NEPA analysis, infrastructure analysis and other analysis as required for these projects.

Previous Work

- The Transit Concept and Alternatives Review (TCAR) studies for the conversion of the current Skyway infrastructure for the U²C system have been completed.
- Preliminary system planning has been completed for the Skyway Modernization/U²C system environmental documentation has been completed for the Skyway infrastructure conversion to U²C.
- Planning and environmental documentation was completed for the five (5) corridors in the existing Bus Rapid Transit (BRT) system.
- Feasibility studies have been completed on Commuter Rail services.

Required Activities

• The National Environmental Policy Act (NEPA) environmental analysis for premium transit and fixed guideway services as well as any needed preliminary planning and analysis will be performed.

Milestones/End Product/Target Dates

- Premium transit study On-going
- NEPA documentation On-going

Task 7.7 JTA Premium Transit and Fixed Guideway Service Fiscal Year 2022/23

	FISCAL LEAL 202	<u> </u>		
		<u>FTA 5307</u>		
	<u>Federal</u>	Local Match	<u>Other</u>	<u>Total</u>
Personnel Services	8,000	2,000	-	10,000
Consultant Services	432,000	108,000	-	540,000
Direct Services	-	-	-	-
Grand Total	\$440,000	\$110,000	-	\$550,000

Task 7.7 JTA Premium Transit and Fixed Guideway Service

Fisca	Year	2023	/24
--------------	------	------	-----

			<u>FTA 5307</u>	
	<u>Fed</u>	<u>eral Loc</u>	al Match	Other Tota
Personnel Services	\$8,000	\$2,000	\$-	\$10,000
Consultant Services	\$432,000	\$108,000	\$-	\$ 540,000
Direct Services	\$-	\$-	\$-	\$-
Grand Total	\$440,000	\$110,000	\$-	\$ 550,000

Task 7.8-Transit Development Plan Update - JTA

Responsible Agency

Jacksonville Transportation Authority

Purpose

Every five years the JTA must update the 10-year Transit Development Plan (TDP) consistent with the Florida Department of Transportation (FDOT) requirements. Minor updates are required annually.

Previous Work

In 2019, the JTA completed the Transit Development Plan (2019 – 2029) major update as required. Annual minor updates were completed in 2020 and 2021 as required.

Required Activities

This task includes the required minor updates to the TDP based on current data and analysis. This task also includes the required major updates to the TDP as required every 5 years by both federal and state statutes. Updates will be based on assessment and analysis of past years accomplishments that include, but are not limited to: system changes; ridership patterns; and future system planning. Costs and revenues will be documented and budgets updated accordingly. A comprehensive public involvement plan will be carried out as a part of the major update

Milestones/End Product/Target Dates

- Transit Development Plan Minor Update Completion date: September 2022
- Transit Development Plan Minor Update Completion date: September 2023

Task 7.8 Transit Development Plan Update

Fiscal Year 2022/23

	<u>FTA 5307</u>				
	<u>Federal</u>	Local Match	<u>Other</u>	<u>Total</u>	
Personnel Services	-	-	-	-	
Consultant Services	16,000	4,000	-	20,000	
Direct Services	-	-	-	-	
Grand Total	\$16,000	\$4,000	\$-	\$20,000	

Task 7.8 Transit Development Plan Update Fiscal Year 2023/24

	FTA 5307				
	<u>Fe</u>	<u>deral</u>	Local Match	<u>Other</u>	<u>Total</u>
Personnel Services	\$-	\$-	\$-	\$-	
Consultant Services	\$16,000	\$4,000	\$-	\$20,000	
Direct Services	\$-	\$-	\$-	\$-	
Grand Total	\$16,000	\$4,000	\$-	\$20,000	

Task 7.9-Transit Vision - JTA

Responsible Agency

Jacksonville Transportation Authority

Purpose

The purpose of this task is to develop a transit vision and transition strategy for the agency to position JTA to use the latest technologies and services to provide transportation services.

Previous Work

- JTA implemented the Blueprint for Transit Excellence (BTE) several years ahead of schedule. The BTE was the first holistic review of the JTA network and service delivery since the early 1980's. The BTE was updated in 2018 to include automation.
- In 2020, JTA updated the agency transit vision plan to include emerging technologies; alternative services; transit oriented development and demographic/economic analysis.
- JTA updated service design standards as part of the Transit Development Plan (TDP), which sets forth transit service delivery objectives and actions to meet them and support the JTA's strategic plan goals.
- JTA developed educational campaigns, design promotional materials and service branding and produced events.

Required Activities

JTA will update its strategic plan using the latest technology, and including alternative service delivery methods, mobility management, autonomous transit service, mobility hub development and workforce development strategies.

Milestones/End Product/Target Dates

• Strategic plan development – On-going

Task 7.9 Transit Vision Fiscal Year 2022/23

		<u>FTA 5307</u>		
	<u>Federal</u>	Local Match	<u>Other</u>	<u>Total</u>
Personnel Services	-	-	-	-
Consultant Services	56,000	14,000	-	70,000
Direct Services	-	-	-	-
Grand Total	\$56,000	\$14,000	\$-	\$70,000

Task 7.9 Transit Vision

Fiscal Year 2023/24

			<u>FTA 5307</u>		
	<u>Fe</u>	<u>deral</u>	Local Match	<u>Other</u>	<u>Total</u>
Personnel Services	\$-	\$-	\$-	\$-	
Consultant Services	\$56,000	\$14,000	\$-	\$70,000	
Direct Services	\$-	\$-	\$-	\$-	
Grand Total	\$56,000	\$14,000	\$-	\$70,000	

Task 7.10-Develop Transit Educational Campaign - JTA

Responsible Agency

Jacksonville Transportation Authority

Purpose

The purpose of this task is to improve accessibility to transit by producing educational and informational materials regarding JTA's transit services.

Previous Work

The previous work included the development of the First Coast Flyer (FCF) awareness and service launch campaign for the Green, the Blue, and the Red lines. The activities consisted of developing a message, brand, video collateral, website, outreach assistance and event launch planning.

Required Activities

The planning activities will continue for the awareness of existing or new service offered by the JTA. In addition, the planning for the educational campaign for the U²C program and the mobility management/hub program will be undertaken. JTA will engage a marketing consultant to develop materials that will alert the public to existing and new services that may include, but not limited to new technology like real-time passenger information; mobile ticketing; and new routes and service. Informational materials will include the development of community level maps to make using the system easier for existing and new riders to understand. The consultant will work with strategic planning in conjunction with the marketing consultant/department to help develop a message and a supporting internal/external educational campaign. In addition the funding will be used to help develop and promote the agency strategic planning efforts which seek to address the agency's future vision and mission as it relates to potential future premium transit services.

Milestones/End Products/Target Dates

- Education materials development On-going
- Marketing plan and collateral development On-going

Task 7.10 Develop Transit Educational Campaign

Fiscal Year 2022/23

		<u>FTA 5307</u>		
	<u>Federal</u>	Local Match	<u>Other</u>	<u>Total</u>
Personnel Services	6,000	1,500	-	7,500
Consultant Services	54,000	13,500	-	67,500
Direct Services	-	-	-	-
Grand Total	\$60,000	\$15,000	\$-	\$75,000

Task 7.10 Develop Transit Educational Campaign

Fiscal Year 2023/24

		<u>FTA 5307</u>		
	Federal	Local Match	<u>Other</u>	<u>Total</u>
Personnel Services	\$6,000	\$1,500	\$-	\$7,500
Consultant Services	\$54,000	\$13,500	\$-	\$67 <i>,</i> 500
Direct Services	\$-	\$-	\$-	\$-
Grand Total	\$60,000	\$15,000	\$-	\$75,000

Task 7.11-General Transit and General Planning - JTA

Responsible Agency

Jacksonville Transportation Authority

Purpose

This task includes local and regional transit planning.

Previous Work

- In December 2014, JTA unveiled the Route Optimization Initiative (ROI) which overhauled JTA's bus routes making them more frequent and direct while expanding service on weekends and evenings.
- JTA launched the Nassau Express Select service in 2018, the St. Johns and Baker Express Selects in 2020, and the Clay Express Select was launched on January 3, 2022.
- The JTA is also in the midst of a system reimagining similar to ROI known as the NEXT Service Enhancements that is being phased across three service changes (September 2021, January 2022, and May 2022).

Required Activities

JTA will continue to evaluate route performance and implement service changes to meet established performance standards and improve service reliability. Studies will be performed to evaluate potential system expansion, route consolidation, modifications to community shuttle service, service changes to accommodate the introduction of the First Coast Flyer (FCF) routes, commuter services, park and ride facilities and maintenance and storage decentralization, passenger ferry and maritime-related planning activities such as customer surveys, rate studies, landside and terminal planning and design will be considered. Additionally, studies will be performed to evaluate potential service enhancements; express routes; coordinated regional paratransit; regional park-and-ride facilities, and regional connections identified in the Regional Transit Action Plan. Methods to improve access for bicycle pedestrians and for pedestrian walkways and crossings will also be evaluated. Planning efforts will also consider and incorporate transit development plans of transit providers in the region and the Northeast Florida Coordinated Mobility Plan to develop a coordinated regional approach to providing transit.

Milestones/End Products/Target Dates

- Planning studies As needed
- Performance analysis On-going

Task 7.11 General Transit and Regional Planning Fiscal Year 2022/23

	<u>FTA 5307</u>							
<u>Federal</u>	Local Match	<u>Other</u>	<u>Total</u>					
-	-	-	-					
160,000	40,000	-	200,000					
-	-	-	-					
\$160,000	\$40,000	\$-	\$200,000					
	- 160,000 -	Federal Local Match - - 160,000 40,000 - -	Federal Local Match Other - - - - 160,000 40,000 - - - - - - -					

Task 7.11 General Transit and Regional Planning

		<u>FTA 5307</u>		
	Federal	Local Match	<u>Other</u>	<u>Total</u>
Personnel Services	\$-	\$-	\$-	\$-
Consultant Services	\$160,000	\$40,000	\$-	\$ 200,000
Direct Services	\$-	\$-	\$-	\$-
Grand Total	\$160,000	\$40,000	\$-	\$ 200,000

Task 7.12-Sustainability Program - JTA

Responsible Agency

Jacksonville Transportation Authority

Purpose

The purpose of this task is to make sustainability part of JTA's strategic objectives by implementing design practices and using capital construction methods and materials that are environmentally responsible; make good business sense; and respond to the needs of the community.

Previous Work

- JTA completed several energy-efficient projects, including a LED retrofit of the Kings Avenue Garage; LED retrofit of high-mast lighting at the Myrtle Avenue campus; and implemented a recycling program at its Myrtle Avenue campus.
- A sustainability inventory was completed listing current projects and potential future projects.
- The JTA Sustainability Plan was completed in FY 2018.

Required Activities

JTA will designate a sustainability champion to lead an organizational sustainability inventory that crosses all sectors of the organization this includes, but is not limited to: Employing practices in design and capital construction, such as using sustainable building materials, recycled materials, and solar and other renewable energy sources to make facilities as 'green' as possible; employing practices in operations and maintenance such as reducing hazardous waste, increasing fuel efficiency, creating more efficient lighting and using energy-efficient propulsion systems; employing community-based strategies to encourage land use and transit-oriented development designed that increase public transit ridership; and establishing an outreach program (awareness-raising and education) on sustainability for all staff of your organization. Continue to submit and improve APTA Sustainability measurements for transit.

Milestones/End Products/Target Dates

- Implementation of Sustainability Plan Elements On-going
- Monitoring of JTA Sustainability Goals On-going

Task 7.12 Sustainability Program Fiscal Year 2022/23

	FTA 5307				
	<u>Federal</u>	Local Match	<u>Other</u>	<u>Total</u>	
Personnel Services	-	-	-	-	
Consultant Services	120,000	30,000	-	150,000	
Direct Services	-	-	-	-	
Grand Total	\$120,000	\$30,000	\$-	\$150,000	

Task 7.12 Sustainability Program

	<u>FTA 5307</u>				
	<u>Federal</u>	Local Match	<u>Other</u>	<u>Total</u>	
Personnel Services	\$-	\$-	\$-	\$-	
Consultant Services	\$120,000	\$30,000	\$-	\$ 150,000	
Direct Services	\$-	\$-	\$-	\$-	
Grand Total	\$120,000	\$30,000	\$-	\$ 150,000	

Task 7.13-Strategic Technology Planning - JTA

Responsible Agency

Jacksonville Transportation Authority

Purpose

The purpose of this task is to update the strategic technology plan for the agency's IT regional services.

Previous Work

- JTA has developed a technology plan.
- JTA has developed Transportal software to assist regional trip-making.
- JTA has also developed a payment smart phone application, GPS location software (NextBus) application, and other technology product implementation.

Required Activities

With increasing technology innovations related to smart phones, GPS and autonomous vehicle and smart city applications, JTA will continuously monitor and evaluate the technology plan to assure JTA has a plan for funding and implementation of state-of the art-transit technology.

Milestones/End Product/Target Dates

- Update strategic technology plan On-going
- Monitor transit technologies On-going

Task 7.13 Strategic Technology Plan Fiscal Year 2022/23

	FTA 5307				
	<u>Federal</u>	Local Match	<u>Other</u>	<u>Total</u>	
Personnel Services	4,000	-	1,000	5,000	
Consultant Services	36,000	-	9,000	45,000	
Direct Services	-	-	-	-	
Grand Total	\$40,000	\$-	\$10,000	\$50,000	

Task 7.13 Strategic Technology Plan

	<u>FTA 5307</u>				
	Federal	Local Match	<u>Other</u>	<u>Total</u>	
Personnel Services	\$4,000	\$1,000	\$-	\$5,000	
Consultant Services	\$36,000	\$9,000	\$-	\$45,000	
Direct Services	\$-	\$-	\$-	\$-	
Grand Total	\$40,000	\$10,000	\$-	\$50,000	

Task 7.14-Transit Oriented Development - JTA

Responsible Agency

Jacksonville Transportation Authority

Purpose

The purpose of this task is to complete comprehensive TOD planning studies funded through FTA's Pilot Program for Transit-Oriented Development Planning for the JTA First Coast Flyer (FCF) Green Line corridor and southeast (SE) commuter rail line corridor. JTA was awarded \$942,624 for the FCF Green Line TOD planning study in 2019 and \$877,068 for the SE commuter TOD planning study in 2020 from the grant program. The studies are being conducted simultaneously.

Previous Work

JTA received \$1,015,280 from FTA's Pilot Program for Transit-Oriented Development Planning in 2018 to plan for TOD along the proposed Ultimate Urban Circulator (U²C), which is the planned modernization of the existing Skyway monorail system in Jacksonville into an autonomous circulator.

Required Activities

- The second year of the prior UPWP will be amended to include half of the funding for the studies since they are currently underway, and the remaining funding will be included in the first year of the current UPWP.
- With improved economic conditions and funding of additional transit corridors by FTA plus development of alternative service delivery methods, a
 continuous planning process for TOD planning around transit services and assets will provide coordination with regional planning agencies and the
 development community to enhance land use around transit assets

Milestone/End Product/Target Dates

• TOD planning – On-going

Task 7.14 Transit Oriented Development Fiscal Year 2022/23

	<u>FTA 5307</u>			
	<u>Federal</u>	Local Match	<u>Other</u>	<u>Total</u>
Personnel Services	-	-	-	-
Consultant Services	-	-	909,846	909,846
Direct Services	-	-	-	-
Grand Total	\$-	\$-	\$909,846	\$909,846

Task 7.14 Transit Oriented Development

	<u>FTA 5307</u>				
	<u>Federal</u>	Local Match	<u>Other</u>	<u>Total</u>	
Personnel Services	\$-	\$-	\$-	\$-	
Consultant Services	\$-	\$-	\$909,846	\$ 909 <i>,</i> 846	
Direct Services	\$-	\$-	\$-	\$-	
Grand Total	\$-	\$-	\$909,846	\$ 909,846	

Task 7.15-Transit Oriented Development (TOD) Planning - JTA

Responsible Agency

Jacksonville Transportation Authority

Purpose

The purpose of this task is to update by transit corridor or transit mobility hub area Joint Use and Transit Oriented Development plan to form partnerships with private developers and enhancing land use around transit services and facilities

Previous Work

JTA developed a comprehensive assessment of the highest and best use of JTA's surplus properties, multiple development scenarios based on the analysis and strategies identified, financial modeling for each scenario, sensitivity analysis to evaluate various zoning or other market-related options, joint development or other potential development structures, environmental assessments and appraisals of the Authorities development portfolio. JTA also has worked on Comprehensive Plan updates and local government zoning to better incorporate transit-oriented development.

Required Activities

TOD planning around transit services and assets will be a continuous process and will require coordination with local and regional planning agencies as well as the development community to enhance land use around transit assets...

Milestone/End Product/Target Dates

• TOD Planning – On-going

Task 7.15 - Transit Oriented Development (TOD) Planning Fiscal Year 2022/23

	<u>FTA 5307</u>					
	<u>Federal</u>	Local Match	<u>Other</u>	<u>Total</u>		
Personnel Services	-	-	-	-		
Consultant Services	80,000	20,000	-	100,000		
Direct Services	-	-	-	-		
Grand Total	\$80,000	\$20,000	\$-	\$100,000		

Task 7.15 - Transit Oriented Development (TOD) Planning

	<u>FTA 5307</u>				
	Federal	Local Match	<u>Other</u>	<u>Total</u>	
Personnel Services	\$-	\$-	\$-	\$-	
Consultant Services	\$80,000	\$20,000	\$-	\$ 100,000	
Direct Services	\$-	\$-	\$-	\$-	
Grand Total	\$80,000	\$20,000	\$-	\$ 100,000	

Task 7.16-Transit Model Enhancements - JTA

Responsible Agency

Jacksonville Transportation Authority

Purpose

The purpose of this task is to enhance the travel demand models for the JTA to plan and analyze local and regional transit services and alternative transit services as well as conducting better transit path/access building. This task will also include development of ridership forecasts for grant applications or transit planning analysis and the revision of traffic analysis zones (TAZ) structures and mode choice and transit assignments to improve network accuracy.

Previous Work

- Developed the transit network for the North East Regional Planning Model Activity Based (NERPM-AB) as part of the Long Range Transportation Plan (LRTP) 2045 update
- Updated the Simplified Trips-on-Project Software (STOPS) model for the most recent service change
- Developed ridership forecasts for the Bay Street Innovation Corridor (BSIC) segment of the U²C
- Developed ridership forecasts for the proposed Downtown Trolley
- Developed ridership forecasts for the Clay Community Transportation (CCT) Green Line and Clay County Express Select service
- Updated the Transit Boardings Estimation and Simulation Tool (TBEST) for the April 2021 and September 2021 service changes

Required Activities

JTA will continue to improve its travel demand models with state-of-the-art practices to analyze existing and future transit services.

Milestones/End Products/Target Dates

- Model coordination On-going
- Model upgrades On-going
- Modeling transit alternatives On-going

Task 7.16 Transit Model Enhancements Fiscal Year 2022/23

		<u>FTA 5307</u>				
		<u>Federal</u>	Local Match	<u>Other</u>	<u>Total</u>	
Personnel Services		-	-	-	-	
Consultant Services		40,000	10,000	-	50,000	
Direct Services		-	-	-	-	
	Grand Total	\$40,000	\$10,000	\$-	\$50,000	

Task 7.16 Transit Model Enhancements

	<u>FTA 5307</u>				
	<u>Federal</u>	Local Match	<u>Other</u>	<u>Total</u>	
Personnel Services	\$-	\$-	\$-	\$-	
Consultant Services	\$40,000	\$10,000	\$-	\$50,000	
Direct Services	\$-	\$-	\$-	\$-	
Grand Total	\$40,000	\$10,000	\$-	\$50,000	

Task 7.17—Organizational Improvement and Customer Focused Initiative - JTA

Responsible Agency

Jacksonville Transportation Authority

Purpose

The purpose of this task is to develop customer satisfaction surveys, educational campaigns, and event plans to generate awareness for JTA's long range planning projects and transit services.

Previous Work

JTA developed customer satisfaction surveys, educational campaigns, design promotional materials and service branding and produced events.

Required Activities

JTA will promote, educate, and survey the public on JTA's existing service and long range planning initiatives and transit services that include, but are not limited to: U²C; alternative transportation services; regional services; First Coast Flyer; passenger ferry; Mobility Works; the Mobility Optimization through Vision and Excellence (MOVE) Plan; and the Local Option Gas Tax (LOGT) projects.

Milestones/End Product/Target Dates

- Develop strategic plans for educational campaigns As needed
- Produce events As needed
- Facilitate outreach efforts As needed
- Customer surveys As needed

Task 7.17 Organizational Improvement Fiscal Year 2022/23

			<u>FTA 5307</u>		
		<u>Federal</u>	Local Match	<u>Other</u>	<u>Total</u>
Personnel Services		-	-	-	-
Consultant Services		70,400	17,600	-	88,000
Direct Services		-	-	-	-
(Grand Total	\$70,400	\$17,600	\$-	\$88,000

Task 7.17 Organizational Improvement

		<u>FTA 5307</u>		
	<u>Federal</u>	Local Match	<u>Other</u>	<u>Total</u>
Personnel Services	\$-	\$-	\$-	\$-
Consultant Services	\$70,400	\$17,600	\$-	\$88,000
Direct Services	\$-	\$-	\$-	\$-
Grand Total	\$70,400	\$17,600	\$-	\$88,000

Task 7.18-Transit Asset Management Plan (TAMP) Update - JTA

Responsible Agency

Jacksonville Transportation Authority

Purpose

FTA requires grantees and sub-recipients to develop and implement JTA will update the current plan every four years.

Previous Work

JTA updated the Transit Asset Management Plan (TAMP) in 2018.

Required Activities

The product of this task will be a comprehensive Transit Asset Management Plan that integrates perspectives of the entire organization, thereby allowing JTA to make informed decisions regarding investment priorities, based on sound data and clear organizational objectives.

Milestones/End Product/Target Date

- TAMP updates On-going
- TAMP quadrennial update October 2022

Task 7.18 Transit Asset Management Plan (TAMP) Update Fiscal Year 2022/23

		<u>FTA 5307</u>		
	<u>Federal</u>	Local Match	<u>Other</u>	<u>Total</u>
Personnel Services	-	-	-	-
Consultant Services	20,000	5,000	-	25,000
Direct Services	-	-	-	-
Grand Total	\$20,000	\$5,000	\$-	\$25,000

Task 7.18 Transit Asset Management Plan (TAMP) Update

		<u>FTA 5307</u>		
	Federal	Local Match	<u>Other</u>	<u>Total</u>
Personnel Services	\$-	\$-	\$-	\$-
Consultant Services	\$20,000	\$5,000	\$-	\$25,000
Direct Services	\$-	\$-	\$-	\$-
Grand Total	\$20,000	\$5,000	\$-	\$25,000

Task 7.19-Operations Training Plan - JTA

Responsible Agency

Jacksonville Transportation Authority

Purpose

The purpose of this task is to establish and embrace a customer-centric culture Authority-wide and operationalize customer empathy and expectations within six key areas as we relocated to a new facility with daily direct interaction with our customer and the community. Those identified areas are considered in our project charter as our safety plan, service plan, legislative approach, engagement approach, amenities considerations and our TOD engagement.

Previous Work

Operator training in other key areas was conducted.

Required Activities

Training curriculum will continue to be developed and executed to support this initiative for all Transit Operations employees. Bus Operators and dispatchers will engage in several training series specific to transformative culture/customer service, communication and safety.

Milestones/End Product/Target Date

• Plan for and execute training curriculum – On-going

Task 7.19 Operations Training Plan Fiscal Year 2022/23

		<u>FTA 5307</u>		
	<u>Federal</u>	Local Match	<u>Other</u>	<u>Total</u>
Personnel Services	4,000	1,000	-	5,000
Consultant Services	36,000	9,000	-	45,000
Direct Services	-	-	-	-
Grand Total	\$40,000	\$10,000	\$-	\$50,000

Task 7.19 Operations Training Plan

		<u>FTA 5307</u>		
	Federal	Local Match	<u>Other</u>	<u>Total</u>
Personnel Services	\$4,000	\$1,000	\$-	\$5 <i>,</i> 000
Consultant Services	\$36,000	\$9 <i>,</i> 000	\$-	\$45 <i>,</i> 000
Direct Services	\$-	\$-	\$-	\$-
Grand Total	\$40,000	\$10,000	\$-	\$50,000

Task 7.20-Automation Planning - JTA

Responsible Agency

Jacksonville Transportation Authority

Purpose

JTA is advancing autonomous transit services. As a part of this advancement, the Ultimate Urban Circulator (U²C) Skyway Modernization studies have been conducted. With technology changing daily, there is the constant need to update plans for technology and the integration of user data/ perceptions. The service needs, technology products, user needs and perceptions, and infrastructure needs are all a part of continual planning for autonomous transit services.

Previous Work

The Skyway Modernization Program encompassed a number of studies leading to the U²C plan.

Required Activities

Continuous updating of autonomous transit needs and plans; including Skyway U²C extensions; agile plans; user surveys; user data collection; technology data collection; and infrastructure integration.

Milestones/End Product/Target Dates

• Automation planning – On-going

Task 7.20 Automation Planning

Fiscal Year 2022/23

		<u>FTA 5307</u>		
	<u>Federal</u>	Local Match	<u>Other</u>	<u>Total</u>
Personnel Services	4,000	1,000	-	5,000
Consultant Services	60,000	15,000	-	75,000
Direct Services	-	-	-	-
Grand Total	\$64,000	\$16,000	\$-	\$80,000

Task 7.20 Automation Planning Fiscal Year 2023/24

		<u>FTA 5307</u>		
	<u>Federal</u>	Local Match	<u>Other</u>	<u>Total</u>
Personnel Services	\$4,000	\$1,000	\$-	\$5,000
Consultant Services	\$60,000	\$15,000	\$-	\$75 <i>,</i> 000
Direct Services	\$-	\$-	\$-	\$-
Grand Total	\$64,000	\$16,000	\$-	\$80,000

Task 7.21-Transit Facilities, ADA and DBE Planning - JTA

Responsible Agency

Jacksonville Transportation Authority

Purpose

The purpose of this task is to plan for transit facilities and assuring accessibility and compliance with all FTA requirements is needed for the growing JTA transit system while monitoring the use DBE qualified contractors

Previous Work

- Developed a bus stop database and Bus Stop ADA Transition Plan
- Conducted park and ride studies
- Developed a Facility Master Plan

Required Activities

JTA will continue to study and plan for the growing JTA system and services, as well as the monitoring of the status of DBE contractors will be required. These studies, plans and monitoring activities will include but not be limited to: bus stop ADA accessibility studies, bus stop GIS database reporting; park and ride facilities; satellite facilities; and mobility hubs.

Milestone/End Product/Target Dates

• Transit facilities & accessibility planning – On-going

Task 7.21 Transit Facilities Fiscal Year 2022/23

		<u>FTA 5307</u>		
	<u>Federal</u>	Local Match	<u>Other</u>	<u>Total</u>
Personnel Services	-	-	-	-
Consultant Services	120,000	30,000	-	150,000
Direct Services	-	-	-	-
Grand Total	\$120,000	\$30,000	\$-	\$150,000

Task 7.21 Transit Facilities

				<u>FTA 5307</u>
	<u>Federal</u>	Local Match	<u>Other</u>	<u>Total</u>
Personnel Services	\$-	\$-	\$-	\$-
Consultant Services	\$120,000	\$30,000	\$-	\$ 150,000
Direct Services	\$-	\$-	\$-	\$-
Grand Total	\$120,000	\$30,000	\$-	\$ 150,000

Budget Tables

		FundineSource	source evel																	
Contract		dine	velle .							FY 2023 Fun	ndin	g Source			FY 2024 Fun	ding	Source			
		FUIT	- Sour	_	2023	_	2024	Soft Match		Federal		State	Local	Soft Match	Federal		State		I	Local
	487	FFY 21 FTA	Federal	\$	366,816	\$	-	\$ 91,704.00	\$	366,816.00	\$	-	\$ -	\$ -	\$ -	\$	-	\$	5	-
	62 G	5305(d)	FFY 21 FTA 5305(d) G2487 TOTAL	\$	366,816	\$	-	\$ 91,704	\$	366,816	\$	-	\$ -	\$ -	\$ -	\$	-	\$	5	-
						_												_		
			Federal	\$	1,326,400	\$	1,326,400	\$ -	\$	1,326,400.00	\$	-	\$ -	\$ -	\$ 1,326,400.00	\$	-	\$		-
	XXXX	FTA 5307	Local	\$	331,600	\$	331,600	\$ -	\$	-	\$	-	\$ 331,600.00	\$ -	\$ -	\$	-	\$	5 3	331,600.00
	×		Other	\$	909,846	\$	909,846	\$ -	\$	-	\$	-	\$ -	\$ -	\$ -	\$	-	\$	5	-
			FTA 5307 XXXXX TOTAL	\$	2,567,846	\$	2,567,846	\$ -	\$	1,326,400	\$	-	\$ 331,600	\$ -	\$ 1,326,400	\$	-	\$	5	331,600
						_												_		
			CMAQ	\$	170,000	\$	210,829	\$ 37,494.20		170,000.00	-	-	\$ -	\$ 46,499.21	210,829.00	· ·	-	\$	5	-
			PL	\$	2,688,470	\$	2,737,198	\$		2,688,470.00	-	-	\$ -	\$ 603,700.33	\$ 2,737,198.00		-	\$	5	-
	8		SU	\$	1,466,130	\$	642,829	\$ 323,361.03	-	1,466,130.00	\$	-	\$ -	\$ 141,778.59	\$ 642,829.00	\$	-	\$	5	-
	G2890	FHWA		\$	-	\$	-	\$ -	\$	-	\$	-	\$ -	\$ -	\$ -	\$	-	\$	5	-
	J			\$	-	\$	-	\$ -	\$	-	\$	-	\$ -	\$ -	\$ -	\$	-	\$	5	-
				\$	-	\$	-	\$ -	\$	-	\$	-	\$ -	\$ -	\$ -	\$	-	\$	5	-
			FHWA G2890 TOTAL	\$	4,324,600	\$	3,590,856	\$ 953,808	\$	4,324,600	\$	-	\$ -	\$ 791,978	\$ 3,590,856	\$	-	\$	5	-
			Local Assessments	\$	453,263	\$	428,000	\$ -	\$	-	\$	-	\$ 453,263.00	\$ -	\$ -	\$	-	\$	5 4	428,000.00
		Local	Local TOTAL	\$	453,263	\$	428,000	\$ -	\$	-	\$		\$ 453,263	\$ -	\$ -	\$	-	\$;	428,000
	DOE	Federal Other	Federal	\$	72,500	\$	72,500	\$ -	\$	72,500.00	\$	-	\$ -	\$ -	\$ 72,500.00	\$	-	\$	5	-
		Federal Other	Federal Other USDOE TOTAL	\$	72,500	\$	72,500	\$ -	\$	72,500	\$	-	\$ -	\$ -	\$ 72,500	\$	-	\$	5	-
			ΤΟΤΑ	L\$	5,217,179	\$	4,091,356	\$ 1,045,512	\$	4,763,916	\$	-	\$ 453,263	\$ 791,978	\$ 3,663,356	\$	-	\$	5	428,000

Funding Source Table

9.14.2023

Agency Participation

9.14.2023

	-		-					-				-							
	_							_				_							
Funding Source		FFY 21 FT	A 5305	(d)	EH	WA			Lo	cal			Federa	l Oti	her		FTΔ	5307	
Contract			487	(4 /		890			201	cur				 DOE	-			XXX	
Fiscal Year		2023		024	2023	050	2024		2023		2024		2023		2024	2	2023		2024
Total Budget	\$	366,816	\$	-	\$ 4,324,600	\$3	3,590,856	\$	453,263	\$	428,000	\$	72,500	\$	72,500		567,846		567,84
Task 1 Administration																			
Personnel (salary and benefits)	\$	263,062	\$	-	\$ 470,000	\$	700,000	\$	110,000	\$	110,000	\$	-	\$	-	\$	-	\$	
Consultant	\$	-	\$	-	\$ -	\$	281,256	\$	20,000	\$	20,000	\$	_	\$	-	\$	-	\$	
Travel	\$	-	\$	-	\$ -	\$	-	\$	25,000	\$	25,000	\$	_	\$	-	\$	-	\$	
Direct Expenses	\$	-	\$	-	\$ 242,600	\$	170,000	\$	143,263	\$	118,000	\$	_	\$	-	\$	-	\$	
Indirect Expenses	\$	-	\$	-	\$ -	\$	-	\$	-	\$	-	\$	_	\$	-	\$	-	\$	
Supplies	\$	-	\$	-	\$ -	\$	-	\$	-	\$	-	\$	-	\$	-	\$	-	\$	
Equipment	\$	-	\$	-	\$ -	\$	-	\$	-	\$	-	\$	-	\$	-	\$	-	\$	
Sub Total	\$	263,062	\$	-	\$ 712,600	\$:	1,151,256	\$	298,263	\$	273,000	\$	-	\$	-	\$	-	\$	
Task 2 Data Collection					·														
Personnel (salary and benefits)	\$	-	\$	-	\$ -	\$	-	\$	-	\$	-	\$	-	\$	-	\$	-	\$	
Consultant	\$	11,464	\$	-	\$ 251,400	\$	300,000	\$	-	\$	-	\$	-	\$	-	\$	-	\$	
Travel	\$	-	\$	-	\$ -	\$	-	\$	-	\$	-	\$	-	\$	-	\$	-	\$	
Direct Expenses	\$	-	\$	-	\$ -	\$	-	\$	-	\$	-	\$	-	\$	-	\$	-	\$	
Indirect Expenses	\$	-	\$	-	\$ -	\$	-	\$	-	\$	-	\$	-	\$	-	\$	-	\$	
Supplies	\$	-	\$	-	\$ -	\$	-	\$	-	\$	-	\$	-	\$	-	\$	-	\$	
Equipment	\$	-	\$	-	\$ -	\$	-	\$	-	\$	-	\$	-	\$	-	\$	-	\$	
Sub Total	\$	11,464	\$	-	\$ 251,400	\$	300,000	\$	-	\$	-	\$	-	\$	-	\$	-	\$	
Task 3 TIP																			
Personnel (salary and benefits)	\$	12,831	\$	-	\$ 35,000	\$	50,000	\$	-	\$	-	\$	-	\$	-	\$	-	\$	
Consultant	\$	-	\$	-	\$ -	\$	-	\$	-	\$	-	\$	-	\$	-	\$	-	\$	
Travel	\$	-	\$	-	\$ -	\$	-	\$	-	\$	-	\$	-	\$	-	\$	-	\$	
Direct Expenses	\$	-	\$	-	\$ 14,600	\$	9,600	\$	-	\$	-	\$	-	\$	-	\$	-	\$	
Indirect Expenses	\$	-	\$	-	\$ -	\$	-	\$	-	\$	-	\$	-	\$	-	\$	-	\$	
Supplies	\$	-	\$	-	\$ -	\$	-	\$	-	\$	-	\$	-	\$	-	\$	-	\$	
Equipment	\$	-	\$	-	\$ -	\$	-	\$	-	\$	-	\$	-	\$	-	\$	-	\$	
Sub Total	\$	12,831	\$	-	\$ 49,600	\$	59,600	\$	-	\$	-	\$	-	\$	-	\$	-	\$	

Agency Participation, continued 9.14.2023

5.14.2025																		
Funding Source	_	FFY 21 FT.		′d)			WA		Lo	cal		Federa					5307	
Contract			487				890						DOE			XX		
Fiscal Year		2023	20	24		2023		2024	2023		2024	2023		2024		023	20	
Total Budget	\$	366,816	\$	-	Ş 2	4,324,600	Ş 3,	590,856	\$ 453,263	\$	428,000	\$ 72,500	\$	72,500	Ş 2,5	67,846	\$ 2,56	7,846
Task 4 LRTP																		
Personnel (salary and benefits)	\$	41,304	\$	-	\$	120,000	\$	140,000	\$ -	\$	-	\$ -	\$	-	\$	-	\$	-
Consultant	\$	-	\$	-	\$1	1,100,000	\$	50,000	\$ -	\$	-	\$ -	\$	-	\$	-	\$	-
Travel	\$	-	\$	-	\$	-	\$	-	\$ -	\$	-	\$ -	\$	-	\$	-	\$	-
Direct Expenses	\$	-	\$	-	\$	5,000	\$	5,000	\$ -	\$	-	\$ -	\$	-	\$	-	\$	-
Indirect Expenses	\$	-	\$	-	\$	-	\$	-	\$ -	\$	-	\$ -	\$	-	\$	-	\$	-
Supplies	\$	-	\$	-	\$	-	\$	-	\$ -	\$	-	\$ -	\$	-	\$	-	\$	-
Equipment	\$	-	\$	-	\$	-	\$	-	\$ -	\$	-	\$ -	\$	-	\$	-	\$	-
Sub Total	\$	41,304	\$	-	\$1	1,225,000	\$	195,000	\$ -	\$	-	\$ -	\$	-	\$	-	\$	-
Task 5 Special Projects																		
Personnel (salary and benefits)	\$	-	\$	-	\$	-	\$	-	\$ -	\$	-	\$ -	\$	-	\$	-	\$	-
Consultant	\$	20,588	\$	-	\$1	1,370,000	\$1,	100,000	\$ -	\$	-	\$ -	\$	-	\$	-	\$	-
Travel	\$	-	\$	-	\$	-	\$	-	\$ -	\$	-	\$ -	\$	-	\$	-	\$	-
Direct Expenses	\$	-	\$	-	\$	-	\$	-	\$ -	\$	-	\$ -	\$	-	\$	-	\$	-
Indirect Expenses	\$	-	\$	-	\$	-	\$	-	\$ -	\$	-	\$ -	\$	-	\$	-	\$	-
Supplies	\$	-	\$	-	\$	-	\$	-	\$ -	\$	-	\$ -	\$	-	\$	-	\$	-
Equipment	\$	-	\$	-	\$	-	\$	-	\$ -	\$	-	\$ -	\$	-	\$	-	\$	-
Sub Total	\$	20,588	\$	-	\$1	1,370,000	\$1,	100,000	\$ -	\$	-	\$ -	\$	-	\$	-	\$	-
Task 6 Public Involvement																		
Personnel (salary and benefits)	\$	17,310	\$	-	\$	50,000	\$	100,000	\$ -	\$	-	\$ -	\$	-	\$	-	\$	-
Consultant	\$	-	\$	-	\$	211,461	\$	210,000	\$ -	\$	-	\$ -	\$	-	\$	-	\$	-
Travel	\$	-	\$	-	\$	-	\$	-	\$ -	\$	-	\$ -	\$	-	\$	-	\$	-
Direct Expenses	\$	-	\$	-	\$	4,539	\$	25,000	\$ 60,000	\$	60,000	\$ -	\$	-	\$	-	\$	-
Indirect Expenses	\$	-	\$	-	\$	-	\$	-	\$ -	\$	-	\$ -	\$	-	\$	-	\$	-
Supplies	\$	-	\$	-	\$	-	\$	-	\$ -	\$	-	\$ -	\$	-	\$	-	\$	-
Equipment	\$	-	\$	-	\$	-	\$	-	\$ -	\$	-	\$ -	\$	-	\$	-	\$	-
Sub Total	\$	17,310	\$	-	\$	266,000	\$	335,000	\$ 60,000	\$	60,000	\$ -	\$	-	\$	-	\$	-

Agency Participation, continued 9.14.2023

				+		-		-				-							
Funding Course	FEV 34 FT	A 520	[(d)	Н	F 1	IWA			10	~~!			Federa		har		FTA .	F207	
Funding Source	FFY 21 FT.		5(a)					-	LO	cal					-	-			
Contract	G24	487			G2	2890)						USE	DOE			XXX	XX	
Fiscal Year	2023	2	2024		2023		2024		2023		2024		2023		2024	2	023		2024
Total Budget	\$ 366,816	\$	-	U	\$ 4,324,600	\$	3,590,856	\$	453,263	\$	428,000	\$	72,500	\$	72,500	\$ 2,5	67,846	\$2,	567,846
Task 7 Systems Planning																			
Personnel (salary and benefits)	\$ -	\$	-		\$ 120,000	\$	120,000	\$	-	\$	-	\$	45,000	\$	45,000	\$	32,500	\$	32,500
Consultant	\$ -	\$	-		\$ 305,000	\$	305,000	\$	-	\$	-	\$	27,500	\$	27,500	\$ 2,5	35,346	\$2,	535,346
Travel	\$ -	\$	-		\$-	\$	-	\$	-	\$	-	\$	-	\$	-	\$	-	\$	-
Direct Expenses	\$ -	\$	-		\$ 25,000	\$	25,000	\$	95,000	\$	95,000	\$	-	\$	-	\$	-	\$	-
Indirect Expenses	\$ -	\$	-		\$-	\$	-	\$	-	\$	-	\$	-	\$	-	\$	-	\$	-
Supplies	\$ -	\$	-		\$-	\$	-	\$	-	\$	-	\$	-	\$	-	\$	-	\$	-
Equipment	\$ -	\$	-		\$ -	\$	-	\$	-	\$	-	\$	-	\$	-	\$	-	\$	-
Sub Total	\$ -	\$	-		\$ 450,000	\$	450,000	\$	95,000	\$	95,000	\$	72,500	\$	72,500	\$ 2,5	67,846	\$2,	567,846
TOTAL PROGRAMMED	\$ 366,816	\$	-		\$ 4,324,600	\$	3,590,856	\$	453,263	\$	428,000	\$	72,500	\$	72,500	\$ 2,5	67,846	\$2,	567,846

					urces by Task-									
	1		1 G											
	-			FHWA		Non Cash Match	FY22 Carryforward F	TA Section 5305d	FTA	Section 53	07		TOTAL without	Consultant
k Name	Responsible Agency	PL	SU	CMAQ	Total	18.07%	Federal 80%	Soft Match 20%	Federal	State	Local	Local/Other	Non Cash Match	Servic
.1 Program Administration	NFTPO	692,600	-	-	692,600	125,153	263,062	65,766	-	-	-	223,263	1,244,691	
.2 Annual Audit	NFTPO	-	-	-	-	-	-	-	-	-	-	25,000	25,000	
.3 Training/Travel	NFTPO	-	-	-	-	-	-	-	-	-	-	50,000	50,000	
1.4 Unified Planning Work Program	NFTPO	20,000	-	-	20,000	3,614	-	-	-	-	-	-	20,000	
.5 General Consultant Services	NFTPO	-	-	-		-	-	-	-	-	-	-	-	
.1 Data Analytics Platform Update	NFTPO	51,400	200,000	-	251,400	45,428	11,464	2,866	-	-	-	-	265,730	
		44,000			44.000	0.050	40.004	2.000				ļ.	00.000	
Transportation Improvement Program List of Priority Projects	NFTPO NFTPO	44,600 5.000	-	-	44,600 5.000	8,059 904	12,831	3,208	-	-	-		60,639 5.000	
2 List of Priority Projects	NETPO	5,000	-	-	5,000	904	-	-	-	-	-	-	5,000	
1 GIS/Model Update/Maintenance	NFTPO	205,000	-	-	205,000	37,044	41,304	10,326	-	-	-	-	256,630	
2 Establishing Performance Targets	NFTPO	-	5,000	-	5,000	904	-	-	-	-	-	-	5,000	
3 2045 LRTP Plan Amendments & Modifications	NFTPO	-	10,000	-	10,000	1,807	-	-		-	-	-	10,000	
4 Efficient Transportation Decision Making 5 2050 Long Range Transportation Plan Update	NFTPO NFTPO	5,000	- 1,000,000	-	5,000 1,000,000	904 180,700	-	-		-	-	-	5,000 1,000,000	1
.5 2050 Long Kange I ransportation Man Update	INF I PU	-	1,000,000	-	1,000,000	100,700	-	-	-	-	-	-	1,000,000	1
1 Annual Mobility Report	NFTPO	20,000	55,000	-	75,000	13,553	20,588	5,147	-	-	-	-	100,735	
2 SR 21/Highway 100 Traffic Study	NFTPO	90,000	5,000	-	95,000	17,167	-	-	-	-	-	-	95,000	
3 Regional Bike and Ped Study	NFTPO	150,000	-	-	150,000	27,105	-	-	-	-	-	-	150,000	
4 Regional Clean Fuels Master Plan	NFTPO	150,000	-	-	150,000	27,105	-	-	-	-	-	-	150,000	
5 Rogero Rd Corridor Study	NFTPO	95,000	-	-	95,000	17,167	-	-	-	-	-	-	95,000	
6 Sunbeam Rd Corridor Study	NFTPO	83,870	16,130	-	100,000	18,070	-	-	-	-	-	-	100,000	
.7 Blue Zones Analysis	NFTPO	25,000	-	-	25,000	4,518	-	-	-	-	-	-	25,000	
.8 SR 16 Corridor Study	NFTPO	100,000	-	-	100,000	18,070	-	-	-	-	-	-	100,000	
9 Palm Valley Road Corridor Study	NFTPO	100,000	-	-	100,000	18,070	-	-	-	-	-	-	100,000	
10 SR 200 Corridor Study	NFTPO	100,000	-	-	100,000	18,070	-	-	-	-	-	-	100,000	
11 Clay County Dirt Road Study	NFTPO	75,000	-	-	75,000	13,553	-	-	-	-	-	-	75,000	
12 Myrtle Ave Complete Streets Study	NFTPO	80,000	-	-	80,000	14,456	-	-	-	-	-	-	80,000	
I3 SR13 Bike/Ped Gap Analysis, Future LOS Model and Implementation Strategy		75,000	-	-	75,000	13,553	-	-	-	-	-	-	75,000	
4 Strategic Safety Plan Update	NFTPO	150,000	-	-	150,000	27,105	-	-	-	-	-	-	150,000	
TION 6 PUBLIC INVOLVEMENT														
.1 Public Involvement Program	NFTPO	266,000	-	-	266,000	48,066	17,310	4,328	-	-	-	60,000	347,638	
TION 7 SYSTEMS PLANNING														
.1 Bicvde/Pedestrian Faculties Planning	NFTPO	45,000	-	-	45.000	8.132	-	-	-	-	-	5.000	50.000	
2 First Coast Commuter Services	NFTPO	-	-	20,000	20.000	3,614	-	-	-	-	-	- 1	20.000	
.3 Transit Planning for the St. Augustine UA	NFTPO	60,000	-	-	60,000	10,842	256	64	-	-	-	-	60,320	
4 Smart North Florida Coaliton	NFTPO	-	175,000	-	175,000	31,623	-	-	-	-	-	75,000	250,000	
5 Clean Fuels Coalition	NFTPO	-	-	150,000	150,000	27,105	-	-	-	-	-	87,500 1.2	237,500	
.7 JTA Premium Transit and Fixed Guideway Service	JTA	-	-	-	-	-	-	-	440,000	-	110,000	-	550,000	
.8 JTA Transit Development Plan Update	JTA	-	-	-	-	-	-	-	16,000	-	4,000	-	20,000	
9 JTA Transit Vision	JTA	-	-	-	-	-	-	-	56,000	-	14,000	-	70,000	
10 JTA Develop Transit Educational Campaign	JTA	-	-	-	-	-	-	-	60,000	-	15,000	-	75,000	
1 JTA General Transit and Regional Planning	JTA	-	-	-	-	-	-	-	160,000	-	40,000	-	200,000	
12 JTA Sustainability Program	JTA	-	-	-	-	-	-	-	120,000	-	30,000	-	150,000	
3 JTA Strategic Technology Planning	JTA	-	-	-	-	-	-	-	40,000	-	10,000	-	50,000	
4 Transit Oriented Development	JTA	-	-	-	-	-	-	-	-	-	909,846		909,846	
5 JTA Transit Oriented Development (TOD) Planning	JTA	-	-	-	-	-	-	-	80,000	-	20,000	-	100,000	
6 JTA Transit Model Enhancements	JTA	-	-	-		-	-	-	40,000	-	10,000	-	50,000	
7 JTA Organizational Improvement	JTA	-	-	-	-	-	-	-	70,400	-	17,600	-	88,000	
8 JTA Transit Asset Management Plan (TAMP) Update	JTA	-	-	-	-	-	-	-	20,000	-	5,000		25,000	
19 JTA Operations Training Plan	JTA	-	-	-	-	-	-	-	40,000	-	10,000	-	50,000	
20 JTA Automation Planning	JTA	-	-	-	-	-	-	-	64,000	-	16,000		80,000	
21 JTA Transit Facilities, ADA and DBE Planning	JTA	-	-	-	-	-	-	-	120,000	-	30,000		150,000	
TOTAL		2,688,470	1,466,130	170,000	4,324,600	781,455	366,816	91,704	1,326,400	•	1,241,446	525,763	7,876,729	
Local Assessment														

UPWP FOR FISCAL YEARS 2022/23 THROUGH 2023/24 - ADOPTED MAY 12, 2022 MOD#1 1/18/23 MOD #2 2/23/23 MOD #3 3/28/23 AMEND #1 5/11/23 AMEND #2 9/14/23

208

		Ŭ		FHWA			F74	Section 5	207		I	
			-	FHWA		Non Cash	FIA	Section 5	307		TOTAL without Non Cash	1
sk Name	Responsible Agency	PL	SU	CMAQ	Total	Match 18.07%	Federal 80%	State 10%	Local 10%	Local/Other	Match	Consultant Serv
CTION 1 ADMINISTRATION												
.1 Program Administration	NFTPO	820,000	-	-	820,000	148,174	-	-	-	198,000	1,018,000	
.3 Training/Travel	NFTPO	-	-	-	-	-	-	-	-	50,000 ¹	50,000	
.4 Unified Planning Work Program	NFTPO	50,000	-	-	50,000	9,035	-	-	-	-	50,000	1
.5 General Consultant Services	NFTPO	135,598	135,964	9,694	281,256	50,823	-	-	-	-	281,256	281,
.6 Annual Audit	NFTPO	-	-	-	-	-	-	-	-	25,000	25,000	20
CTION 2 DATA COLLECTION												
.1 Data Analytic Platform Update	NFTPO	100,000	200,000	-	300,000	54,210	-	-	-	-	300,000	300
CTION 3 TRANSPORTATION IMPROVEMENT PROGRAM												
.1 Transportation Improvement Program	NFTPO	54,600	-	-	54,600	9,866	-	-	-	-	54,600	
.2 List of Priority Projects	NFTPO	5,000	-	-	5,000	904	-	-	-	-	5,000	1
CTION 4 LONG RANGE TRANSPORTATION PLAN												
.1 GIS/Model Update/Maintenance	NFTPO	175,000	-	-	175,000	31,623	-	-	-	-	175,000	50
.2 Establishing Performance Targets	NFTPO	-	5,000	-	5,000	904	-	-	-	-	5,000	
.3 2045 LRTP Plan Amendments & Modifications	NFTPO	-	10,000	-	10,000	1,807	-	-	-	-	10,000	1
.4 Efficient Transportation Decision Making	NFTPO	5,000	-	-	5,000	904	-	-	-	-	5,000	l
CTION 5 SPECIAL PROJECTS												
.1 Annual Mobility Report	NFTPO	20,000	55,000	-	75,000	13,553	-	-	-	-	75,000	75
5 Regional Freight Study	NFTPO	107,000	43,000	-	150,000	27,105	-	-	-	-	150,000	150
6 Moncrief Rd Corridor Study	NFTPO	75,000	-	-	75,000	13,553	-	-	-	-	75,000	75
7 Keystone Heights Smart City Master Plan	NFTPO	100,000	-	-	100,000	18,070	-	-	-	-	100,000	100
3 Smart St. Augustine Performance Measure Evaluation	NFTPO	50,000	-	-	50,000	9,035	-	-	-	-	50,000	50
9 CR 210 Interchange Traffic Study	NFTPO	50,000	18,865	31,135	100,000	18,070	-	-	-	-	100,000	100
) JAXPORT Terminal Optimization Study	NFTPO NFTPO	100,000 75,000	-	-	100,000 75,000	18,070 13,553	-	-	-	-	100,000 75,000	100
1 Pedestrian & Bicycle Corridor Safety Studies	NETPO	50.000			50.000						50.000	75
2 Orange Park Mobility Fee Plan Study 3 Congestion Management Process Update	NETPO	125,000	-	-	125,000	9,035 22,588	-	-	-	-	125,000	125
4 Alignment Feasibility Study for the Southern Section of Core-2 Coast Trail	NFTPO	100,000	-	-	123,000	18,070	-	-	-	-	100,000	123
5 First/Last-Mile Pedestrian Safety Improvements for Transit Study	NFTPO	100,000	-	-	100,000	18,070					100,000	100
CTION 6 PUBLIC INVOLVEMENT	11 11 0	100,000			100,000	10,010					100,000	
1 Public Involvement Program	NFTPO	335,000	-	-	335,000	60,535	-	-	-	60,000 ¹	395,000	210
	NITFO	333,000	-	-	333,000	00,555	-	-	-	00,000	335,000	210
CTION 7 SYSTEMS PLANNING	NETRO	45.000			45.000	0.420				5 000	50.000	
1 Bicycle/Pedestrian Faculties Planning 2 First Coast Commuter Services	NFTPO NFTPO	45,000	-	- 20,000	45,000 20,000	8,132 3,614	-	-	-	5,000	50,000 20,000	1
.3 Transit Planning for the St. Augustine UA	NFTPO	60.000	-	20,000	60.000	10,842	-	-	-	-	60,000	60
4 Smart North Florida Coalition	NFTPO	00,000	175,000	-	175,000	31,623	-	-	-	75.000	250,000	175
5 Clean Fuels Coalition	NETPO	-	-	150,000	150,000	27,105	_	-	-	87,500 1,2	237,500	97
7 JTA Premium Transit and Fixed Guideway Service	JTA	-	-	-	-	-	440,000	-	110,000	-	550,000	540
.8 JTA Transit Development Plan Update	JTA	-	-	-	-	-	16,000	-	4,000	-	20,000	20
.9 JTA Transit Vision	JTA	-	-	-	-	-	56,000	-	14,000	-	70,000	70
10 JTA Develop Transit Educational Campaign	JTA	-	-	-	-	-	60,000	-	15,000	-	75,000	67
11 JTA General Transit and Regional Planning	JTA	-	-	-	-	-	160,000	-	40,000	-	200,000	200
12 JTA Sustainability Program	JTA	-	-	-	-	-	120,000	-	30,000	-	150,000	150
13 JTA Strategic Technology Planning	JTA	-	-	-	-	-	40,000	-	10,000	-	50,000	45
14 Transit Oriented Development	JTA	-	-	-	-	-	-	-	-	909,846	909,846	909
15 JTA Transit Oriented Development (TOD) Planning	JTA	-	-	-	-	-	80,000	-	20,000	-	100,000	100
16 JTA Transit Model Enhancements	JTA	-	-	-	-	-	40,000	-	10,000	-	50,000	50
17 JTA Organizational Improvement	JTA	-	-	-	-	-	70,400	-	17,600	-	88,000	88
18 JTA Transit Asset Management Plan (TAMP) Update 19 JTA Operations Training Plan	JTA	-	-	-		-	20,000 40.000	-	5,000		25,000	25
	JTA JTA	-	-	-	-	-	40,000	-	10,000 16,000	-	50,000 80,000	45
20 JTA Automation Planning 21 JTA Transit Facilities, ADA and DBE Planning	JTA	-	-	-	-	-	64,000	-	30,000		150.000	150
TOTAL	JIA	2,737,198	642,829	210,829	3,590,856	648,868	1,326,400	-	30,000 331,600	1,410,346	6,659,202	4,829
		2,101,130	042,023	210,023	3,000,000	040,000	.,010,400		301,000	., 110,040	0,000,202	4,023
1 Local Assessment												

Appendix A: District Planning Activities

FDOT District 2 Planning Activities 2020-2021

Unified Planning Work Programs 2022-2024

FDOT District 2 Planning Activities

District 2 Planning Activities encompass continuing, cooperative, comprehensive efforts to coordinate state, district, regional and local transportation planning in the areas of policy planning, statistics, environmental, safety and system planning. The planning activities include implementing policies, rules and procedures from the Federal legislation and the State of Florida, including the State's Transportation Plan (FTP) that provides a strategic approach to transportation investments for state, regional and local priorities. District Planning Activities also include multidiscipline activities and initiatives within our own District team.

Update Florida Transportation Plan (FTP) and the Strategic Highway Safety Plan (SHSP) and Strategic Intermodal System (SIS) Policy Plan 2021

The Strategic Highway Safety Plan

The Strategic Highway Safety Plan (SHSP) was updated in 2021.

The SHSP can be accessed at: Florida's 2021 - 2025 Strategic Highway Safety Plan (SHSP). We invite you to view and share the updated SHSP with your partners, employees, family, and friends.

Our collaborative effort has resulted in a statewide plan that provides a framework for eliminating fatalities and serious injuries on all public roads. This SHSP:

- Introduces the Safe System approach, which acknowledges that humans make mistakes, the 0 human body is vulnerable, and that we should design and operate our transportation system to ensure that if crashes do occur, they do not result in serious human injury.
- 0 Recognizes the complexity of crashes and categorizes emphasis areas into three components: roadway; road user, including demographics and mode of travel; and road user behavior.
- Expands our strategies beyond the 4Es of traffic safety: Engineering, Education, Enforcement, and 0 Emergency Response to include the 4Is: Information Intelligence, Innovation, Insight into Communities, and Investments and Policies

FTP

The FTP Policy Plan Element, Performance Element and Vision Element was updated in 2021.

Virtual workshops and public comment on the Plan updates were run concurrently with the update of the Strategic Highway Safety Plan timeline.

A link to the updated FTP plan information is included here:

www.floridatransportationplan.com

UPWP FOR FISCAL YEARS 2022/23 THROUGH 2023/24 - ADOPTED MAY 12, 2022 MOD#1 1/18/23 MOD #2 2/23/23 MOD #3 3/28/23

The FTP encompasses a Vision Element and a Policy Element that supports and is similar to the Long Range Plans for the MPOs. The FTP vision element provides a longer-term view of major trends, uncertainties, opportunities and outcomes showing the future of Florida's transportation system for the next 50 years. The FTP Policy element defines goals, objectives and strategies for Florida's transportation future over the next 25 years. The policy element provides guidance to state, regional and local transportation partners in making transportation decisions.

District 2 held virtual regional workshops for outreach, coordination and comment on the update of both plans with our MPOs and communities.

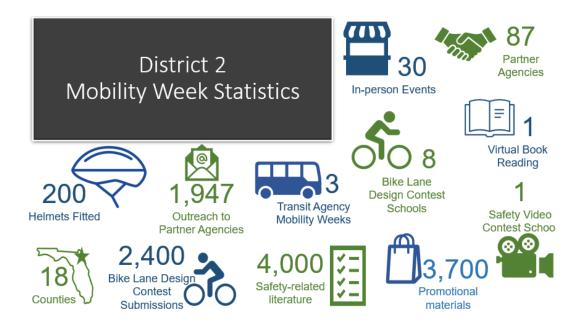
The visions and goals of the FTP and the MPO's Unified Planning Work Program (UPWP) support each other.

Bicycle and Pedestrian Activities

District 2 Bicycle Pedestrian Coordinator reviews and identifies possible opportunities to add bicycle and sidewalk accommodations to resurfacing and capacity projects. The District reviews and identifies safety issues to recommend additional programs or grant opportunities. The District coordinates the FDOT plans and projects with the MPOs and the local municipalities. Local municipalities have staff on the Electronic Review Comments (ERC) portal access to comment on project plan reviews proposed in their jurisdiction.

The District participates on the local Community Traffic Safety Teams and held our District 2 Mobility Week activities during Annual Mobility Week October 29 through November 5, 2021.

The summary of metrics for our district sponsored activities and partnerships is represented below:



UPWP FOR FISCAL YEARS 2022/23 THROUGH 2023/24 - ADOPTED MAY 12, 2022 MOD#1 1/18/23 MOD #2 2/23/23 MOD #3 3/28/23

AMEND #1 5/11/23

We are implementing a District Wide Bicycle Pedestrian Master Plan, utilizing shape files and data from all 18 counties in the District. The Plan will encompass existing plans from municipalities and build upon the Bicycle Pedestrian Gap Study. We anticipate an adopted District Wide Bicycle Pedestrian Master Plan in 2022

District 2 updated Bicycle/Pedestrian Gap Study website:

Bicycle/Pedestrian LOS (hdrgateway.com)

ITS Planning

District 2 has a robust IT'S planning program, managed out of the Traffic Operations division. In addition to the Transportation Management Center (TMC) partnership with the NF TPO and FDOT, Blue Toad deployment and data collection has expanded to not only the NF TPO four counties, also has expanded to the Gainesville MTPO urban area.

District 2 staff work together with other agencies to provide safe, efficient travel throughout the regional within the Regional Transportation Management Centers (TMCs); one in Jacksonville and one in Gainesville.

ITS is continually evolving in District 2 with the Road Rangers service patrol program, Dynamic Message signing and 511 travel information. There is currently a campaign and funding program in North East Florida TPO planning boundary for the Wrong Way Driving (WWD) mitigation; The District has begun installation of LED wrong way signs to alert motorists on those off-ramps associated with highest wrong way driving crashes.

The ITS architecture in District 2 includes ITS projects planned for short, medium and long term implementation. The website for specific projects related to ITS in District 2 can be found at:

Corridor Planning Studies/Multi Modal Transportation Studies

The District conducts and provides technical assistance for corridor studies, sub-area studies and other special transportation analysis needed to identify local traffic patterns and transportation needs and to evaluate and recommend improvements to meet those needs. District staff coordinates with local governments, the Jacksonville Transportation Authority (JTA), the Gainesville Regional Transit System (RTS), the North Florida TPO and the Gainesville MTPO in development and review of planning and design of highway and premium transit projects. The results may range from a set of short-term recommended improvements that address specific problems to a long-range comprehensive action plan for improving a corridor. Project studies are both on and off the State highway system.

The results of corridor studies may range from a set of short-term recommended improvements that address specific problems to a long-range comprehensive action plan for improving a corridor. Project studies are both on and off the State highway system. District 2 currently has an active studies on I-95 from I-10 to the Georgia State line and I-75 from District 5 to I-10.

Regional Transportation Planning Coordination

Furthering the language and mandate of the Fact Act and previous Federal transportation bill language, District 2 supports and participates in all levels of regional coordination and proposed activities among the TPOs and local governments and the MPOAC.

The District provides ongoing technical and policy advisory assistance to the TPOs and counties in District 2 with regard to TRIP (Transportation Regional Incentive Program) as well as meetings and workshops that assist any regional coordination efforts. The District is represented at the North FL Regional Council Board and attends the Board meetings.

In 2021, the District participated in a resiliency study with the City of Jacksonville and the District P/EMO office participated in the statewide Resilience Peer Exchange. District 2 Planning has a representative on the Alternative Fuel Corridor Application as a coordinator.

Level of Service

The District provides an annual capacity review, entitled District Two Level of Service Report, where the District identifies the roadway level of service for existing and future years, determining planning level of needs and timing of improvements. A level of service analysis is conducted for all State highway system (SHS) and SIS designated facilities for the 18 counties in District 2. The District participates on level of service committees for the TPOs in District 2 and, provides support data and statistical data in report form and GIS mapping.

Transportation Performance Measures and Update of the FDOT Sourcebook

District 2 provides technical assistance and assists with policy implementation in partnership with the MPOs regarding adoption schedules, data reporting and implementation of Transportation Performance Measures (TPM).

The Department set Performance Targets and adopted measures in cooperation with Federal Highway Administration (FHWA) guidelines and Highway Safety Improvement Program (MAP-21), FAST Act). The MPOs had the option of adopting the State's targets or, developing their own. The MPOs in District 2 have adopted the State's performance measures and targets according to the adoption schedules. Completed by the deadlines. The MPOs Transportation Improvement Programs (TIPs) and Transportation Plans (LRTP) reflect a performance based planning process. The District provided the Central Office performance reporting data to the MPOs and provided guidance and assistance on the timelines for 2021.

FDOT Sourcebook Update 2021

This tool provides a single, trusted source for FDOT performance measures and trends charts and data. The *FDOT Source Book* reflects the department's commitment to safety, mobility, and innovation. Through a series of critical indicators measuring Florida's transportation system performance, FDOT and our transportation partners can access FDOT's trusted data source for enhanced reporting on essential safety measures and mobility performance trends that affect travel demand.

The online Source Book contains all measures and trends reported in the previous print versions of the Source Book. This new format allows for interactive and customized reporting of measures by year, area type and roadway network. New features are:

- Segment-level visualization for the State Highway System, Strategic Intermodal System, and National Highway System,
- New congestion metrics that report on congestion conditions for 100% of travel (i.e. Heavy, Mild, and Uncongested),

- Reporting by individual counties and districtsMeasures presented for individual transit agencies, seaports, and airports, and
- Capabilities to download granular data or charts for most measures, as needed.

2020 changed the way we travel and commute as evident by the percent of Florida residents working from home more than doubling. The *FDOT Source Book* accounts for these phenomena while providing insight into the state of Florida's transportation system.

Link to the FDOT Source Book:

https://www.fdot.gov/planning/fto/documents.shtm

Appendix B: Resolution of Adoption

PLAN, FUND, MOBILIZE.



RESOLUTION 2022-2 ADOPTING THE UNIFIED PLANNING WORK PROGRAM FOR FISCAL YEARS 2022/23 THROUGH 2023/24

WHEREAS, the North Florida Transportation Planning Organization is the designated and constituted body responsible for the urban transportation planning and programming process for the Jacksonville and St. Augustine Urbanized Areas; and

WHEREAS, the North Florida Transportation Planning Organization has in accordance with 23 CFR Section 450.108 (c) and Section 339.175(9) (a) (2), *Florida Statutes*, developed a Unified Planning Work Program for Fiscal Years 2022/23 through 2023/24;

WHEREAS, concurrent with the approval of the Unified Planning Work Program, pursuant to 23 U.S.C. 134, 23 of the Code of Federal Regulations § 450 and Section 339.175, Florida Statutes the Florida Department of Transportation and the North Florida Transportation Planning Organization will execute a *Metropolitan Planning Agreement* clearly identifying roles and responsibilities for cooperatively carrying out the Federal Highway Administration's portion of the metropolitan planning process and accomplishing the transportation planning requirements of state and federal law.

NOW, THEREFORE, BE IT RESOLVED that the North Florida Transportation Planning Organization approves and endorses this Unified Planning Work Program for Fiscal Years 2022/23 through 2023/24.

Adopted by the North Florida Transportation Planning Organization in regular meeting assembled in the City of Jacksonville the 12th day of May 2022.

ATTEST:

Uef Biel

The Honorable Wayne Bolla, Chairman

Jeff Sheffield, Executive Director

UPWP FOR FISCAL YEARS 2022/23 THROUGH 2023/24 - ADOPTED MAY 12, 2022 MOD#1 1/18/23 MOD #2 2/23/23 MOD #3 3/28/23

AMEND #1 5/11/23

Appendix C: Statements and Assurances

FLORIDA DEPARTMENT OF TRANSPORTATION UNIFIED PLANNING WORK PROGRAM (UPWP) STATEMENTS AND ASSURANCES

DEBARMENT and SUSPENSION CERTIFICATION

As required by the USDOT regulation on Governmentwide Debarment and Suspension at 49 CFR 29.510

- (1) The North Florida TPO hereby certifies to the best of its knowledge and belief, that it and its principals:
 - (a) Are not presently debarred, suspended, proposed for debarment, declared ineligible, or voluntarily excluded from covered transactions by any federal department or agency;
 - (b) Have not, within a three-year period preceding this proposal, been convicted of or had a civil judgment rendered against them for commission of fraud or a criminal offense in connection with obtaining, attempting to obtain, or performing a public (federal, state or local) transaction or contract under a public transaction, violation of federal or state antitrust statutes; or commission of embezzlement, theft, forgery, bribery, falsification or destruction of records, making false statements, or receiving stolen property;
 - (c) Are not presently indicted for or otherwise criminally or civilly charged by a governmental entity (federal, state or local) with commission of any of the offenses listed in paragraph (b) of this certification; and
 - (d) Have not, within a three-year period preceding this certification, had one or more public transactions (federal, state or local) terminated for cause or default.
- (2) The North Florida TPO also hereby certifies that if, later, it becomes aware of any information contradicting the statements of paragraphs (a) through (d) above, it will promptly provide that information to the U.S.D.O.T.

Name: Wayne Bolla Title: Chair May 12, 2022 Date

UPWP FOR FISCAL YEARS 2022/23 THROUGH 2023/24 - ADOPTED MAY 12, 2022 MOD#1 1/18/23 MOD #2 2/23/23 MOD #3 3/28/23

AMEND #1 5/11/23

FLORIDA DEPARTMENT OF TRANSPORTATION UNIFIED PLANNING WORK PROGRAM (UPWP) STATEMENTS AND ASSURANCES

LOBBYING CERTIFICATION for GRANTS, LOANS and COOPERATIVE AGREEMENTS

In accordance with Section 1352 of Title 31, United States Code, it is the policy of the North Florida TPO that:

- (1) No Federal or state appropriated funds have been paid or will be paid by or on behalf of the North Florida TPO, to any person for influencing or attempting to influence an officer or employee of any Federal or state agency, or a member of Congress or the state legislature in connection with the awarding of any Federal or state contract, the making of any Federal or state grant, the making of any Federal or state loan, extension, continuation, renewal, amendment, or modification of any Federal or state contract, grant, loan, or cooperative agreement.
- (2) If any funds other than Federal appropriated funds have been paid or will be paid to any person for influencing or attempting to influence an officer or employee of any Federal agency, a Member of Congress, an officer or employee of Congress, or an employee of a Member of Congress in connection with this Federal contract, grant, loan or cooperative agreement, the undersigned shall complete and submit Standard Form-LLL, "Disclosure Form to Report Lobbying," in accordance with its instructions.
- (3) The North Florida TPO shall require that the language of this certification be included in the award documents for all subawards at all tiers (including subgrants and contracts and subcontracts under grants, subgrants, loans, and cooperative agreement), which exceeds \$100,000, and that all such subrecipients shall certify and disclose accordingly.
- (4) This certification is a material representation of fact upon which reliance was placed when this transaction was made or entered into. Submission of this certification is a prerequisite for making or entering into this transaction imposed by Section 1352, Title 31, U.S. Code. Any person who fails to file the required certification shall be subject to a civil penalty of not less than \$10,000 and not more than \$100,000 for each failure.

Name: Wayne Bolla Title: Chair

05/12/2022 Date

UPWP FOR FISCAL YEARS 2022/23 THROUGH 2023/24 - ADOPTED MAY 12, 2022 MOD#1 1/18/23 MOD #2 2/23/23 MOD #3 3/28/23 220 AMEND #1 5/11/23

UPWP FOR FISCAL YEARS 2022/23 THROUGH 2023/24 - ADOPTED MAY 12, 2022 MOD#1 1/18/23 MOD #2 2/23/23 MOD #3 3/28/23 AMEND #1 5/11/23 AMEND #2 9/14/23

UNIFIED PLANNING WORK PROGRAM (UPWP) STATEMENTS AND ASSURANCES

DISADVANTAGED BUSINESS ENTERPRISE UTILIZATION

It is the policy of the North Florida TPO that disadvantaged businesses, as defined by 49 Code of Federal Regulations, Part 26, shall have an opportunity to participate in the performance of MPO contracts in a nondiscriminatory environment. The objectives of the Disadvantaged Business Enterprise Program are to ensure non-discrimination in the award and administration of contracts, ensure firms fully meet eligibility standards, help remove barriers to participation, create a level playing field, assist in development of a firm so it can compete successfully outside of the program, provide flexibility, and ensure narrow tailoring of the program.

The North Florida TPO, and its consultants shall take all necessary and reasonable steps to ensure that disadvantaged businesses have an opportunity to compete for and perform the contract work of the North Florida TPO, in a non-discriminatory environment.

The North Florida TPO shall require its consultants to not discriminate on the basis of race, color, national origin and sex in the award and performance of its contracts. This policy covers in part the applicable federal regulations and the applicable statutory references contained therein for the Disadvantaged Business Enterprise Program Plan, Chapters 337 and 339, Florida Statutes, and Rule Chapter 14-78, Florida Administrative Code

WABall

Name: Wayne Bolla Title: Chair 05/12/2022 Date

UNIFIED PLANNING WORK PROGRAM (UPWP) STATEMENTS AND ASSURANCES

TITLE VI/ NONDISCRIMINATION ASSURANCE

Pursuant to Section 9 of US DOT Order 1050.2A, the North Florida TPO assures the Florida Department of Transportation (FDOT) that no person shall on the basis of race, color, national origin, sex, age, disability, family or religious status, as provided by Title VI of the Civil Rights Act of 1964, the Civil Rights Restoration Act of 1987, the Florida Civil Rights Act of 1992 and other nondiscrimination authorities be excluded from participation in, be denied the benefits of, or be otherwise subjected to discrimination or retaliation under any program or activity.

The North Florida TPO further assures FDOT that it will undertake the following with respect to its programs and activities:

- Designate a Title VI Liaison that has a responsible position within the organization and access to the Recipient's Chief Executive Officer.
- Issue a policy statement signed by the Chief Executive Officer, which expresses its commitment to the nondiscrimination provisions of Title VI. The policy statement shall be circulated throughout the Recipient's organization and to the general public. Such information shall be published where appropriate in languages other than English.
- Insert the clauses of Appendices A and E of this agreement in every contract subject to the Acts and the Regulations
- Develop a complaint process and attempt to resolve complaints of discrimination against sub-recipients. Complaints against the Recipient shall immediately be forwarded to the FDOT District Title VI Coordinator.
- 5. Participate in training offered on Title VI and other nondiscrimination requirements.
- If reviewed by FDOT or USDOT, take affirmative action to correct any deficiencies found within a reasonable time period, not to exceed ninety (90) calendar days.
- Have a process to collect racial and ethnic data on persons impacted by your agency's programs.

THIS ASSURANCE is given in consideration of and for the purpose of obtaining any and all federal funds, grants, loans, contracts, properties, discounts or other federal financial assistance under all programs and activities and is binding. The person whose signature appears below is authorized to sign this assurance on behalf of the Recipient.

Name: Wayne Bolla Title: Chair

05/12/2022 Date

UPWP FOR FISCAL YEARS 2022/23 THROUGH 2023/24 - ADOPTED MAY 12, 2022 MOD#1 1/18/23 MOD #2 2/23/23 MOD #3 3/28/23

AMEND #1 5/11/23 AMEND #2 9/14/23

FLORIDA DEPARTMENT OF TRANSPORTATION UNIFIED PLANNING WORK PROGRAM (UPWP) STATEMENTS AND ASSURANCES

525-010-08 POLICY PLANNING 05/18

APPENDICES A and E

During the performance of this contract, the contractor, for itself, its assignees and successors in interest (hereinafter referred to as the "Contractor") agrees as follows:

- (1) Compliance with Regulations: The Contractor shall comply with the Regulations relative to nondiscrimination in Federally-assisted programs of the U.S. Department of Transportation (hereinafter, "USDOT") Title 49, Code of Federal Regulations, Part 21, as they may be amended from time to time, (hereinafter referred to as the Regulations), which are herein incorporated by reference and made a part of this Agreement.
- (2) Nondiscrimination: The Contractor, with regard to the work performed during the contract, shall not discriminate on the basis of race, color, national origin, sex, age, disability, religion or family status in the selection and retention of subcontractors, including procurements of materials and leases of equipment. The Contractor shall not participate either directly or indirectly in the discrimination prohibited by section 21.5 of the Regulations, including employment practices when the contract covers a program set forth in Appendix B of the Regulations.
- (3) Solicitations for Subcontractors, including Procurements of Materials and Equipment: In all solicitations made by the Contractor, either by competitive bidding or negotiation for work to be performed under a subcontract, including procurements of materials or leases of equipment; each potential subcontractor or supplier shall be notified by the Contractor of the Contractor's obligations under this contract and the Regulations relative to nondiscrimination on the basis of race, color, national origin, sex, age, disability, religion or family status.
- (4) Information and Reports: The Contractor shall provide all information and reports required by the Regulations or directives issued pursuant thereto, and shall permit access to its books, records, accounts, other sources of information, and its facilities as may be determined by the *Florida Department of Transportation*, the *Federal Highway Administration, Federal Transit Administration, Federal Aviation Administration, and/or the Federal Motor Carrier Safety Administration* to be pertinent to ascertain compliance with such Regulations, orders and instructions. Where any information required of a Contractor is in the exclusive possession of another who fails or refuses to furnish this information the Contractor shall so certify to the *Florida Department of Transportation*, the *Federal Transit Administration, Federal Transit Administration, Federal Motor Carrier Safety Administration, Federal Motor Carrier Safety Administration, Federal Transit Administration, and/or the Federal Notor Carrier Safety Administration, Federal Transit Administration, Federal Aviation Administration, and/or the Federal Motor Carrier Safety Administration, Federal Transit Administration, Federal Aviation Administration, and/or the Federal Motor Carrier Safety Administration as appropriate, and shall set forth what efforts it has made to obtain the information.*
- (5) Sanctions for Noncompliance: In the event of the Contractor's noncompliance with the nondiscrimination provisions of this contract, the Florida Department of Transportation shall impose such contract sanctions as it or the Federal Highway Administration, Federal Transit Administration, Federal Aviation Administration, and/or the Federal Motor Carrier Safety Administration may determine to be appropriate, including, but not limited to:
 - Withholding of payments to the Contractor under the contract until the Contractor complies, and/or
 - b. Cancellation, termination or suspension of the contract, in whole or in part.

UPWP FOR FISCAL YEARS 2022/23 THROUGH 2023/24 - ADOPTED MAY 12, 2022 MOD#1 1/18/23 MOD #2 2/23/23 MOD #3 3/28/23

AMEND #1 5/11/23 AMEND #2 9/14/23

UNIFIED PLANNING WORK PROGRAM (UPWP) STATEMENTS AND ASSURANCES

- (6) Incorporation of Provisions: The Contractor shall include the provisions of paragraphs (1) through (7) in every subcontract, including procurements of materials and leases of equipment, unless exempt by the Regulations, or directives issued pursuant thereto. The Contractor shall take such action with respect to any subcontract or procurement as the Florida Department of Transportation, the Federal Highway Administration, Federal Transit Administration, Federal Aviation Administration, and/or the Federal Motor Carrier Safety Administration may direct as a means of enforcing such provisions including sanctions for noncompliance. In the event a Contractor becomes involved in, or is threatened with, litigation with a subcontractor or supplier as a result of such direction, the Contractor may request the Florida Department of Transportation to protect the interests of the Florida Department of Transportation, and, in addition, the Contractor may request the United States to enter into such litigation to protect the interests of the United States.
- (7) Compliance with Nondiscrimination Statutes and Authorities: Title VI of the Civil Rights Act of 1964 (42 U.S.C. § 2000d et seq., 78 stat. 252), (prohibits discrimination on the basis of race, color, national origin); and 49 CFR Part 21; The Uniform Relocation Assistance and Real Property Acquisition Policies Act of 1970, (42 U.S.C. § 4601), (prohibits unfair treatment of persons displaced or whose property has been acquired because of Federal or Federal-aid programs and projects); Federal-Aid Highway Act of 1973, (23 U.S.C. § 324 et seq.), (prohibits discrimination on the basis of sex); Section 504 of the Rehabilitation Act of 1973. (29 U.S.C. § 794 et seq.), as amended, (prohibits discrimination on the basis of disability); and 49 CFR Part 27; The Age Discrimination Act of 1975, as amended, (42 U.S.C. § 6101 et seq.), (prohibits discrimination on the basis of age); Airport and Airway Improvement Act of 1982, (49 USC § 471, Section 47123), as amended, (prohibits discrimination based on race, creed, color, national origin, or sex); The Civil Rights Restoration Act of 1987, (PL 100-209), (Broadened the scope, coverage and applicability of Title VI of the Civil Rights Act of 1964, The Age Discrimination Act of 1975 and Section 504 of the Rehabilitation Act of 1973, by expanding the definition of the terms "programs or activities" to include all of the programs or activities of the Federal-aid recipients, sub-recipients and contractors, whether such programs or activities are Federally funded or not); Titles II and III of the Americans with Disabilities Act, which prohibit discrimination on the basis of disability in the operation of public entities, public and private transportation systems, places of public accommodation, and certain testing entities (42 U.S.C. §§ 12131 -- 12189) as implemented by Department of Transportation regulations at 49 C.F.R. parts 37 and 38; The Federal Aviation Administration's Non-discrimination statute (49 U.S.C. § 47123) (prohibits discrimination on the basis of race, color, national origin, and sex); Executive Order 12898, Federal Actions to Address Environmental Justice in Minority Populations and Low-Income Populations, which ensures nondiscrimination against minority populations by discouraging programs, policies, and activities with disproportionately high and adverse human health or environmental effects on minority and low-income populations; Executive Order 13166, Improving Access to Services for Persons with Limited English Proficiency, and resulting agency guidance, national origin discrimination includes discrimination because of limited English proficiency (LEP). To ensure compliance with Title VI, you must take reasonable steps to ensure that LEP persons have meaningful access to your programs (70 Fed. Reg. at 74087 to 74100); Title IX of the Education Amendments of 1972, as amended, which prohibits you from discriminating because of sex in education programs or activities (20 U.S.C. 1681 et seq)

Appendix D: UPWP Comments

UPWP FOR FISCAL YEARS 2022/23 THROUGH 2023/24 - ADOPTED MAY 12, 2022 MOD#1 1/18/23 MOD #2 2/23/23 MOD #3 3/28/23 AMEND #1 5/11/23

Commenter	Page	Comment	North Florida TPO Response
FHWA	Document	Is NFTPO responsible for the completion of all required task?	Yes, unless indicated otherwise in the responsible agency section for each sub task.
FHWA	Document	The entire Final UPWP should have the responsible agency or and consultant listed in the text title Headings (Responsible Agency) North Florida Transportation Planning Organization that may involve consultant participation should provide enough detail (such as project scope, work to be accomplished for each project, anticipated completion dates and project costs) about what the consultant responsibilities are concerning the activities to be undertaken using federal-aid funds. If that is not possible at this time, prior to the MPO's use PL/SU/CMAQ funds for these types of planning projects or activities, the District should forward a copy of the scope of services, the anticipated cost and completion date to FHWA for review. It will continue to be the responsibility of the District and MPO to ensure that all activities undertaken as part of these tasks are eligible and are allowable costs. The Task tables include funding for consultants' activities but no mention of this in the language for Responsible Agency	Responsible agency has been included in title heading. Language added to indicate which subtasks utilize North Florida TPO general consultants.

Commenter	Page	Comment	North Florida TPO Response
FHWA	17	4th paragraph: CPG discussion. Please correct the narrative for the following: ""These funds are annually apportioned to FDOT as the direct recipient and allocated to the TPO by FDOT utilizing formulas approved coordinated by the MPOs, FDOT, and FHWA, and approved by FHWA and FTA in accordance with 23 CFR 420.109 and 49 U.S.C. Chapter 53. The FDOT is fulfilling the CPG's required 18.07% non-federal share (match) using Transportation Development Toll Revenue Expenditures as credits for as a soft match as permitted by 23 CFR USC 120(j) and FTA C 8100.1"	Agree. Text updated to reflect changes.
FHWA	Document	When submitting the final UPWP for approval, please include a copy of all the reviewing agencies' comments and how the MPO addressed each comment. This can be included as an appendix in the UPWP.	Comments and responses have been included in Appendix D.
FHWA	Document	Acronyms add CPG	Agree. CPG added to the list of acronyms.
FHWA	Document	New Federal Project Number 0050-060-M	Agree. Federal project number included.
FHWA	Document	Signed and approved resolution approving the final UPWP	The signed version will be included in the final submittal to the district on May 15, 2022.

Commenter	Page	Comment	North Florida TPO Response
FHWA	Document	Please include signed and approved cost analysis.	The signed version will be included in the final submittal to the district on May 15, 2022.
FHWA	Document	All Agreements or Certifications including Debarment and Suspension, Contracts, Grants, and Cooperative Agreements, Title VI Nondiscrimination Policy Statement and Disadvantaged Business Enterprise (DBE) statements should be signed and dated and included in the final copy of the document.	The signed version will be included in the final submittal to the district on May 15, 2022.
FHWA	Document	Please note that any equipment purchases equal to or greater than \$5,000 must have prior review and approval from FHWA unless the UPWP contains sufficient detailed information for this review. Currently as drafted, this UPWP does not and will require this information to be submitted to FHWA for approval.	No major purchases are anticipated during this UPWP period. However, equipment purchases are funded through local funds only
FHWA	Document	Please note that individual professional membership are unallowable and that all training/meeting/conference participation must be reasonable, necessary and allowable to the transportation planning process.	2. Individual professional memberships and training/meeting/conference participations are funded through local funds only.
FDOT		1. Item C. Introduction	
		a. Discussion of local and regional planning priorities – The local and regional planning priorities are listed but are not discussed; and	Discussion added.

Commenter	Page	Comment	North Florida TPO Response
		 b. Discussion of soft match, including a definition and the amount – i. The discussion of Soft Match is found in the Organization and Management Section (page 49), not in the Introduction 	Soft match discussion on page 17 of the Draft UPWP document in the introduction section. Also mentioned again in the Organization and Management section.
FDOT	184	 Item E. Work Program Task Sheets Purpose. Punctuation needed at the end of sentence 	Agree. Updated.
CAC Member	12	Cost Analysis Certification – correct signature date to 6/30/2022	Agree. Updated.
CAC Member	16	Word use: Recommend that the first word be "Biennially," as "bi-annually" can mean either "two times in a year" and "every two years."	Agree. Updated.
CAC Member	17	2nd paragraph, last sentence The slash between "cash" and "match" is not needed.	Agree. Updated.
CAC Member	17	3rd paragraph, first sentence Shouldn't the acronym for Consolidated Grant Program be CGP instead of CPG? It appears a few times in this paragraph.	CPG is correct. Added text to read "Consolidated Planning Grant Program (CPG)"
CAC Member	17	Status of Transportation Planning Suggest adding the word "by" after "Completed" to add clarity, as the reports were probably completed at various times during the year.	Agree. Updated.
CAC Member	18	Heading over bullet list "Ongoing studies to be completed in by June 2022 include the following:" Same as preceding comment.	Agree. Updated.
CAC Member	18	Bullet list Remove the close parenthesis at the end of US 17 (Green Cove Springs) Corridor Study)	Agree. Updated.

Commenter	Page	Comment	North Florida TPO Response
CAC Member	18	Planning Priorities – use a consistent font size, continues onto next page	Agree. Updated.
CAC Member	21	PL funded Work Tasks, Subtask 4.1 This should be "GIS" instead of "GID".	Agree. Updated.
CAC Member	23	FTA Section 5307 funded Work Tasks The first four task names have extraneous characters at the beginning of the names, either ".1" or ".".	Agree. Updated.
CAC Member	33	First full paragraph " underserved communities that have been denied such treatment, such as Black, Latino, and Indigenous and Native American persons, Asian and provides a whole-of-government approach" The words "Asian and" seem extraneous.	Agree. Updated.
CAC Member	33	2nd paragraph[a] "Americans Asians and Pacific Islanders" seems to make more sense.[b] The first sentence does not seem to be a sentence, just a list.	Agree. Updated. First sentence removed.
CAC Member	35	Paragraph continued from prior page, last sentence "More information on VPI is available here" Available where?	Agree. Updated.
CAC Member	35	Bottom of page – keep the heading "North Florida TPO" with its text.	Agree. Updated.
CAC Member	36	FLMA Coordination, at the end of the fourth line, remove the line-break.	Agree. Updated.

Commenter	Page	Comment	North Florida TPO Response
CAC Member	45	Committees "Several committees advise the North Florida TPO." Although the word "several" is used, only two committees are listed.	Agree. Updated.
CAC Member	46	UPWP Participants – please use only one font / font size	Agree. Updated.
CAC Member	48	Planning and Funding Agreements Suggest adding "Duval" to the list of counties within the boundaries.	Agree. Updated.
CAC Member	49	UPWP Development, second sentence "Members of the TPO Policy Board, Technical Coordinating Advisory Committee and Citizens Advisory Committee"	Agree. Updated.
CAC Member	49	UPWP Development, last paragraph Since some of these titles have commas within their names, suggest using semi-colons to separate them in the list.	Agree. Updated.
CAC Member	53, 54	Task 1 Administration funding table Use same format for the heading rows as the rest of the funding tables (see page 70). As presented, it is difficult to tell which funding applies to which contract.	Agree. Updated.
CAC Member	55	Required Activities [a] 2nd bullet – add closing parenthesis [b] 4th bullet – "Prepared and participate in annual" correct tense agreement	Agree. Updated.

Commenter	Page	Comment	North Florida TPO Response
CAC Member	56	 [a] Top of Page: Consider adding header, "Required Activities, continued" over the four bullet items at the top of the page. As presented, it looks like they go with "Responsible Agency NFTPO". [b] Milestones, 4th bullet – add closing parenthesis 	Agree. Updated.
CAC Member	66	Purpose, typo in 2nd sentence "Funding in is maintained in this task"	Agree. Updated.
CAC Member	69	Previous Work Completed Should "2018/18 Congestion Management Process" be 2017/18 or 2018/19?	Agree. Updated to 2018/2019
CAC Member	71	Previous Work, 3rd bullet Should "2018/18 Congestion Management Process" be 2017/18 or 2018/19?	Agree. Updated to 2018/2019
CAC Member	72	Top of page [a] Add "2.1 – Data Analytic Platforms Update, continued" [b] Add "Required Activities, continued" [c] Why the different bullet types?	Agree. Updated. Bullet types made consistent.
CAC Member	73	Task 2.1 Data Analytics, Fiscal Year 2022/23, header in green bar Should "Carryforward FY2122 5305(d)" be FY21/22 or FY2022? Comment applies on several similar pages.	Agree. Updated to FY21/22
CAC Member	82	Task 3.2 – Milestone, 2nd bullet Typo: "Committees in February 2031 2023, 2024"	Agree. Updated to "2023, 2024"
CAC Member	86	Task 4 – LRTP, Required Activities, 1st bullet Task 4.1 is GIS Model Update/Maintenance	Agree. Updated.
CAC Member	110	Task 5.4 Regional Alternative Fuels, Purpose Typo, delete the leading word "To"	Agree. Updated.

Commenter	Page	Comment	North Florida TPO Response
CAC Member	110	Task 5.4 Previous Work – When was this plan prepared?	Initial master plan was created in FY 2014.
CAC Member	116	Task 5.7 Blue Zone Analysis, Required Activities, 3rd bullet What is KABCO? It is not explained here or in the acronym list.	Added "KABCO Injury Scale" to text. It Is not an acronym. Not added to the list of acronyms.
CAC Member	118	Task 5.8 – SR 16 (Clay County) Corridor Study, Required Activities, 4th bullet Coordinate with the City of Jacksonville Clay County for public outreach	Agree. Updated.
CAC Member	128	Task 5.13 – SR 13 Bike/Ped Gap Analysis, Purpose Add "Road" after "Race Track"	Agree. Updated.
CAC Member	130	Task 5.14 – Regional Freight Study There are extraneous dots at the ends of several entries on this page.	Agree. Updated.
CAC Member	133	Task 6 Public Involvement, Previous Work Completed, 2nd bullet Spell out "Florida Times-Union"	Agree. Updated.
CAC Member	138	Task 6.1 – Public Involvement [a] Responsible Agency, 1st bullet: " and Technical Coordinating Advisory Committees" [b] Milestones, 1st bullet: correct years to "June 2023, 2024"	Agree. Updated.
CAC Member	143	Task 7 Systems Planning, Required Activities "Task 7.14 JTA Transit Oriented Development" add "JTA" to be consistent	Agree. Updated.
CAC Member	145	Task 7.1 – Bicycle/Pedestrian, Milestone, 1st bullet Correct years to "FY 2023, 2024"	Agree. Updated.

Commenter	Page	Comment	North Florida TPO Response
CAC Member	149	Task 7.3 – Transit Planning, Milestones: 1st bullet Correct years to "June 2023, 2024"	Agree. Updated.
CAC Member	151	Task 7.4 – SMART North Florida Coalition Is "SMART" an acronym? If so, define it either here or in the acronym list. If it is not, it should not be in all capital letters.	STET. It is not an acronym, but is how the organization presents their name.
CAC Member	153	 Task 7.5 – Clean Fuels Coalition [a] Purpose – Suggest adding the word "and" to clarify that both types of vehicles are included: " idle reduction technologies, hybrid and electric vehicles, fuel blends" [b] Milestones, 1st bullet: correct years to "June 2023, 2024" 	Agree. Updated.
CAC Member	155	Task 7.7 – JTA Premium Transit Keep title with its text.	Agree. Updated.
CAC Member	156	Task 7.7 – The right margin seems too small.	Agree. Updated.
CAC Member	164	Task 7.11 – JTA General Transit, Required Activities Toward the end of the paragraph: "Methods to improve access for bicycle pedestrians and for pedestrian walkways and crossings" Are some words missing? This is unclear.	STET. Sentence is accurate.
CAC Member	176	Task 7.17 – JTA Organizational Improvement Why is "JTA" in bold font?	Agree. Updated.

Commenter	Page	Comment	North Florida TPO Response
CAC Member	18	Status of Transportation Planning (Work Completed), from prior page. Some studies include the city or county, others do not. Recommend being consistent and adding city or county to all except multi-county studies, or obvious locations, like JAXPORT. Some study names could apply to more than one county: SR 200, Eighth Street Corridor, SR 16, for example. This applies to all project lists and Task Sheets. Perhaps just the initial letter at the end of the study name: Parental Home Corridor Study [D] Pages Dairy Extension Feasibility Study [N]	County information added to relevant projects. Regional projects not indicted.
CAC Member	25	Federal Planning Factors and Emphasis Areas, from prior page Footnote 2: Added as part of Fixing America's Surface Transportation (FAST), the recently adopted Federal Bill re- authorizing transportation and the Transportation Trust Fund. Rules implementing this bill will be forthcoming. The FAST Act became law in 2015, hardly "recently adopted" – remove these footnotes.	Agree. Updated.
CAC Member	32	Top of page: Suggest adding text to indicate that the 2021 Federal Emphasis Areas still apply.	Agree. Updated.
CAC Member	32	Equity and Justice40 in Transportation Planning Recommend moving the text from page 32 that includes "advancing environmental justice by stating that 40 percent of Federal investments flow to disadvantaged communities." This would place the explanation of the unusual 'word' "Justice40" closer to its appearance.	Narrative has been modified.

Commenter	Page	Comment	North Florida TPO Response
CAC Member	43	Bullet list, last item – Legislation in 2021 removed "St. Augustine" from the agency's name. https://www.flynf.com/files/00d1fc4d-88e0-4923-aae3- 6cc2b7114dc7.pdf	Agree. Updated.
CAC Member	45	Planning Area Boundary and Board Apportionment Add text discussing that the 2020 Census [has been / will be] reviewed to re-evaluate apportionment of the TPO Board. If staff has already done this, indicate if any changes in Board composition are necessary. If this is yet to be done, indicate when, and include it in the appropriate UPWP task as a deliverable.	Commentary included to address this update.
CAC Member	61	Task 1.3 – Travel/Training Multiple references to travel to Transportation Disadvantaged (TD) Commission and Conferences. I thought that the Northeast Florida Regional Council now hosts the regional TD activity. If this is correct, will NFTPO Board or Staff still be traveling to TD meetings?	Correct. Updated.
CAC Member	98, 99	Task 4.5 – 2050 LRTP Update Task 4.3 states the current (2045) LRTP was adopted in November 2019, making the 2050 Update due in November 2024, which is the second quarter of FY2024/25. The Milestones section of this task (4.5) says the LRTP is to be complete in FY2023/24. However, according to the Task Funding table on Page 99 only shows funding in FY2022/23. Please review and adjust the text and tables to reflect milestones and funding more consistent with adoption in FY2024/25.	Added language to reflect the deliverable in November 2024 as part of the next UPWP. For budgetary purposes the funding is reflected in the first fiscal year. The remainder of the funds will be rolled into the new fiscal year to continue work into the FY23/24.

Commenter	Page	Comment	North Florida TPO Response
CAC Member	104	Task 5.1 – Annual Mobility Report, Required Activities Does the new Infrastructure Act (or anything since FAST in 2015) change performance measures?	STET. There have been no changes that require change during this UPWP. It is expected there will be changes a result of the new infrastructure bill, but these are not known at this time and not anticipated to occur during this UPWP cycle.
CAC Member	118	Task 5.8 – SR 16 (Clay County) Corridor Study, Purpose and Required Activities Suggest including the impact of the proposed (under construction) interchange with SR 23 (First Coast Expressway) on SR 16 travel patterns.	Agree. Updated.
CAC Member	124	Task 5.11 – Clay County Dirt Road Study Will it be necessary to differentiate between "public" and "private" dirt roads?	This will be determined through the detailed scoping of the work task.
CAC Member	126	 Task 5.12 – Myrtle Ave (Jacksonville) Complete Streets Study This study will also need to coordinate with: The railroad companies that own and operate the tracks above the "tunnel" The McCoy Creek floodplain project The Emerald Trail projects 	Agree. Updated.
CAC Member	149	Task 7.3 – Transit Planning for the St. Augustine UA, Previous Work and Required Activities When was the last TDP developed and is the next major update due?	The last major update was performed in in 2021. The next major update will not be due until September 2026.

Commenter	Page	Comment	North Florida TPO Response
CAC Member	158	Task 7.8 – JTA Transit Development Plan Update With the last TDP Major Update completed in 2019, the next Major Update is due in 2024. Will it be completed by June 2024? Even if not, work should begin during this UPWP.	Yes, we will be doing a major update of the TDP in 2024 which is due September 1, 2024. Funding will be added to the second year of the UPWP for the major update.
CAC Member	164	Task 7.11 – JTA General Transit and General Planning, Previous Work, 2nd bullet " and the Clay Express is scheduled to launch January 2022." Did it? Before adoption of the UPWP, update to indicate that the service has started, or enter a new "scheduled to" date.	The service was launched in January. That task sheet was updated.
CAC Member	178	Task 7.18 – JTA Transit Asset Management Plan (TAMP) Update Previous work says the last update was in 2018. With updates due every four years (see Purpose), an update should be due in 2022. Update the Milestone to reflect a quadrennial update will be produced.	Yes, we are currently working on the update for the TAM Plan. The submission date is September 2022. That task sheet was updated.
CAC Member	207	Appendix E: Draft Resolution to Adopt Travel Policy What is the Travel Policy? Is it a required by any of the funding agencies? When will it be available? Please provide some context.	The North Florida TPO is required to adopt a travel policy if deviating from FDOT's travel policy. Adopted Travel Policy now included in the appendix. Since no change has been made it does not need to be readopted. Provided for information.

Appendix E: Resolution to Adopt Travel Policy

UPWP FOR FISCAL YEARS 2022/23 THROUGH 2023/24 - ADOPTED MAY 12, 2022 MOD#1 1/18/23 MOD #2 2/23/23 MOD #3 3/28/23 AMEND #1 5/11/23



RESOLUTION 2017-3 AUTHORIZING THE NORTH FLORIDA TPO TO USE LOCAL FUNDS FOR ALL TRAVEL EXPENDITURES

WHEREAS, metropolitan planning organizations are no longer obligated to use the state travel reimbursement rates for mileage and per diem based on the passage of SB 1766 in the 2006 Florida Legislative Session, amending Florida Statutes 112.061;

NOW, THEREFORE, BE IT RESOLVED as follows that

- 1. The North Florida TPO will approve mileage reimbursements based on the IRS rate, which fluctuates with current gas prices.
- 2. The North Florida TPO approves reimbursements in an amount not to exceed \$10 for breakfast, \$14 for lunch, \$26 for dinner or a combined daily maximum of \$50 at the discretion of the employee. When meals exceed the maximum cost allowed, the difference may be supplemented with local funds.
- 3. The North Florida TPO will not reimburse the cost of alcoholic beverages.
- The North Florida TPO will exclusively use Local funds as a funding source for all 4. travel expenditures incurred.

Adopted by the North Florida Transportation Planning Organization in regular meeting assembled in the City of Jacksonville the 8th day of June 2017.

ATTEST:

The Honorable Doyle Carter

Jeff Sheffield, Executive Director

UPWP FOR FISCAL YEARS 2022/23 THROUGH 2023/24 - ADOPTED MAY 12, 2022 MOD#1 1/18/23 MOD #2 2/23/23 MOD #3 3/28/23

AMEND #1 5/11/23



RESOLUTION 2008-03

AUTHORIZING THE FIRST COAST METROPOLITAN PLANNING ORGANIZATION TO ESTABLISH ITS OWN TRAVEL REIMBURSEMENT POLICY

WHEREAS, metropolitan planning organizations are no longer obligated to use the state travel reimbursement rates for mileage and per diem based on the passage of SB 1766 in the 2006 Florida Legislative Session, amending Florida Statutes 112.061; and

WHEREAS, both the Federal Highway Administration and the Federal Transit Administration will reimburse the First Coast MPO at the Board approved rate;

NOW, THEREFORE, BE IT RESOLVED as follows:

- The First Coast MPO will approve mileage reimbursements based on the IRS 1. rate, which fluctuates with current gas prices.
- 2. The First Coast MPO approves reimbursements in an amount not to exceed \$10 for breakfast, \$14 for lunch, \$26 for dinner or a combined daily maximum of \$50 at the discretion of the employee. When meals exceed the maximum cost allowed, the difference may be supplemented with local funds. However, the Fiscal Administrator will determine this on a case by case basis with Executive Director approval and is subject to the availability of funds.
- 3. The First Coast MPO will not reimburse the cost of alcoholic beverages.

Unanimously adopted by the First Coast MPO in regular meeting assembled in the City of Jacksonville the 14th day of February 2008.

ATTEST

The Honorable Richard Brown, Chairman

Denise Bunnewith. Executive Director

UPWP FOR FISCAL YEARS 2022/23 THROUGH 2023/24 - ADOPTED MAY 12, 2022 MOD#1 1/18/23 MOD #2 2/23/23 MOD #3 3/28/23